Year 1

i edi i										
	# Visits	DOH								
	Complete	Approve								
Months	d	d/Billable								
Oct	0	0								
Nov	12	10								
Dec	8	6								
Jan	8	4								
Feb	18	7								
Mar	11	22								
Apr	12	7								
May	20	11								
Jun	13	19								
Jul	12	7								
Aug	4	20								
Sep	0	5								
Total	118	118								

Vaar	2

		Expected # Visits   DOH											
	Expected	# Visits	DOH										
	# of	Complete	Approve										
Months	Visits	d	d/Billable										
Oct	10	15	6										
Nov	10	13	5										
Dec	10	8	16										
Jan	10	6	9										
Feb	10	10	8										
Mar	10	12	13										
Apr	10	14	11										
May	10	11	13										
Jun	10	9	10										
Jul	10	12	7										
Aug	10	8	16										
Sep	10	0	4										
Total	120	118	118										

Year 3

		i cai o	
	Expected	# Visits	DOH
	# of	Complete	Approve
Months	Visits	d	d/Billable
Oct	10	10	4
Nov	10	8	7
Dec	10	7	12
Jan	10	5	3
Feb	10	14	4
Mar	10	17	22
Apr	10	13	11
May	10	10	12
Jun	10	10	13
Jul	10	15	11
Aug	10	9	16
Sep	10	0	3
Total	120	118	118

## Exhibit 21

# **Annual Non-Compliance Statewide**

Year 1	Year 2	Year 3
64%	42%	21%

## Exhibit 22

# **Annual Non-Compliance by Region**

	Year 1	Year 2	Year 3
NYC	82%	59%	33%
LHVLI	42%	22%	7%
Central	30%	30%	0%
Western	40%	20%	20%
NE	50%	20%	0%

**Total Visits Statewide Distribution of Findings** 

	> 24	> 80	Proper Sep	< 24	Working Condition	Working Limits	Moon- lighting	Q/A	ER Proper Shift	Gov Body Cited
Year 1	45%	28%	18%	14%	8%	5%	4%	1%	0%	0%
Year 2	32%	10%	13%	6%	1%	10%	0%	17%	0%	0%
Year 3	15%	0%	4%	3%	0%	4%	0%	4%	0%	1%

#### Exhibit 24

**Total Visits NYC Distribution of Findings** 

	> 24	> 80	Proper Sep	< 24	Working Condition	Working Limits	Moon- lighting	Q/A	ER Proper Shift	Gov Body Cited
Year 1	54%	34%	27%	16%	13%	4%	2%	2%	0%	0%
Year 2	34%	10%	17%	8%	17%	8%	0%	17%	0%	0%
Year 3	21%	0%	6%	4%	0%	6%	0%	7%	0%	0%

#### Exhibit 25

**Total Visits LHVLI Distribution of Findings** 

_		_			-					
	> 24	> 80	Proper Sep	< 24	Working Condition	Working Limits	Moon- lighting	Q/A	ER Proper Shift	Gov Body Cited
Year 1	39%	24%	9%	12%	0%	9%	0%	0%	0%	0%
Year 2	14%	7%	7%	0%	0%	14%	0%	7%	0%	0%
Year 3	9%	0%	3%	0%	0%	0%	0%	3%	0%	0%

#### Exhibit 26

**Total Visits Central Distribution of Findings** 

	<u> </u>										
	> 24	> 80	Proper Sep	< 24	Working Condition	Working Limits	Moon- lighting	Q/A	ER Proper Shift	Gov Body Cited	
Year 1	27%	27%	0%	0%	0%	0%	18%	0%	0%	0%	
Year 2	8%	8%	0%	0%	0%	15%	0%	0%	0%	0%	
Year 3	0%	0%	0%	0%	0%	0%	0%	0%	0%	0%	

#### Exhibit 27

**Total Visits Western Distribution of Findings** 

	> 24	> 80	Proper Sep	< 24	Working Condition	Working Limits	Moon- lighting	Q/A	ER Proper Shift	Gov Body Cited
Year 1	17%	6%	6%	6%	0%	0%	6%	0%	0%	0%
Year 2	13%	8%	13%	6%	1%	10%	0%	13%	0%	0%
Year 3	6%	0%	6%	0%	0%	12%	0%	0%	0%	6%

## **Total Visits Northeast Distribution of Findings**

	> 24	> 80	Proper Sep	< 24	Working Condition	Working Limits	Moon- lighting	Q/A	ER Proper Shift	Gov Body Cited
Year 1	50%	17%	17%	0%	0%	17%	17%	0%	0%	0%
Year 2	17%	0%	17%	0%	0%	0%	0%	17%	0%	0%
Year 3	0%	0%	0%	0%	0%	0%	0%	0%	0%	0%

## Exhibit 29

# >24 by Region

	Year 1	Year 2	Year 3
NYC	54%	34%	21%
LHVLI	39%	14%	9%
Central	27%	8%	0%
Western	17%	13%	6%
NE	50%	17%	0%

### Exhibit 30

## >24 by Facility Bed Size

	Year 1	Year 2	Year 3
0 - 200	12%	19%	5%
201 - 400	47%	18%	7%
401 - 600	66%	35%	23%
601 +	83%	65%	25%

# Exhibit 31

# >24 by Program Size

	Year 1	Year 2	Year 3
0 - 100	31%	13%	9%
101 - 300	68%	41%	17%
301 - 500	100%	67%	57%
501 +	73%	64%	50%

>24 by Specialty (by residents cited as outliers in each specialty/total outliers)

	Year 1	Year 2	Year 3
Anesthesia	2%	0%	0%
Emergency			
Department	0%	0%	0%
Family Practice	7%	5%	3%
Internal Medicine	35%	41%	46%
OB/GYN	5%	3%	5%
Pediatrics	11%	10%	11%
Surgery	40%	41%	35%

## Exhibit 33

# **Statewide Complaint Visit Compliance**

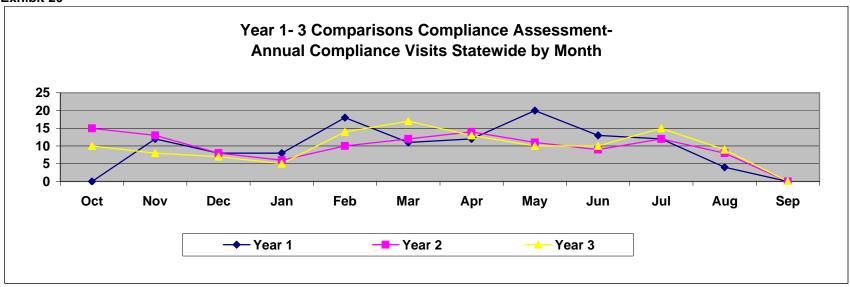
		Number
	Number	of Visits
	of Visits	Cited
Year 1	26	22
Year 2	19	6
Year 3	10	3

## Exhibit 34

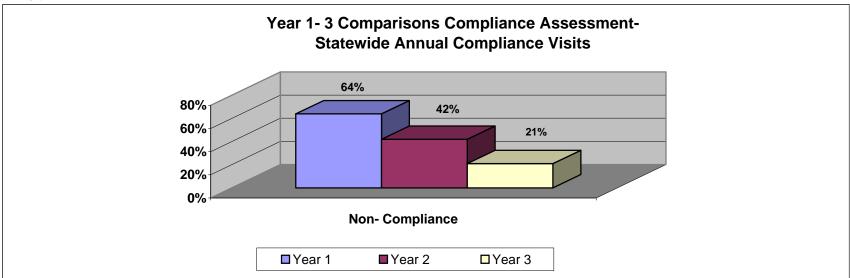
## **Statewide Re-Visit Compliance**

		Number
	Number	of Visits
	of Visits	Cited
Year 1	14	6
Year 2	23	9
Year 3	30	9

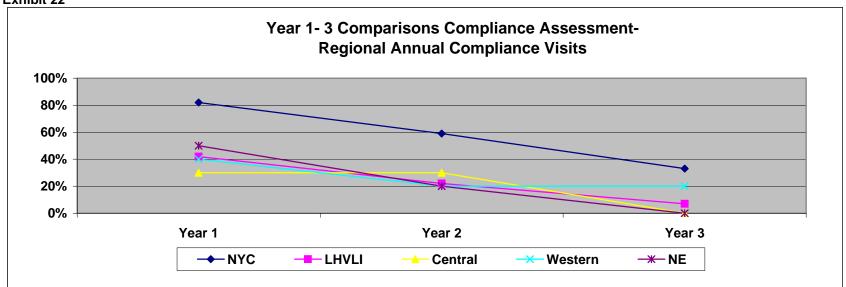
Exhibit 20











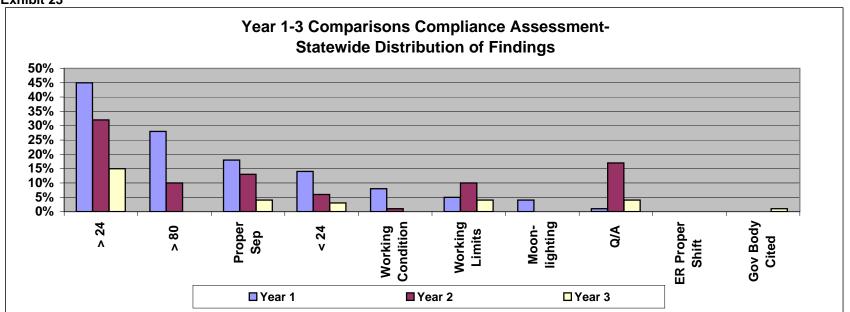


Exhibit 24

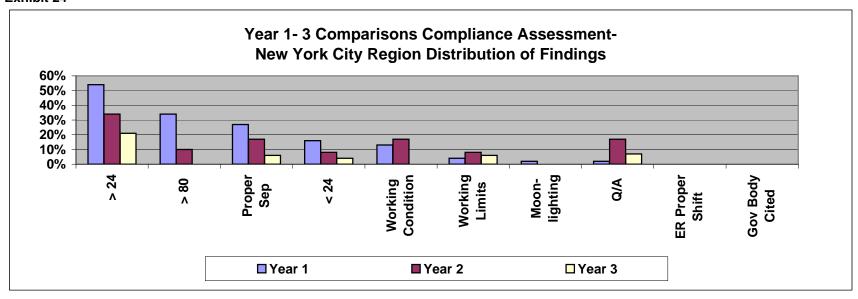


Exhibit 25

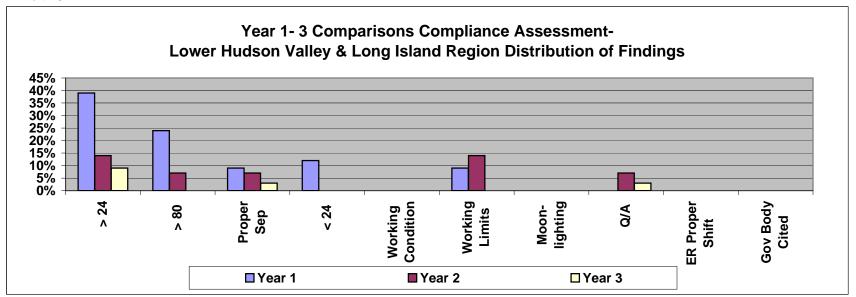
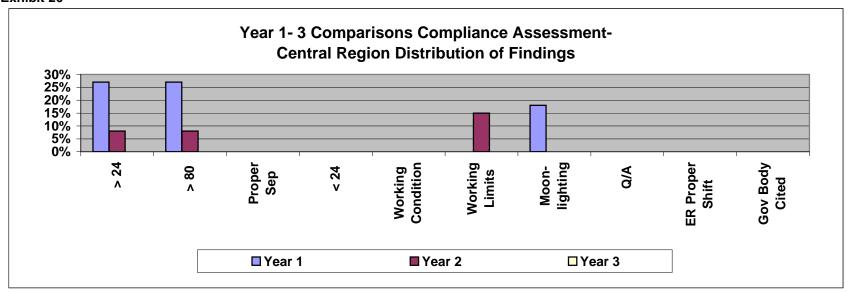


Exhibit 26





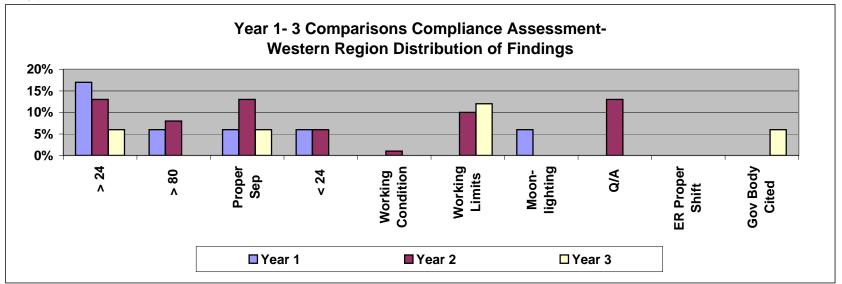
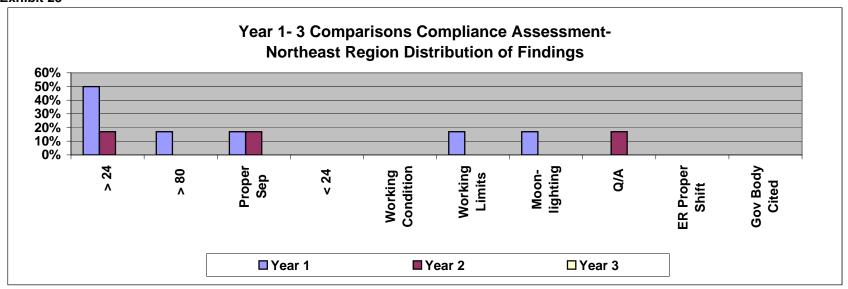
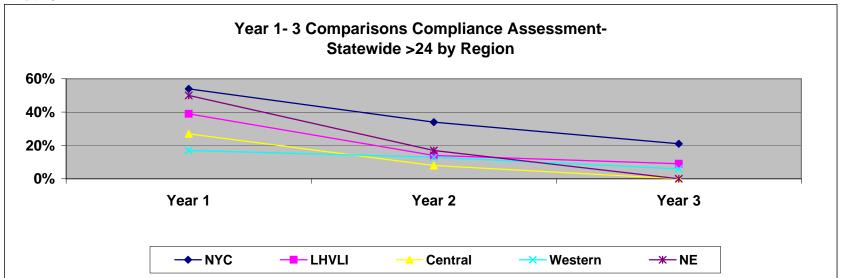


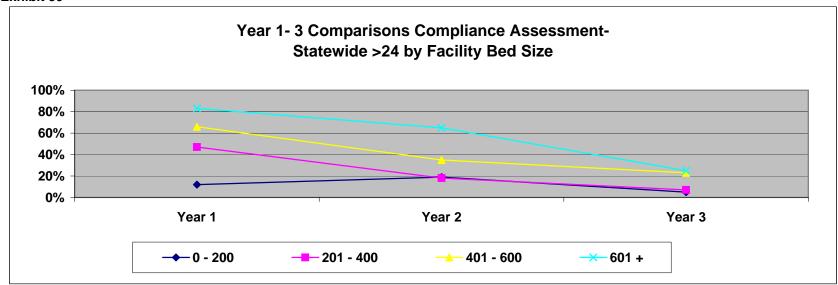
Exhibit 28













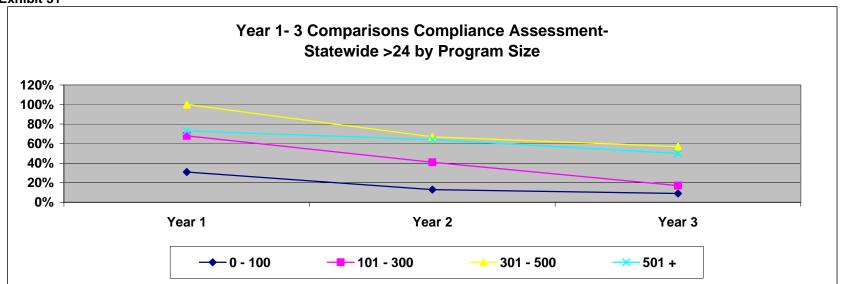


Exhibit 32

