

# SUFFOLK COUNTY WATER AUTHORITY

www.scwa.com

# 2020 DRINKING WATER QUALITY REPORT

For the period January 1, 2019 to December 31, 2019

(Including data for Fair Harbor, Riverside, Brentwood, Stony Brook, Dering Harbor and East Farmingdale Water Districts)

#### Dear Suffolk County Water Authority Customer:

We're pleased to present you with the Suffolk County Water Authority's 2020 Drinking Water Quality Report. This report contains comprehensive, detailed information about the water quality in wells that serve your home or business.

SCWA provides drinking water that meets or surpasses rigorous state and federal regulations - we hold ourselves to a much higher standard than regulators require. This is true even during the COVID-19 pandemic. Health experts have made it clear that the airborne virus has no impact on drinking water.

SCWA's laboratory, one of the most sophisticated in the United States, tested for 400 chemicals in 2019 - 251 more than required by regulators - and analyzed approximately 75,000 samples that produced roughly 181,000 test results to make sure your drinking water is safe. No one tests more than SCWA.

Our commitment to you is to provide the highest quality drinking water that is tested around the clock.

We're also extremely proud of the proactive measures we've taken to protect your drinking water from emerging contaminants such as the perfluorinated compounds PFOS and PFOA and the synthetic compound 1,4-dioxane. Imminently, New York State will be approving the toughest regulations for these chemicals in the country. And for all three, SCWA has for years been testing, developing and installing innovative treatment technology to remove these chemicals from groundwater.

This report is available online in an interactive design that allows you to find water quality information quickly and easily. If you have any questions about this report, please call us at 631-698-9500 and our customer service professionals will assist you.

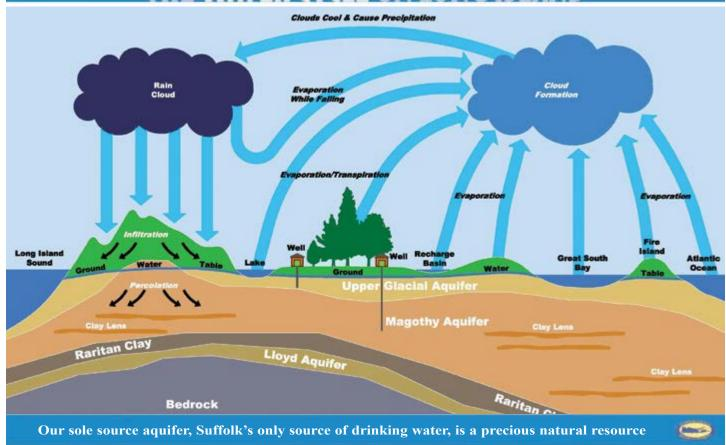
Patrick G. Halpin, Chairman, Suffolk County Water Authority

#### Here's What's Inside:

- Pages 2-3: how our water cycle works and information on the Suffolk County Source Water Assessment Program
- Pages 4-5: information on protecting our groundwater and the value of water and conservation
- Pages 6-7: a message from our Laboratory Director and a list of compounds not detected in our drinking water
- Pages 8-9: lists of SCWA wells placed in service and taken out of service and water treatment information
- Pages 10-27: educational information about the different constituents in drinking water, including various tables with our test results for UCMR4, NYS Drinking Water Council recommends MCLs for emerging contaminants, PFAS Monitoring, pharmaceuticals, bacteria, disinfection byproducts, lead, copper, and radionuclides as well as important information for immuno-compromised individuals and SCWA e-billing information
- Page 28: SCWA receives approval for PFOA/PFOS test that is faster and detects to a lower level
- Page 29: SCWA wins national award for sustainability
- Page 30: water main project to provide major supply boost to Westhampton Area
- Pages 31-32: how to review the water quality data for your area
- Pages 33-40: a water distribution area index to find the water quality results for your home or business
- Pages 41: notices for water districts the SCWA operates
- Page 42 and 43: a comprehensive map of our water distribution areas
- Pages 44-53: water quality data for all distribution areas
- Page 54: SCWA contact information

### **OUR WATER SOURCE**

# THE WATER CYCLE ON LONG ISLAND



In general, the sources of drinking water (both tap water and bottled water) can include rivers, lakes, streams, ponds, reservoirs, springs, and aquifers. As water travels over the surface of the land or through the ground, it dissolves naturally occurring minerals and in some cases, radioactive material, and can pick up substances resulting from the presence of animals or human activities. Contaminants that may be present in source water include: microbial contaminants, inorganic contaminants, pesticides and herbicides, organic chemical contaminants, and radioactive contaminants.

All of the water we supply to you comes from beneath the ground and is referred to as groundwater. The water is stored beneath the ground in a sandy, geological formation known as the Aquifer System. Water in the Aquifer System originates as precipitation (such as rain and snow), which slowly percolates down through the soil and into the aquifers.

The total depth of the Long Island Aquifer System is shallowest on the north shore (approximately 600 feet) and deepest along the south shore (approximately 2,000 feet).

There are four primary formations which are layered, and make up the Long Island Aquifer System. From the shallowest to the deepest, these formations are:

**Upper Glacial Aquifer** — contains the newest water to the groundwater system. The Water Authority has 282 wells drawing from this portion of the aquifer. Virtually all private wells draw from the Glacial Aquifer.

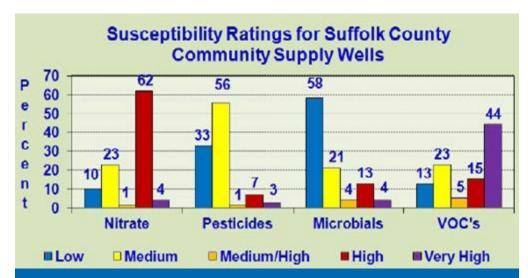
Magothy Aquifer — is the largest of the three formations and holds the most water, much of which is hundreds of years old. There are 346 SCWA wells drawing from this portion of the aquifer.

Raritan Clay — is a clay layer that separates the Magothy and Lloyd Aquifers. Some portions of the Raritan contain permeable, sandy formations that hold enough water to pump from. The SCWA has 3 wells in the Raritan.

**Lloyd Aquifer** — is a largely-untapped layer which contains the oldest water, some of which has been held in the Aquifer System for more than 5,000 years. The SCWA has 3 Lloyd wells.

# SUFFOLK COUNTY SOURCE WATER ASSESSMENT SUMMARY REPORT

The federal Safe Drinking Water Act (SDWA) amendments of 1996 created a Source Water Assessment Program (SWAP) to evaluate existing and potential threats to the quality of public drinking supplies water throughout the U.S. To carry out this program in New York, the Bureau of Water Supply Protection of the New York State Department of Health (NYSDOH) developed the New York State SWAP plan, with input from a variety of interested parties. Source water assessments were performed for all public water supplies in Nassau and Suffolk Counties, in accordance with the final New York State SWAP plan



Summary chart of susceptibility ratings for Suffolk County community supply wells show the majority of wells having high susceptibility for nitrate, medium susceptibility for pesticides, low susceptibility for microbials and very high susceptibility for VOCs.

prepared by the NYSDOH and approved by the U.S. Environmental Protection Agency (EPA) in November 1999. The chart above and summary below apply to **all** Suffolk County community supply wells.

It is important to remember that the source water assessments only indicate the **potential** for contamination of a supply well, based upon the likelihood of the presence of contaminants above ground in the source water recharge area and upon the **possibility** that any contaminants present can migrate down through the aquifer to the depth at which water enters the well screen. In most cases, the susceptibility, or potential, for contamination **has not** resulted in actual source water contamination. If contamination of a well source is identified, the Suffolk County Water Authority can either provide treatment or withdraw the well from service, so that all applicable drinking water standards are met.

#### Nitrate

Almost 70 percent of Suffolk County community supply wells were rated as high, or very high, for susceptibility to nitrate, with the lower population density accounting for reduced contaminant prevalence ratings in the central and eastern parts of the county.

#### **Pesticides**

The susceptibility of approximately 10 percent of community supply wells were rated medium-high, high, or very high for pesticides, largely where significant tracts of agricultural land exist in eastern Suffolk County.

#### **Microbials**

Almost 60 percent of community supply wells in Suffolk County have a low susceptibility to contamination by microbials. Over 20 percent of the community supply wells were rated medium-high, high, or very high for microbials. This is a result of the presence of microbial sources in unsewered areas and the relatively short travel times from the water table to shallow well screens, particularly in the central and eastern parts of the county.

#### **Volatile Organic Chemicals (VOCs)**

Almost 65 percent of the community supply wells in Suffolk County have susceptibility ratings of medium high, high or very high for VOCs, while over 35 percent of the wells are rated medium or low. If you would like detailed information regarding the source water assessment results for the source water that is supplied to your distribution area, please contact our laboratory at (631) 218-1112.

### **SOURCE WATER PROTECTION**



To ensure that Suffolk residents will continue to have a pure and safe source of drinking water, our groundwater, the SCWA is at the forefront of aquifer protection measures. Maintaining, safeguarding, and improving the quality of our groundwater are critical for our public health, our economy and our environment. Source water protection also helps avoid costs associated with treating, monitoring and remediating contamination. Pollution prevention is always preferable to remediation.

#### **Open Space Preservation**

SCWA took a very active leadership role in working towards the enactment of the legislation that protected the Central Pine Barrens. This legislation has resulted in the preservation of more than 100,000 acres of land in central Suffolk, which overlies one portion of Long Island's federally designated sole source aquifer. We continue to provide resources to protect this unique resource.

#### **Hydrological Research**

We have partnered with the Long Island Groundwater Research Institute (LIGRI) at SUNY Stony Brook to study groundwater hydrology and chemistry, and the impacts that certain practices have on our groundwater quality and quantity. The focus of this scientific research is Long Island's aquifer system, and the goal is to utilize the results in practical applications to resolve groundwater related problems.

We also support local research and data collection by the United States Geological Survey (USGS) to assess the water quality and quantity of Suffolk's groundwater reservoir. The USGS performs on-going environmental and hydrologic surveillance and investigations including a long-term groundwater monitoring program, data collection on emerging contaminants and nitrate trends, geophysical surveys, and aquifer characterization. The USGS also maintains a database of this information, allowing for trend analyses.

#### **Public Education and Outreach**

Public education is an essential ingredient in maintaining the quality of our water resources. We provide an educational outreach program for students in the 4th through 8th grades that covers the water cycle and protection of our drinking water. We also have useful information on our website (scwa.com), in our Annual Report, and in billing inserts.

Occasionally SCWA will distribute information to the public through newspaper ads, TV and radio announcements, and posters or plaques on our vehicles.

Additionally, group tours of our state-of-the-art water quality testing laboratory or one of our pump stations can be arranged, or we'll gladly make a special presentation to your civic organization.



The SCWA would like you to take an active part in preserving our local water supply by becoming a Groundwater Guardian.

The Groundwater Guardian program, an international effort by the Groundwater Foundation to educate the public about the nature and value of groundwater, is run locally

by a group of dedicated individuals representing government, the business community, education, agriculture, and Suffolk citizens. The SCWA recently rejuvenated the program in Suffolk with the help of these local leaders, and is looking for volunteers to help raise awareness about the importance of preserving our groundwater. Potential public education campaigns may include poster and video contests in schools and the creation of a Suffolk County Groundwater Guardians website, among other efforts.

#### What You Can Do to Protect our Groundwater

- Don't pour any hazardous or toxic household materials down the drain or toilet old paint, cleaners, degreasers, oils, etc.
- Properly dispose of all expired or unused medications by dropping them off at your local Suffolk County police department precinct's drop box, available 24 hours a day, 7 days a week.
- If you use any chemicals on your lawn and gardens (pesticides, herbicides, and fertilizers) do so sparingly. In this case, more is not better.
- Don't overwater your lawn during the summer. Instead, irrigate less frequently and for longer durations to promote deep root growth and reduce runoff of any chemicals into the groundwater.
- Support open space preservation initiatives in your community.

For further information, visit our website at www.scwa.com.

### **SOURCE WATER PROTECTION**

#### The Value of Water

How often do you think about the value of your tap water? And yet it provides many things that no other water can.

- It delivers public health.
- It delivers fire protection.
- It delivers economic development.
- It delivers quality of life.

Water services are delivered to you 24/7/365. A day without water can mean:

- *No drinking, flushing or brushing.*
- No showers, laundry, or dish washing.
- No putting out fires or watering lawns and gardens.
- Increased risk of waterborne diseases.

Drinking water services are not free. Tap water costs less than a penny per gallon – a true bargain considering the energy and expertise it takes to treat and deliver clean and reliable water to homes and businesses day in and day out. But like many basic services, the cost of treating and delivering water is going up for several reasons:

**Rising treatment costs** – increasingly stringent drinking water regulations add to the cost of providing water. **Aging water infrastructure** – repairing and upgrading aging pipelines, pumps and other facilities accounts for a significant portion of your water bill.

**Increasing energy costs** – it takes a lot of electricity to pump, treat and deliver water. Rising costs for energy directly affect the cost of delivering water to you.

Cost of developing new supplies – water bills reflect the cost of developing new wells and well fields to meet peak demand periods.

Our customers get more than just a product for their money. We provide reliable service that includes ongoing maintenance, sophisticated water quality testing and treatment, and highly trained personnel. Simply put, it is one of the best deals around. To learn more, please visit our website at <a href="https://www.scwa.com/environment">www.scwa.com/environment</a>.

### **Conserving Water**

In many parts of the U.S. water conservation is about reducing consumption to maximize a limited resource. Here in Suffolk County it isn't a matter of limited quantity, but rather a matter of using our precious natural resource efficiently. Although we have a sufficient water supply to meet present and future demands if managed properly, there are many reasons why conserving is important. Conserving water reduces the amount of electricity we use to run our wells. It reduces the need to construct new wells, water mains and tanks to meet increased demand. It ensures that there will be sufficient water pressure during peak demand periods to fight fires. Conserving water saves money and ensures that there will be an adequate supply for future generations.



### **Indoor Water Efficiency**

Install Water-Conserving Appliances and Fixtures - They are cost effective and can greatly reduce water use. The average home, retrofitted with water-efficient fixtures, can save 30,000 gallons per year. Installing an aerator on your faucet is one of the most cost effective means to use water more wisely in your home. You can increase the faucet's efficiency by 30% without decreasing its performance. Check for EPA's WaterSense® label when purchasing new appliances and fixtures.

**Fix Leaks** - Check for leaky faucets and toilets. An American home can waste, on average, more than 10,000 gallons of water every year due to running toilets, dripping faucets, and other household leaks.

**Don't Let Water Run -** Turning off the tap while brushing teeth, shaving, and soaping hands can save gallons a day.

Fill it Up - When running the clothes washer or dishwasher, always wash full loads.

### **Outdoor Water Efficiency**

Irrigate Properly - Install a weather-based "Smart" irrigation controller which will ensure your irrigation system only operates when it needs to. Set timers properly and install rain shut-off devices and moisture sensors, if one isn't built in, to reduce excess watering. Regularly inspect the sprinkler heads to make sure they are not malfunctioning. Adjust sprinklers so they are not spraying water on paved surfaces such as the sidewalk, driveway, or road. These steps will also save you energy.


Choose Low-Maintenance Lawns - Consider using native ground cover that requires little water in place of lawn areas.

Mulch - Use mulch to prevent water loss through evaporation. It helps keep your soil moist.

**Sweep vs. Hose -** Sweep outdoor surfaces with a broom instead of using a hose.

Go to the Car Wash - Wash your vehicle at a car wash that recycles its water rather than doing it yourself.

### HOW SCWA ENSURES THE QUALITY OF YOUR WATER



From the Director of Water Quality & Laboratory Services, Kevin P. Durk

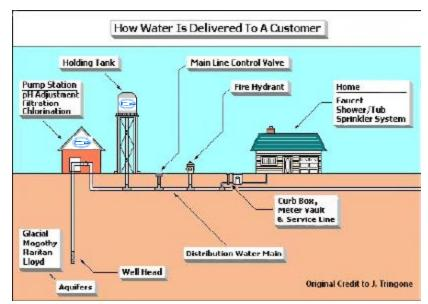
The most important information contained in this report is that the SCWA's drinking water quality continues to meet all state and federal regulations. We are committed to providing the highest quality drinking water to our customers. The SCWA laboratory is both state and federally certified, and is recognized as one of the most sophisticated water testing laboratories in the nation. Our approach to water quality testing is aggressive and comprehensive. We test our water at the wellhead, at various stages of treatment and within the distribution system for bacteria and a wide range of inorganic and organic chemicals. In fact, we test our drinking water for far more chemicals than required and at a frequency far in excess of local, state and federal regulations. In 2019, our state-of-the-art laboratory tested for 400 chemical constituents, 251 more than required by regulators, and analyzed approximately 75,000 samples that produced roughly 181,000 test results. Because of these stringent safeguards, we can reassure all our customers that the water we deliver to them meets all drinking water standards and guidelines.

#### We Would Like You To Know

Drinking water, including bottled water\*, may reasonably be expected to contain at least small amounts of some contaminants. The presence of contaminants does not necessarily indicate that the water poses a health risk. Water quality standards are established based upon the known health risks of the contaminants involved. In order to ensure the tap water we provide to you is safe to drink, the State and the EPA prescribe regulations that limit the amount of certain contaminants in drinking water provided in public water systems. These limits are called Maximum Contaminant Levels (MCLs). More information about contaminants and potential health effects can be obtained by calling the EPA's Safe Drinking Water Hotline (800-426-4791).

\*As a point of information, the State Health Department's and the Federal Food and Drug Administration's regulations establish limits for contaminants in bottled water that must provide the same protection for public health.

This graphic illustrates how your drinking water is delivered to you. SCWA pump stations are located throughout Suffolk County. There may be only one or several wells located at each pump station. At these sites, the groundwater is pumped out of the aguifer. This water prior to treatment is usually referred to as "raw" water. In some cases, the raw water is filtered to remove contaminants. Before leaving the pump station, all raw water is treated to increase the pH and chlorinated to maintain disinfection throughout the distribution system. The distribution system connects the wells to your home or business. It consists of the water mains, fire hydrants, and storage tanks. Additional information about our water treatment can be found on page 9, and a description of our distribution system can be found on page 42.



### DRINKING WATER QUALITY REPORT SUPPLEMENT

Additional information regarding your water supply is available in our Drinking Water Quality Report Supplement. This Supplement contains water quality data for our wells from samples that were collected before treatment and prior to being pumped to our customers. This Supplement is available to you by accessing our website at <a href="https://www.scwa.com">www.scwa.com</a> and looking for "Water Quality Reports" under "Public Information".

The Supplemental Report contains raw water quality information from each of our well fields. The range of data presented shows the lowest value for a detected analyte, the highest value, the average value, and the total number of tests at each well field. These values represent an average of the individual wells at each well field.

#### ABLE OF UNDETECTED COMPOUNDS

ested our drinking water for these compounds and they were not detected.

In 2010 we tested
In 2019 we tested
1,1,1,2-Tetrachloroethane
1,1,2,2-Tetrachloroethane
1,1,2-Trichloroethane 1,1-Dichloropropene
1,2,3-Trichlorobenzene
1,2,4-Trimethylbenzene
1,2-Dibromo-3-Chloropropane,Low Level
1,2-Dibromoethane (EDB),Low Level
1,2-Dichlorobenzene
1,3,5-Trimethylbenzene
1,3-Dichloropropane 1,7-Dimethylxanthine
1-Butanol
1-Naphthol
2,2-Dichloropropane
2,4,5-T
*2,4,6-Trichloroanisole
2,4,6-Trichlorophenol
2,4-D
2,4-DB
2,4-Dichlorophenol 2,4-Dinitrotoluene
2,6-Dinitrotoluene
2-Chlorotoluene
2-Isobutyl-3-methoxypyrazine (IBMP)
2-Isopropyl-3-methoxypyrazine(IPMP)
2-Methoxyethanol
*2-Methylisoborneol
2-Propen-1-ol
3,5-Dichlorobenzoic Acid 3-Hydroxycarbofuran
4 4' - DDD
4,4' - DDD 4,4' - DDE
4,4' – DDT
4-Chlorotoluene
4-Isopropyltoluene
4-Nitrophenol
Acenaphthene *Acetaldehyde
Acetandenyde Acetaminophen
Acetic Acid
Acetochlor
Acifluorfen
*Actinium-227
Alachlor
Aldiageh
Aldicarb Aldrin
Algrin Alprazolam
*Americium-241
*Americium-243
A moharhital

\*Cesium-137 (IBMP) (IPMP) Cyanazine Cyanide-Free \*Čyclohexanone Dacthal (DCPA) Amobarbital Anthracene Antimony \*Antimony-124 \*Antimony-125 Asbestos Atenolol Atrazine Azobenzene \*Barium-133 Bentazon Benz[a]anthracene \*Benzaldehyde Benzene Benzo[a]pyrene Benzophenone Benzotriazole Beryllium \*Beryllium-7

BHC (Alpha) BHC (Beta) BHC (Delta) Bisphenol A Bromacil Bromobenzene Bromochloromethane Bromodichloroacetic Acid Bromomethane Butabarbital Butachlor \*Butanal Butylated Hydroxyanisole(BHA) Butylated Hydroxytoluene(BHT) Butylbenzylphthalate \*Cadmium-109 Caffeine Carbaryl Carbazole Carbofuran Carbon Tetrachloride \*Cerium-139 \*Cesium-134

Chloramben Chlorodibromoacetic Acid Chloroethane Chloromethane Chlorpyrifos Chlorothalanil Chrysene Cis-1,3-Dichloropropene Cis-Permethrin \*Cobalt-57 \*Cobalt-58 \*Cobalt-60 Codeine Cotinine \*Crotonaldehyde

Dalapon \*Decanal Di(2-Ethylhexyl) Adipate Di(2-Ethylhexyl) Phthalate Diazepam Diazinon Dibromomethane Dicamba

Dichlobenil Dichlorprop Dieldrin Diethylphthalate Diethyltoluamide (DEET) Di-Isopropyl Ether Diltiazem

Dimethipin Dimethylphthalate Di-n-Butyl Phthalate Dinoseb

Diphenhydramine Endosulfan I Endosulfan II Endosulfan Sulfate Endrin

Endrin Aldehyde \*Ethane Ethofumesate

Ethoprop Ethoprophos \*Ethylene Ethyl-Tert-Butyl Ether \*Europium-152 \*Europium-154 \*Europium-155 Fluorene Fluoxetine \*Formaldehvde Furosemide

GenX (2,3,3,3-tetrafluoro-2-(1, 1,2,2,3,3,3-heptafluoropropoxy)

propanoic acid) \*Geosmin Germanium-72 \*Glyoxal Heptachlor Heptachlor Epoxide

\*Heptanal

Heterotrophic Plate Count (HPC) Hexachlorobenzene Hexachlorobutadiene

alpha-Hexachlorocyclohexane Hexachlorocyclopentadiene

\*Hexanal Hydrocodone \*Íron-59 Isophorone Isopropylbenzene \*Lead-210

Lindane (Gamma-BHC)

Lisinopril Lorazepam Malathion \*Manganese-54 Mercury \*Mercury-203 Methane Methiocarb Methomyl Methoxychlor \*Methyl Glyoxal

Methylene Blue Active Substance (MBAS) Methylene Chloride

Metolachlor Metribuzin Molinate

Monochloroacetic Acid

Naphthalene Napropamide Naproxen \*N-Butylbenzene \*Niobium-94

\*N-Nitrosodiethylamine \*N-Nitrosodimethylamine \*N-Nitrosodi-n-butylamine \*N-Nitrosodi-n-propylamine \*N-Nitrosodiphenylamine \*N-Nitrosomethylethylamine \*N-Nitrosopiperidine

\*N-Nitrosopyrrolidine \*Nonanal N-Propylbenzene

Odor \*Oxalic Acid Oxamyl Oxybenzone Oxyfluorfen Pentachlorophenol

\*Pentanal Pentobarbital

PFBA (Perfluorobutanoic Acid) PFDA (Perfluorodecfanoic Acid) PFHpA (Perfluoroheptanoic Acid) PFHpS (Perfluoro-1-heptanosulfonate) PFPeS (Perfluoro-1-pentanesulfonate)

Phenanthrene **Picloram** 

Polychlorinated Biphenyls (PCBs)

\*Potassium-40 Profenofos Prometon Propachlor \*Propanal Propoxur Quinoline Ronstar \*Ruthenium-103

S-Ethyl dipropylthiocarbamate (EPTC)

\*Scandium-46 Sec-Butylbenzene Secobarbital Selenium Silver

Silvex (2,4,5-TP) Simazine \*Sodium-22 Styrene Tebuconazole Tebuthiuron

Tert-Amyl Methyl Ether Tert-Butyl Alcohol Tert-Butylbenzene

Thallium \*Tin-113 o-Toluidine Toxaphene

Terbacil

Trans-1,2-Dichloroethene Trans-1,3-Dichloropropene

Trans-Permethrin Tribromoacetic Acid

Tribufos Triclocarban Triclosan Trifluralin Trimethoprim \*Tritium Uranium \*Uranium-235 Venlafaxine Vinclozolin Vinvl Chloride Warfarin \*Yttrium-88 \*Zinc-65 \*Zirconium-95

\*Selected monitoring at specific wellfields in distribution areas 12, 15, 20, 23 and 39.

### SCWA STATISTICS and WELL INFORMATION

### **How Much Water Did We Supply in 2019?**

In 2019, we pumped 73.2 billion gallons of water. Of that total, 89% was used to meet the demands of our customers and 2% was used for flushing water mains, fire fighting, street cleaning and other purposes. The remaining 9% represents water loss and is attributed to main breaks, leaks and unauthorized usage.



#### SCWA Statistics for Calendar Year Ended December 31, 2019

Customers
Population Served 1.2 million
Miles of Main
Fire Hydrants
Water Pumped
(billion gallons)
Total Wells in System 634
Active Wells in System 593
Pump Stations
Storage Facilities 67
Water Storage Capacity
(million gallons)
Average Annual Water Rates
(159,395 gallons/customer) \$426

### Wells Placed in Service in 2019

In 2019, we added 9 new wells to our water system and replaced 4 wells. In addition, this table lists the 9 wells placed in service with treatment to remove the contaminant(s) noted.

Well Name(s)	Location	Contaminant(s)	Treatment Type
West Prospect St #1	Southampton	PFOA/PFOS	GAC Filtration
South Spur Dr #3	East Northport	Tetrachloroethene	GAC Filtration
Wheeler Rd #5	Hauppauge	PFOA/PFOS	GAC Filtration
Foxcroft Lane #1A	East Patchogue	PFOA/PFOS	Resin
Bridgehampton Rd #2A	Jericho	PFOA/PFOS	GAC Filtration
North Magee St #2	Tuckahoe	Chlorodifluoromethane	GAC Filtration
Chestnut St #3	Port Jefferson	Tetrachloroethene	GAC Filtration
Capitol Ct #1A	Hauppauge	Trichloroethene	GAC Filtration
Spring Close Highway #4	Pantigo	Alachlor	GAC Filtration

### Wells Taken Out of Service in 2019

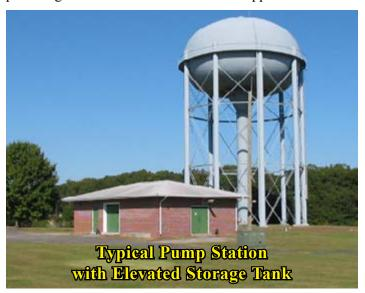
In 2019, we retired 6 wells. In addition, the 7 wells listed in this table were removed from service because they had elevated levels of the contaminant(s) noted.

Well Name(s)	Location	Contaminant(s)
North Magee St #1	Tuckahoe	Chlorodifluoromethane
Carlson Ave #5	Kings Park	1,4-Dioxane
Barton Ave #2A	Patchogue	1,4-Dioxane
Gazza Blvd #2	East Farmingdale	1,4-Dioxane
Great Neck Rd #1	North Amityville	1,4-Dioxane
Lawrence Ave #3	Kings Park	1,4-Dioxane
Sy Ct #3	Lake Grove	PFOA

### WATER TREATMENT INFORMATION

As most of our groundwater already meets all state and federal water quality standards, it generally does not receive extensive treatment. Before the water leaves the pump station, minute traces of chlorine are routinely added according to the specifications of the state health department to prevent bacterial growth that could occur in our water mains and tanks. Our bacteriological test results can be found on pages 19 and 20. Information regarding the disinfection byproducts formed from the addition of chlorine can be found on pages 21 through 24.

We also adjust the pH level of the water we deliver to you because the water, which we pump from the ground, is naturally acidic (pH can range from 4.5 to 6.8). To prevent corrosion of home plumbing, our water is chemically "buffered" by adding a hydrated lime product to increase the pH level. Soda ash is sometimes used instead of hydrated lime in certain portions of our system. This greatly reduces or eliminates the leaching of lead and copper from customers' interior plumbing. Our test results for lead and copper can be found on page 24.





In areas where the groundwater naturally contains iron or manganese levels higher than the standard, sequestering agents such as polyphosphates may be added to control the iron and keep it in solution. We also use specialized iron and manganese removal filters, and employ strategies such as systematic flushing of water mains to reduce these naturally occurring metals. If any well exceeds the standard and does not have treatment, it is removed from service.

Approximately 27% of our wells receive treatment using granular activated carbon filtration to remove pesticides/ herbicides, per- and polyfluoroalkyl substances such as PFOS/PFOA, and volatile organic compounds. Packed Tower Aeration (PTA) units also called air strippers, ion exchange, perchlorate resin filters and Advanced Oxidation Process (AOP) are also used as needed. In some cases wells are blended together at the pump station to lower the amount of contaminants, such as nitrate and 1,4-Dioxane, in the water we serve.







### **Unregulated Contaminant Monitoring Rule 4 (UCMR4)**

Every five years the EPA issues a regulation called the Unregulated Contaminant Monitoring Rule (UCMR), which lists 20 to 30 unregulated contaminants that must be monitored for by large public water systems. Used as a tool to find unregulated contaminants of concern in drinking water, the EPA can then determine whether to set drinking water standards or to require water providers to use certain treatment systems to reduce or eliminate these contaminants.

The UCMR4 monitoring, which started in January 2018 and will continue through 2020, contains sampling and testing requirements for 26 chemicals:

- EPA Method 200.8 Rev. 5.4, Determination of Trace Elements in Waters and Wastes by Inductively Coupled Plasma-Mass Spectrometry: Germanium and Manganese
- EPA Method 525.3, Determination of Semi-volatile Organic Chemicals in Drinking Water by Solid Phase Extraction and Capillary Column Gas Chromatography-Mass Spectrometry (GC-MS): alpha-Hexachlorocyclohexane, Chlorpyrifos, Dimethipin, Ethoprop, Oxyfluorfen, Profenofos, Tebuconazole, Total permethrin (cis & trans), and Tribufos
- EPA Method 530, Determination of Select Semi-volatile Organic Chemicals in Drinking Water by Solid Phase Extraction and Gas Chromatography Mass Spectrometry (GC-MS): Butylated hydroxyanisole, o-Toluidine, and Ouinoline
- EPA Method 541, Determination of 1-Butanol, 2-Methoxyethanol, and 2-Propen-1-ol in Drinking Water by Solid Phase Extraction and Gas Chromatography-Mass Spectrometry
- EPA Method 552.3, Determination of Haloacetic Acids in Drinking Water by Liquid-Liquid Microextraction, Derivatization, and Gas Chromatography with Electron Capture Detection: Bromochloroacetic Acid, Bromodichloroacetic Acid, Chlorodibromoacetic Acid, Tribromoacetic Acid, Monobromoacetic Acid, Dibromoacetic Acid, Dichloroacetic Acid, Monochloroacetic Acid, and Trichloroacetic Acid

The UCMR4 test results for each chemical detected, or found above the reporting level, are listed in the chart found on page 11 for each distribution area tested in 2019.



# **UCMR4 Test Results for 2019**

Naturally Occurring   Naturally Occurring	<b>Detected Compound</b>	Inorganics - Manganese									
MCLG         N/A           Unit of Measure           Range of Readings           Distribution Area         Low Value High Value Annual Average No. of Tests           1         ND         9.25         5.00         55           4         NA         NA         NA         0           5         0.66         1.00         0.79         4           6         0.55         5.99         1.43         10           7         0.99         1.35         1.17         2           8         1.12         1.23         1.18         2           9         0.52         5.38         2.03         8           10         0.48         2.71         1.42         6           11         0.66         7.80         2.06         17           12         0.46         11.95         9.99         55           14         NA         NA         NA         0           15         ND         53.20         6.76         27           20         1.18         8.18         4.10         7           23         ND         5.98         8.30         15	Likely Source		Naturally (	Occurring							
Distribution Area   Low Value   High Value   Annual Average   No. of Tests	MCL		30	00							
Distribution Area	MCLG		N/	'A							
Distribution Area   Low Value   High Value   Average   No. of Tests	Unit of Measure		ug	/L							
Distribution Area         Low Value         High Value         Average         No. of Tests           1         ND         9.25         5.00         55           4         NA         NA         NA         0           5         0.66         1.00         0.79         4           6         0.55         5.99         1.43         10           7         0.99         1.35         1.17         2           8         1.12         1.23         1.18         2           9         0.52         5.38         2.03         8           10         0.48         2.71         1.42         6           11         0.66         7.80         2.06         17           12         0.46         11.95         9.99         55           14         NA         NA         NA         0           15         ND         53.20         6.76         27           20         1.18         8.18         4.10         7           23         ND         5.98         8.30         15           26         66.60         127.00         96.80         2           30											
1         ND         9.25         5.00         55           4         NA         NA         NA         0           5         0.66         1.00         0.79         4           6         0.55         5.99         1.43         10           7         0.99         1.35         1.17         2           8         1.12         1.23         1.18         2           9         0.52         5.38         2.03         8           10         0.48         2.71         1.42         6           11         0.66         7.80         2.06         17           12         0.46         11.95         9.99         55           14         NA         NA         NA         0           15         ND         53.20         6.76         27           20         1.18         8.18         4.10         7           23         ND         5.98         8.30         15           26         66.60         127.00         96.80         2           30         ND         6.59         4.36         24           32         NA         NA				Annual							
4       NA       NA       NA       0         5       0.66       1.00       0.79       4         6       0.555       5.99       1.43       10         7       0.99       1.35       1.17       2         8       1.12       1.23       1.18       2         9       0.52       5.38       2.03       8         10       0.48       2.71       1.42       6         11       0.66       7.80       2.06       17         12       0.46       11.95       9.99       55         14       NA       NA       NA       0         15       ND       53.20       6.76       27         20       1.18       8.18       4.10       7         23       ND       5.98       8.30       15         26       66.60       127.00       96.80       2         30       ND       6.59       4.36       24         32       NA       NA       NA       NA         34       2.63       2.63       2.63       1         35       NA       NA       NA       NA	Distribution Area	Low Value	High Value	Average	No. of Tests						
5       0.66       1.00       0.79       4         6       0.55       5.99       1.43       10         7       0.99       1.35       1.17       2         8       1.12       1.23       1.18       2         9       0.52       5.38       2.03       8         10       0.48       2.71       1.42       6         11       0.66       7.80       2.06       17         12       0.46       11.95       9.99       55         14       NA       NA       NA       0         15       ND       53.20       6.76       27         20       1.18       8.18       4.10       7         23       ND       5.98       8.30       15         26       66.60       127.00       96.80       2         30       ND       6.59       4.36       24         32       NA       NA       NA       NA       0         34       2.63       2.63       2.63       1.36       1         35       NA       NA       NA       NA       0         39       5.22	1	ND	9.25	5.00	55						
6       0.55       5.99       1.43       10         7       0.99       1.35       1.17       2         8       1.12       1.23       1.18       2         9       0.52       5.38       2.03       8         10       0.48       2.71       1.42       6         11       0.66       7.80       2.06       17         12       0.46       11.95       9.99       55         14       NA       NA       NA       0         15       ND       53.20       6.76       27         20       1.18       8.18       4.10       7         23       ND       5.98       8.30       15         26       66.60       127.00       96.80       2         30       ND       6.59       4.36       24         32       NA       NA       NA       NA       0         34       2.63       2.63       2.63       1         35       NA       NA       NA       NA       0         39       5.22       8.58       6.90       2         44       NA       NA       NA<	4	NA	NA	NA	0						
7       0.99       1.35       1.17       2         8       1.12       1.23       1.18       2         9       0.52       5.38       2.03       8         10       0.48       2.71       1.42       6         11       0.66       7.80       2.06       17         12       0.46       11.95       9.99       55         14       NA       NA       NA       0         15       ND       53.20       6.76       27         20       1.18       8.18       4.10       7         23       ND       5.98       8.30       15         26       66.60       127.00       96.80       2         30       ND       6.59       4.36       24         32       NA       NA       NA       NA       0         34       2.63       2.63       2.63       1         35       NA       NA       NA       NA       0         39       5.22       8.58       6.90       2         44       NA       NA       NA       NA         53       NA       NA       NA	5	0.66	1.00	0.79	4						
8       1.12       1.23       1.18       2         9       0.52       5.38       2.03       8         10       0.48       2.71       1.42       6         11       0.66       7.80       2.06       17         12       0.46       11.95       9.99       55         14       NA       NA       NA       0         15       ND       53.20       6.76       27         20       1.18       8.18       4.10       7         23       ND       5.98       8.30       15         26       66.60       127.00       96.80       2         30       ND       6.59       4.36       24         32       NA       NA       NA       NA       0         34       2.63       2.63       2.63       1         35       NA       NA       NA       NA       0         39       5.22       8.58       6.90       2         44       NA       NA       NA       NA       0         53       NA       NA       NA       NA       0         54       NA		0.55	5.99	1.43	10						
9 0.52 5.38 2.03 8 10 0.48 2.71 1.42 6 11 0.66 7.80 2.06 17 12 0.46 11.95 9.99 55 14 NA NA NA NA 0 15 ND 53.20 6.76 27 20 1.18 8.18 4.10 7 23 ND 5.98 8.30 15 26 66.60 127.00 96.80 2 30 ND 6.59 4.36 24 32 NA NA NA NA 0 34 2.63 2.63 2.63 1 35 NA NA NA NA 0 39 5.22 8.58 6.90 2 44 NA NA NA NA 0 53 NA NA NA NA 0 54 NA NA NA NA 0 55 NA NA NA NA 0 56 NA NA NA NA 0 57 NA NA NA NA 0 68 NA NA NA NA 0 69 NA NA NA NA 0 60 NA NA NA NA 0 60 NA NA NA NA 0 61 NA NA NA NA 0 62 NA NA NA NA NA 0 63 NA NA NA NA 0	7	0.99	1.35	1.17	2						
10       0.48       2.71       1.42       6         11       0.66       7.80       2.06       17         12       0.46       11.95       9.99       55         14       NA       NA       NA       0         15       ND       53.20       6.76       27         20       1.18       8.18       4.10       7         23       ND       5.98       8.30       15         26       66.60       127.00       96.80       2         30       ND       6.59       4.36       24         32       NA       NA       NA       NA       0         34       2.63       2.63       2.63       1         35       NA       NA       NA       NA       0         39       5.22       8.58       6.90       2         44       NA       NA       NA       NA       0         53       NA       NA       NA       NA       0         54       NA       NA       NA       NA       0         57       NA       NA       NA       NA       0         64 <th>8</th> <th>1.12</th> <th>1.23</th> <th>1.18</th> <th>2</th>	8	1.12	1.23	1.18	2						
11       0.66       7.80       2.06       17         12       0.46       11.95       9.99       55         14       NA       NA       NA       0         15       ND       53.20       6.76       27         20       1.18       8.18       4.10       7         23       ND       5.98       8.30       15         26       66.60       127.00       96.80       2         30       ND       6.59       4.36       24         32       NA       NA       NA       NA       0         34       2.63       2.63       2.63       1         35       NA       NA       NA       NA       0         39       5.22       8.58       6.90       2         44       NA       NA       NA       NA       0         53       NA       NA       NA       NA       0         54       NA       NA       NA       NA       0         57       NA       NA       NA       NA       0         64       NA       NA       NA       NA       0	9	0.52	5.38	2.03	8						
12       0.46       11.95       9.99       55         14       NA       NA       NA       0         15       ND       53.20       6.76       27         20       1.18       8.18       4.10       7         23       ND       5.98       8.30       15         26       66.60       127.00       96.80       2         30       ND       6.59       4.36       24         32       NA       NA       NA       NA       0         34       2.63       2.63       2.63       1         35       NA       NA       NA       NA       0         39       5.22       8.58       6.90       2         44       NA       NA       NA       NA       0         53       NA       NA       NA       NA       0         54       NA       NA       NA       NA       0         57       NA       NA       NA       NA       0         64       NA       NA       NA       NA       0         EFWD       0.66       0.67       0.67       2	10	0.48	2.71	1.42	6						
14       NA       NA       NA       0         15       ND       53.20       6.76       27         20       1.18       8.18       4.10       7         23       ND       5.98       8.30       15         26       66.60       127.00       96.80       2         30       ND       6.59       4.36       24         32       NA       NA       NA       NA       0         34       2.63       2.63       2.63       2.63       1         35       NA       NA       NA       NA       0         39       5.22       8.58       6.90       2         44       NA       NA       NA       NA       0         53       NA       NA       NA       NA       0         54       NA       NA       NA       NA       0         57       NA       NA       NA       NA       0         64       NA       NA       NA       NA       0         EFWD       0.66       0.67       0.67       2         RSWD       NA       NA       NA       NA       <	11	0.66	7.80	2.06	17						
15       ND       53.20       6.76       27         20       1.18       8.18       4.10       7         23       ND       5.98       8.30       15         26       66.60       127.00       96.80       2         30       ND       6.59       4.36       24         32       NA       NA       NA       NA       0         34       2.63       2.63       2.63       1         35       NA       NA       NA       NA       0         39       5.22       8.58       6.90       2         44       NA       NA       NA       NA       0         53       NA       NA       NA       NA       0         54       NA       NA       NA       NA       0         57       NA       NA       NA       NA       0         64       NA       NA       NA       NA       0         EFWD       0.66       0.67       0.67       2         RSWD       NA       NA       NA       NA       0	12	0.46	11.95	9.99	55						
20       1.18       8.18       4.10       7         23       ND       5.98       8.30       15         26       66.60       127.00       96.80       2         30       ND       6.59       4.36       24         32       NA       NA       NA       NA       0         34       2.63       2.63       2.63       1         35       NA       NA       NA       NA       0         39       5.22       8.58       6.90       2         44       NA       NA       NA       NA       0         53       NA       NA       NA       NA       0         54       NA       NA       NA       NA       0         57       NA       NA       NA       NA       0         64       NA       NA       NA       NA       0         EFWD       0.66       0.67       0.67       2         RSWD       NA       NA       NA       NA       0	14	NA	NA	NA	0						
23         ND         5.98         8.30         15           26         66.60         127.00         96.80         2           30         ND         6.59         4.36         24           32         NA         NA         NA         0           34         2.63         2.63         2.63         1           35         NA         NA         NA         0           39         5.22         8.58         6.90         2           44         NA         NA         NA         0           53         NA         NA         NA         0           54         NA         NA         NA         0           57         NA         NA         NA         NA         0           64         NA         NA         NA         NA         0           EFWD         0.66         0.67         0.67         2           RSWD         NA         NA         NA         NA         0	15	ND	53.20	6.76	27						
26       66.60       127.00       96.80       2         30       ND       6.59       4.36       24         32       NA       NA       NA       NA       0         34       2.63       2.63       2.63       1         35       NA       NA       NA       NA       0         39       5.22       8.58       6.90       2         44       NA       NA       NA       0         53       NA       NA       NA       NA       0         54       NA       NA       NA       NA       0         57       NA       NA       NA       NA       0         64       NA       NA       NA       NA       0         EFWD       0.66       0.67       0.67       2         RSWD       NA       NA       NA       NA       0	20	1.18	8.18	4.10	7						
30       ND       6.59       4.36       24         32       NA       NA       NA       0         34       2.63       2.63       2.63       1         35       NA       NA       NA       0         39       5.22       8.58       6.90       2         44       NA       NA       NA       0         53       NA       NA       NA       NA       0         54       NA       NA       NA       NA       0         57       NA       NA       NA       NA       0         64       NA       NA       NA       NA       0         EFWD       0.66       0.67       0.67       2         RSWD       NA       NA       NA       NA       0	23	ND	5.98	8.30	15						
32       NA       NA       NA       0         34       2.63       2.63       2.63       1         35       NA       NA       NA       NA       0         39       5.22       8.58       6.90       2         44       NA       NA       NA       0         53       NA       NA       NA       0         54       NA       NA       NA       0         57       NA       NA       NA       0         64       NA       NA       NA       0         EFWD       0.66       0.67       0.67       2         RSWD       NA       NA       NA       NA       0	26	66.60	127.00	96.80	2						
34       2.63       2.63       2.63       1         35       NA       NA       NA       0         39       5.22       8.58       6.90       2         44       NA       NA       NA       0         53       NA       NA       NA       0         54       NA       NA       NA       0         57       NA       NA       NA       0         64       NA       NA       NA       0         EFWD       0.66       0.67       0.67       2         RSWD       NA       NA       NA       NA       0	30	ND	6.59	4.36	24						
35 NA NA NA 0 39 5.22 8.58 6.90 2 44 NA NA NA NA 0 53 NA NA NA NA 0 54 NA NA NA NA 0 57 NA NA NA NA 0 64 NA NA NA NA 0 EFWD 0.66 0.67 0.67 2 RSWD NA NA NA NA 0	32	NA	NA	NA	0						
39 5.22 8.58 6.90 2 44 NA NA NA NA 0 53 NA NA NA NA 0 54 NA NA NA NA 0 57 NA NA NA NA 0 64 NA NA NA NA 0 EFWD 0.66 0.67 0.67 2 RSWD NA NA NA 0	34	2.63	2.63	2.63	1						
44       NA       NA       NA       0         53       NA       NA       NA       0         54       NA       NA       NA       0         57       NA       NA       NA       0         64       NA       NA       NA       0         EFWD       0.66       0.67       0.67       2         RSWD       NA       NA       NA       0	35	NA	NA	NA	0						
53         NA         NA         NA         0           54         NA         NA         NA         0           57         NA         NA         NA         NA         0           64         NA         NA         NA         NA         0           EFWD         0.66         0.67         0.67         2           RSWD         NA         NA         NA         0	39	5.22	8.58	6.90	2						
54         NA         NA         NA         0           57         NA         NA         NA         0           64         NA         NA         NA         0           EFWD         0.66         0.67         0.67         2           RSWD         NA         NA         NA         NA	44	NA	NA	NA	0						
57         NA         NA         NA         0           64         NA         NA         NA         0           EFWD         0.66         0.67         0.67         2           RSWD         NA         NA         NA         NA	53	NA	NA	NA	0						
57         NA         NA         NA         0           64         NA         NA         NA         0           EFWD         0.66         0.67         0.67         2           RSWD         NA         NA         NA         0	54	NA	NA	NA	0						
EFWD         0.66         0.67         0.67         2           RSWD         NA         NA         NA         0	57										
RSWD NA NA NA 0	64	NA	NA	NA	0						
RSWD NA NA NA 0	EFWD	0.66	0.67	0.67	2						
CDWD NA NA NA	RSWD	NA	NA	NA	0						
SDWD NA NA NA U	SBWD	NA	NA	NA	0						



# Drinking Water Quality Council Recommends Nation's Most Protective Maximum Contaminant Level for Three Unregulated Contaminants in Drinking Water

In 2018 the New York State Departments of Health and Environmental Conservation announced that the New York State Drinking Water Quality Council has recommended that the Department of Health adopt the nation's most protective maximum contaminant levels (MCLs) for PFOA, PFOS, as well as the nation's first MCL for 1,4-Dioxane. All three contaminants have been detected in drinking water systems across the country, yet remain unregulated by the federal Environmental Protection Agency, which is responsible for setting regulatory limits under the federal Safe Drinking Water Act. In the absence of federal leadership, the New York State Drinking Water Quality Council was enacted as part of the FY2018 Budget to identify strategies to protect the quality of New York's drinking water. The 12-member Council is chaired by New York State Health Commissioner Dr. Howard Zucker and includes State Environmental Conservation Commissioner Basil Seggos and 10 other individuals appointed for their expertise in water system operations, risk assessment, toxicology, microbiology, and environmental engineering. The Council was formed to address emerging drinking water contaminants, and initially tasked with recommending MCLs for PFOA, PFOS, and 1,4-Dioxane to the Commissioner of Health. An MCL is the maximum level of a contaminant allowed in public drinking water, which, once established, creates a legally enforceable standard that requires water systems to monitor, report findings and keep the contaminant below the level set. Exceedances must be reported to the public and require mitigation once enacted.

Council Recommends Nation's Most Protective MCLs for PFOA/PFOS - The Drinking Water Quality Council recommended that the Department of Health adopt an MCL of 10 parts per trillion (ppt) for PFOA and 10 ppt for PFOS. These levels, which would be the lowest in the nation, take into consideration the national adult population's "body burden," or the fact that all adults already have some level of exposure to these and other related chemicals. PFOA is a chemical that has been used to make non-stick, stain resistant, and water repellent products and PFOS is a chemical that has been used in fire-fighting foam. The State has invested millions through the State Superfund program to install granular activated carbon filtration (GACs) systems that are successfully removing PFOA and PFOS from impacted water supplies. Ultimately, as with any environmental remediation, the State is holding the responsible polluters accountable for expenses incurred at state and local levels.

Council Recommends First in the Nation MCL for 1,4-Dioxane - The Drinking Water Quality Council recommended that the Department of Health adopt a first in the nation MCL of 1.0 part per billion (ppb) for 1,4-Dioxane. 1,4-Dioxane is a chemical that has been used as a stabilizer in solvents, paint strippers, greases and wax. The State approved an effective new treatment technology for 1,4-Dioxane called Advanced Oxidation Process (AOP), which is already being utilized by the Suffolk County Water Authority on Long Island.

Regulatory Process, Public Comment and MCL Adoption - The Drinking Water Quality Council recommendations will now be considered by the Commissioner of Health, who has authority to either accept the recommended MCLs or to propose alternate MCLs, through the notification of a Notice of Proposed Rulemaking in the New York State Register. Publication will be followed by a 60-day public comment period. Following assessment of public comments, the proposed regulation will either be revised or submitted for adoption by the Public Health and Health Planning Council, subject to the approval of the Commissioner of Health. The regulation would go into effect upon publication of a Notice of Adoption in the New York State Register. Once adopted, public water systems of all sizes would need to test their water within the specified time frames in the regulations and comply with the adopted MCLs.

### Perfluoroalkyl and Polyfluoroalkyl Substances Monitoring

WATER QUALITY BY DISTRIBUTION AREA																			
					D	Distrib	ution A	rea 1		l	Distrib	ution A	Area 4			Distribu	ution A	rea 5	
Detected Compound	Likely Source	MCL	MCLG	Unit of Measure	Violation Yes/No		e of Rea High Value	Avg.	No. of Tests	Violation Yes/No		e of Rea High Value		No. of Tests	Violation Yes/No		e of Read High Value	Avg. I	No. of Tests
<b>Synthetic Organic Compo</b>	ounds including Per- and Polyfluoro	alkyl S	Substa	nces - Ar	nalysis	Perfo	rmed b	y EPA	A Meth	od 537									
Perfluorobutanesulfonic Acid Perfluorohexane Sulfonic Acid Perfluorononanoic Acid Perfluorooctanoic Acid Perfluorooctanoic Acid Perfluorooctane Sulfonate Synthetic Organic Compo	PFOA (or, PFOS) can get into drinking water through releases from fluoropolymer manufacturing or processing facilities, wastewater treatment plants and landfills punds including Per- and Polyfluoropunds	0.07 0.07	n/a	ug/L ug/L ug/L ug/L ug/L	No No No No No alysis	ND ND ND ND ND ND	ND ND ND ND ND	ND ND ND ND ND	21 21 21 21 21 21 S App	No No No No No roved S	NA NA NA NA NA	NA NA NA NA NA	NA NA NA NA NA NA		No No No No No	NA NA NA NA NA	NA NA NA NA NA	NA NA NA NA NA	0 0 0 0
Perfluorobutanesulfonic Acid Perfluoro-n-hexanoic Acid Perfluorohexane Sulfonic Acid Perfluorononanoic Acid Perfluorocatanoic Acid Perfluorocatanoic Acid	PFOA (or, PFOS) can get into drinking water through releases from fluoropolymer manufacturing or processing facilities, wastewater treatment plants and landfills	50 50 50 50 0.07 0.07	n/a n/a n/a n/a n/a n/a	ug/L ug/L ug/L ug/L ug/L ug/L	No No No No No No	ND	0.025 0.013 0.019 ND 0.009 0.039	ND ND ND ND ND O.002	153 153 153 153 153 153	No No No	ND ND ND ND ND ND	ND ND ND ND ND	ND ND ND ND ND	4 4 4 4 4	No No No No No No	ND ND	ND ND 0.020 ND ND 0.010	ND ND ND ND ND ND	8 8 8 8 8

## Perfluoroalkyl and Polyfluoroalkyl Substances Monitoring (Continued)

WATER QUALITY BY DISTRIBUTION AREA																			
					Į.	Distribution Area 6					Distrib	ution A	Area 7			Distrib	ution A	Area 8	
Detected Compound	Likely Source	MCL	MCLG	Unit of Measure	Violation Yes/No		e of Rea High Value	Avg.	No. of Tests	Violation Yes/No		e of Rea High Value	Avg.	No. of Tests	Violation Yes/No	Rang Low Value	e of Rea High Value	Avg.	No. of Tests
<b>Synthetic Organic Compo</b>	ounds including Per- and Polyfluoro	alkyl (	Substa	inces - Ai	nalysis	Perfo	rmed b	y EP/	A Meth	nod 537									
Perfluorobutanesulfonic Acid Perfluorohexane Sulfonic Acid Perfluoronanoic Acid Perfluorooctanoic Acid Perfluorooctanoic Acid Perfluorooctane Sulfonate Synthetic Organic Compo	PFOA (or, PFOS) can get into drinking water through releases from fluoropolymer manufacturing or processing facilities, wastewater treatment plants and landfills punds including Per- and Polyfluoropunds	0.07 0.07	_	ug/L ug/L ug/L ug/L ug/L	No No No No No nalysis	ND ND ND ND ND ND	ND ND ND ND ND	ND ND ND ND ND	2 2 2 2 2 2 8 App	No No No No No roved S	NA NA NA NA NA	NA NA NA NA NA	NA NA NA NA NA NA	0 0 0 0 0	No No No No No	NA NA NA NA NA	NA NA NA NA NA	NA NA NA NA NA	0 0 0 0 0
Perfluorobutanesulfonic Acid Perfluoro-n-hexanoic Acid Perfluorohexane Sulfonic Acid Perfluorononanoic Acid Perfluorooctanoic Acid Perfluorooctano Sulfonate	PFOA (or, PFOS) can get into drinking water through releases from fluoropolymer manufacturing or processing facilities, wastewater treatment plants and landfills	50 50 50 50 0.07 0.07	n/a n/a n/a n/a n/a n/a	ug/L ug/L ug/L ug/L ug/L ug/L	No No No No No No	ND ND ND ND ND ND	ND ND ND ND ND ND	ND ND ND ND ND ND	24 24 24 24 24 24 24	No No No No No No	ND ND ND ND ND ND	ND ND ND ND ND ND	ND ND ND ND ND ND	3 3 3 3 3 3	No No No No No No	ND ND ND ND ND ND	ND ND ND ND ND ND	ND ND ND ND ND ND	4 4 4 4 4 4

WATER QUALITY BY DISTRIBUTION AREA																			
						Distrib	ution A	rea 9		D	istribu	ıtion A	rea 10	)		Distribu	ıtion A	rea 11	
Detected Compound	Likely Source	MCL	MCLG	Unit of Measure	Violation Yes/No		e of Rea High Value		No. of Tests	Violation Yes/No		e of Rea High Value		No. of Tests	Violation Yes/No		e of Rea High Value	Avg.	No. of Tests
Synthetic Organic Compo	ounds including Per- and Polyfluoro	alkyl S	Substa	inces - Ai	nalysis	Perfo	med b	y EP	A Meth	nod 537									
Perfluorobutanesulfonic Acid Perfluorohexane Sulfonic Acid Perfluorononanoic Acid Perfluorocotanoic Acid Perfluorocotane Sulfonate	PFOA (or, PFOS) can get into drinking water through releases from fluoropolymer manufacturing or processing facilities, wastewater treatment plants and landfills punds including Per- and Polyfluoro	0.07 0.07	n/a n/a n/a n/a n/a	ug/L ug/L ug/L ug/L ug/L	No No No No No	ND ND ND ND ND	ND ND ND ND ND	ND ND ND ND ND	2 2 2 2 2	No No No No	ND ND ND ND ND	ND ND ND ND ND	ND ND ND ND ND	2 2 2 2 2	No No No No No	ND ND ND ND ND	ND ND ND ND ND	ND ND ND ND	1 1 1 1
Perfluorobutanesulfonic Acid Perfluoro-n-hexanoic Acid Perfluorohexane Sulfonic Acid Perfluorononanoic Acid Perfluorocanoic Acid Perfluorocanoic Acid	PFOA (or, PFOS) can get into drinking water through releases from fluoropolymer manufacturing or processing facilities, wastewater treatment plants and landfills	50 50	n/a n/a n/a n/a n/a n/a	ug/L ug/L ug/L ug/L ug/L ug/L	No No No No No No	ND ND ND ND ND ND	ND ND ND ND 0.003	ND ND ND ND ND	12 12 12 12 12 12 12	No No No No No No	ND ND ND ND ND	ND ND ND ND ND O.007	ND ND ND ND ND ND	21 21 21 21 21 21 21	No No No No No No		ND ND ND ND 0.005	ND ND ND ND ND ND	28 28 28 28 28 28 28

WATER QUALITY BY DISTRIBUTION AREA																			
					D	istribu	ition A	rea 12	2	[	istribu	ition A	rea 1	4	D	istribu	ition A	rea 15	5
Detected Compound	Likely Source	MCL	MCLG	Unit of Measure	Violation Yes/No		e of Read High Value		No. of Tests	Violation Yes/No		e of Rea High Value		No. of Tests	Violation Yes/No		e of Rea High Value		No. of Tests
Synthetic Organic Compo	ounds including Per- and Polyfluoro	alkyl S	Substa	inces - A	nalysis	Perfor	rmed b	y EP	A Meth	10d 537									
Perfluorobutanesulfonic Acid Perfluorohexane Sulfonic Acid Perfluorononanoic Acid Perfluorooctanoic Acid Perfluorooctane Sulfonate	PFOA (or, PFOS) can get into drinking water through releases from fluoropolymer manufacturing or processing facilities, wastewater treatment plants and landfills	0.07 0.07	n/a n/a n/a n/a n/a n/a	ug/L ug/L ug/L ug/L ug/L	No No No No No	ND	ND ND ND 0.023 ND	ND	31 31 31 31 31 31	No No No No No	NA NA NA NA NA	NA NA NA NA NA	NA NA NA NA NA	0 0 0 0	No No No No No	ND ND ND ND ND	ND ND 0.068 ND ND	ND ND 0.014 ND ND	20 20 20 20 20 20
Synthetic Organic Compo	ounds including Per- and Polyfluoro	alkyl S	Substa	inces - A	nalysis	Perfor	rmed b	y NY	S App	roved S	CWA	PFAAS	Met	hod					
Perfluorobutanesulfonic Acid Perfluoro-n-hexanoic Acid Perfluorohexane Sulfonic Acid Perfluorononanoic Acid Perfluorooctanoic Acid Perfluorooctano Sulfonate	PFOA (or, PFOS) can get into drinking water through releases from fluoropolymer manufacturing or processing facilities, wastewater treatment plants and landfills	50 50 50 50 0.07 0.07	n/a n/a n/a n/a n/a n/a	ug/L ug/L ug/L ug/L ug/L ug/L	No No No No No No	ND	0.074 0.011 0.016 ND 0.011 0.021	ND ND ND ND 0.002 0.003	158 158 158 158 158 158	No No No No No No	ND ND ND ND ND	ND ND ND ND ND ND	ND ND ND ND ND	8 8 8 8 8	No No No No No No No	ND ND ND	ND 0.013 0.025 0.010 0.008 0.013		

WATER QUALITY BY DISTRIBUTION AREA																			
					D	istribu	ition A	rea 20	)	I I	Distribu	ition A	rea 23	3	D	istribu	ition A	rea 26	5
Detected Compound	Likely Source	MCL	MCLG	Unit of Measure	Violation Yes/No		e of Read High Value		No. of Tests	Violation Yes/No		e of Read High Value	Avg.	No. of Tests	Violation Yes/No		e of Rea High Value	Avg.	No. of Tests
<b>Synthetic Organic Compo</b>	ounds including Per- and Polyfluoro	alkyl \$	Substa	inces - A	nalysis	Perfo	rmed b	y EP	A Meth	nod 537									
Perfluorobutanesulfonic Acid Perfluorohexane Sulfonic Acid Perfluorononanoic Acid Perfluorooctanoic Acid Perfluorooctano Sulfonate	PFOA (or, PFOS) can get into drinking water through releases from fluoropolymer manufacturing or processing facilities, wastewater treatment plants and landfills	0.07 0.07	n/a n/a n/a n/a n/a n/a	ug/L ug/L ug/L ug/L ug/L	No No No No No	ND ND ND ND ND	ND ND ND ND	ND ND ND ND ND	12 12 12 12 12 12	No No No No	ND ND ND ND ND	ND ND ND ND ND	ND ND ND ND ND	7 7 7 7 7	No No No No	NA NA NA NA NA	NA NA NA NA NA	NA NA NA NA NA	0 0 0 0 0
Synthetic Organic Compo	ounds including Per- and Polyfluoro	alkyl	Substa	inces - A	nalysis	Perfor	rmed b	y NY	S App	roved S	CWA	PFAAS	Met	hod					
Perfluorobutanesulfonic Acid Perfluoro-n-hexanoic Acid Perfluorohexane Sulfonic Acid Perfluorononanoic Acid Perfluorooctanoic Acid Perfluorooctano Sulfonate	PFOA (or, PFOS) can get into drinking water through releases from fluoropolymer manufacturing or processing facilities, wastewater treatment plants and landfills	50 50 50 50 50 0.07 0.07	n/a n/a n/a n/a n/a n/a	ug/L ug/L ug/L ug/L ug/L ug/L	No No No No No No	ND ND ND ND ND ND	0.020 0.011 0.015 ND 0.004 0.012	ND ND ND ND ND	83 83 83 83 83 83	No No No No No No	ND ND ND ND ND ND	ND ND ND ND 0.004 0.005	ND ND ND ND ND	77 77 77 77 77 77	No No No No No No	ND ND	ND ND 0.012 ND 0.004 0.005	ND ND ND ND ND	18 18 18 18 18 18

### Perfluoroalkyl and Polyfluoroalkyl Substances Monitoring (Continued)

	uoroaikyi anu r	•			•														
	WATER	<b>Q</b> U	<b>ALI</b>	TY I	BY D	IST	ľRI	BU'	TI	ON.	ARI	EA							
					[	Distribu				I	Distrib			2				rea 34	
Detected Compound	Likely Source	MCL	MCLG	Unit of Measure	Violation Yes/No					Violation Yes/No	n Low	<u>e of Rea</u> High Value	Avg.		Violatio	n Low		adings Avg. I Value	
	ounds including Per- and Polyfluor						med b	y EPA	Meth	od 53		NA		_					
Perfluorobutanesulfonic Acid Perfluorohexane Sulfonic Acid Perfluorononanoic Acid		50 50 er 50	n/a n/a	ug/L ug/L	No No	ND ND	ND ND	ND ND ND	1_ 1_ 1	No No No	NA NA NA	NA NA NA	NA NA NA	0 0 0	No	NA NA	NA NA	NA NA NA	0 0
Perfluorooctanoic Acid	water through releases from fluoropolym manufacturing or processing facilities,	0.07		ug/L ug/L	No No	ND ND	ND ND	ND	1	_No_	NA	NA NA	NA	0	_ No	NA NA	NA NA	NA	0_
Perfluorooctane Sulfonate  Synthetic Organic Compo	wastewater treatment plants and landfills ounds including Per- and Polyfluor			ug/L ances - A	No nalysis	ND Perfor	MD med b	ND Dy NYS		No No	NA SCWA		NA Met		_ No	NA	NA	NA	0_
Perfluorobutanesulfonic Acid Perfluoro-n-hexanoic Acid	PFOA (or, PFOS) can get into drinking	50 50	n/a n/a	ug/L ug/L	No No	ND ND	0.013 ND	ND ND	70 70	No No	ND ND	ND ND	ND ND	5 5		ND ND	ND ND	ND ND	4
Perfluorohexane Sulfonic Acid Perfluorononanoic Acid	water through releases from fluoropolym manufacturing or processing facilities,		n/a n/a	ug/L ug/L	No No	ND ND	ND ND	ND ND	70 70 70	No No	ND ND	ND ND	ND ND	5 5	No_	ND ND	ND ND	ND ND	4 4
Perfluorooctanoic Acid Perfluorooctane Sulfonate	wastewater treatment plants and landfills		n/a n/a	ug/L ug/L	No No	ND	0.003	ND ND	70 70 70	No No	ND	ND 0.022	ND 0.012	5	No	ND ND	ND ND	ND ND	4 4
1 Office Control Control		0.07	11/4	ug/L	NO	ND	0.005	ND	70	110	U.UUL	U.UZZ	0.017		140	110	, ND	140	
	WATER	<b>Q</b> U	ALI	TYI	BY D	IST	ΓRI	BU'	TI(	ON.	ARI	EA							
		,	,		C	Distribu	tion A	rea 35			Distrib	ution A	rea 39	)		Distrib	ution A	rea 44	
Detected Compound	Likely Source	MCL	MCLG	Unit of Measure	Violation Yes/No		e of Rea High Value			Violation Yes/No		e of Rea		No. of	Violatio	n Low	ge of Rea		
Synthetic Organic Compo	ounds including Per- and Polyfluor	roalkyl	Substa	ances - A								Value	Value	10010	Teshto	Value	Varac	Value	10313
Perfluorobutanesulfonic Acid Perfluorohexane Sulfonic Acid	PFOA (or, PFOS) can get into drinking	<u>50</u> 50	n/a n/a	ug/L ug/L	No No	NA NA	NA NA	NA NA	0 0	_No_ No	NA NA	NA NA	NA NA	0	No	NA NA	NA NA	NA NA	0
Perfluorononanoic Acid Perfluorooctanoic Acid	water through releases from fluoropolym manufacturing or processing facilities,		n/a	ug/L ug/L	No No	NA NA	NA NA	NA NA	0	No No	NA NA	NA NA	NA NA	0	No No	NA NA	NA NA	NA NA	0
Perfluorooctane Sulfonate Synthetic Organic Compo	wastewater treatment plants and landfills ounds including Per- and Polyfluor			ug/L	No nalvsis	NA Perfo	NA med b	NA NY NYS	O App	_No	NA SCWA	NA PFAA:	NA Met	nod	_ No	NA	NA	NA	0_
Perfluorobutanesulfonic Acid		50	n/a	ug/L	No	ND	ND	ND	5	No	ND	ND	ND	1	No	ND	ND	ND	2
Perfluoro-n-hexanoic Acid Perfluorohexane Sulfonic Acid	PFOA (or, PFOS) can get into drinking water through releases from fluoropolymore.	er <u>50</u>	n/a n/a	ug/L ug/L	No No	ND ND	ND ND	ND ND	5 5	No No	ND ND	ND ND	ND ND	1_ _1_	No No	ND ND	ND ND	ND ND	2
Perfluorononanoic Acid Perfluorooctanoic Acid	manufacturing or processing facilities, wastewater treatment plants and landfills		n/a n/a	ug/L ug/L	No No	ND ND	ND ND	ND ND	5 5 5	No No	ND ND	ND ND	ND ND	111	No No	ND ND	ND ND	ND ND	2
Perfluorooctane Sulfonate		0.07																	2
			n/a	ug/L	No	ND	ND	ND	J	_No	ND	ND	ND		_No_	ND	ND	ND	
	WATER	OU/											ND		- 140	ND	ND	ND	
	WATER	<b>QU</b> A			BY D	IST	ſRI	BU'		ON.	ARI	EA			INO				
Detected Compound	WATER Likely Source	QUA		TY I	BYD	OIST Distribu	CRI	BU rea 53	TIO	ON.	ARI	EA ution A	rea 54			Distrib <u>Ran</u>	ution <i>A</i>	Area 57	
			ALI	TYI	BY D	Distribu Rang Low Value	tion A e of Rea High Value	rea 53 dings Avg. I	No. of Tests	Violation Yes/No	ARI Distribu Rang Low Value	EA ution A le of Rea High	rea 54	No. of	Violatio Yes/No	Distrib Ran n Low	ution A	Area 57	No. of
Detected Compound  Synthetic Organic Compo		MCL roalkyl	MCLG Substa	Unit of Measure	Violation Yes/No	Distribu Rang Low Value Perfor	tion A e of Rea High Value	BU rea 53 dings Avg. I Value Oy EPA	No. of Tests	Violation Yes/No	ARI Distribu	Lition A e of Rea High Value	rea 54 dings Avg. Value	No. of Tests	Violatio Yes/No	Distrib Ran n Low Value	ution A ge of Rea High Value	Area 57 adings Avg. N Value	No. of Tests
Detected Compound  Synthetic Organic Compound  Perfluorobutanesulfonic Acid Perfluorohexane Sulfonic Acid	Likely Source  Dunds including Per- and Polyfluor  PFOA (or, PFOS) can get into drinking	mcL roalkyl	MCLG Substa	Unit of Measure	Violation Yes/No nalysis No No	Rang Low Value Perfor	tion A e of Rea High Value med I	rea 53 dings Avg. I Value  Dy EPA  NA  NA	No. of Tests Meth	Violation Yes/No nod 533	Pistribu Rang Low Value NA NA	Lition A e of Rea High Value	rea 54 dings Avg. Value	No. of Tests	Violatic Yes/No	Distrib Ran Low Value NA NA	ution A ge of Rea High Value NA NA	Area 57 adings Avg. 1 Value	No. of Tests
Detected Compound  Synthetic Organic Compound  Perfluorobutanesulfonic Acid Perfluoronexane Sulfonic Acid Perfluorooctanoic Acid Perfluorooctanoic Acid	Likely Source  punds including Per- and Polyfluor  PFOA (or, PFOS) can get into drinking water through releases from fluoropolym manufacturing or processing facilities,	mcL  roalkyl : 50 50 50 0.07	MCLG Substa n/a n/a n/a n/a	Unit of Measure  ances - A  ug/L  ug/L  ug/L  ug/L	Violation Yes/No nalysis No No No	Distribu Rang Low Value Perfor NA NA NA	tion A e of Rea High Value med I NA NA NA NA	PU rea 53 dings Avg. I Value Dy EPA NA NA NA NA	No. of Tests Meth 0 0 0	Violation Yes/No nod 533 No No No	ARI  Distribut Range Low Value  NA NA NA NA	tion A e of Rea High Value  NA NA NA	rea 54 dings Avg. Value  NA NA NA NA	No. of Tests	Violatic Yes/No No No No	Distrib Rann Low Value NA NA NA	ution A ge of Rea High Value  NA NA NA NA	Area 57  adings Avg. Value  NA NA NA NA	No. of Tests
Detected Compound  Synthetic Organic Compound  Perfluorobutanesulfonic Acid Perfluoronexane Sulfonic Acid Perfluorooctanoic Acid Perfluorooctanoic Acid Perfluorooctane Sulfonate	Likely Source  Dunds including Per- and Polyffuor  PFOA (or, PFOS) can get into drinking water through releases from fluoropolym	mcL  roalkyl : 50 50 50 0.07 0.07	MCLG Substa n/a n/a n/a n/a n/a	Unit of Measure	Violation Yes/No nalysis No No No	Rang Low Value Perfor NA NA NA NA	tion A e of Rea High Value med I NA NA NA NA	BU rea 53 dings Avg. I Value by EPA NA NA NA NA NA	No. of Tests Meth 0 0 0 0	Violation Yes/No No No No No	ARI  Distribut Range Low Value  Value  NA NA NA NA NA	Lation A  e of Rea High Value  NA NA NA NA NA NA	rea 54 dings Avg. Value  NA NA NA NA NA	0 0 0 0 0	Violatic Yes/No No No No	Distrib Ran n Low Value NA NA	ge of Rea High Value NA NA	Area 57 adings Avg. Value  NA NA NA	No. of Tests
Detected Compound  Synthetic Organic Compound  Perfluorobutanes Sulfionic Acid Perfluorononanoic Acid Perfluorocianoic Acid Perfluoroccianoic Acid Perfluorocciano Sulfionate Synthetic Organic Compound Perfluorobutanesulfonic Acid	Likely Source  Dunds including Per- and Polyfluor  PFOA (or, PFOS) can get into drinking water through releases from fluoropolym manufacturing or processing facilities, wastewater treatment plants and landfills ounds including Per- and Polyfluor	mcL  50 50 50 0.07 0.07 coalkyl:	MCLG Substa n/a n/a n/a n/a n/a n/a n/a	Unit of Measure ances - A ug/L ug/L ug/L ug/L ug/L ug/L ug/L ug/L	Violation Yes/No nalysis No No No No nalysis No	Rang Low Value Perfor NA NA NA NA NA NA	tion A e of Rea High Value med I NA	rea 53 dings Avg. I Value Dy EPA NA	No. of Tests Meth 0 0 0 0 15	Violation Yes/No nod 533 No No No No No No No	ARDistribution Range Low Value 7 NA	tion A e of Rea High Value  NA	rea 54 dings Avg. Value  NA	0 0 0 0 0 0	Violatic Yes/No No No No No	Distrib n Low Value NA NA NA NA NA	ution A ge of Rea High Value  NA NA NA NA NA NA NA	Area 57 Adings Avg. Value  NA NA NA NA NA NA NA NA	No. of Tests  0 0 0 0 3
Detected Compound  Synthetic Organic Compound  Perfluorobutanesulfonic Acid Perfluoronexane Sulfonic Acid Perfluoronexanoic Acid Perfluorocctanoic Acid Perfluorocctanoic Acid Perfluorobutanesulfonic Acid Perfluoro-n-hexanoic Acid Perfluoro-n-hexanoic Acid Perfluoronexane Sulfonic Acid	Likely Source  PFOA (or, PFOS) can get into drinking water through releases from fluoropolym manufacturing or processing facilities, wastewater treatment plants and landfills ounds including Per- and Polyfluor PFOA (or, PFOS) can get into drinking water through releases from fluoropolym water through releases from fluoropolym	mcL  roalkyl 3  50  50  0.07  0.07  roalkyl 3  50  50  50  50  50  50  50	MCLG Substa  n/a n/a n/a n/a n/a n/a n/a n/a n/a n	Unit of Measure ances - A ug/L ug/L ug/L ug/L ug/L ug/L ug/L ug/L	Violation Yes/No nalysis No	Rang Low Value Perfor NA NA NA NA NA	tion A e of Rea High Value MA NA NA NA NA NA Tmed I	rea 53 dings Avg. ! Value by EPA NA	No. of Tests  Meth 0 0 0 0 15 15 15	Violation Yes/No nod 533 No No No No No No No No No No No No No	ARD Bang Low Value 7 NA NA NA NA NA NA ND ND	Lation A le of Rea High Value  NA	rea 54 dings Avg. Value  NA	No. of Tests  0 0 0 0 0 hod	Violatic Yes/No No No No No No	Distrib Ran Low Value NA NA NA NA NA	ution A ge of Rei High Value NA NA NA NA	Area 57  adings Avg. ! Value  NA NA NA NA NA	No. of Tests
Detected Compound  Synthetic Organic Compound  Perfluorobutanesulfonic Acid Perfluoronexane Sulfonic Acid Perfluorononanoic Acid Perfluorocctanoic Acid Perfluorocctanoic Sulfonate Synthetic Organic Compound Perfluoro-n-hexanoic Acid Perfluoronanoic Acid Perfluoronanoic Acid Perfluoronanoic Acid Perfluorocctanoic Acid	Likely Source  PFOA (or, PFOS) can get into drinking water through releases from fluoropolym manufacturing or processing facilities, wastewater treatment plants and landfills bunds including Per- and Polyfluor PFOA (or, PFOS) can get into drinking	MCL	MCLG Substa n/a n/a n/a n/a n/a n/a n/a n/a n/a n/	Unit of Measure ances - A ug/L ug/L ug/L ug/L ug/L ug/L ug/L ug/L	Violation Yes/No nalysis No No No No nalysis	Rang Low Value Perfor NA NA NA NA NA NA NA NA NA NA NA NA NA	tion A of Rea High Value med I NA	rea 53 dings Avg. ! Value  by EPA NA	No. of Tests  Meth 0 0 0 0 0 15 15	Violation Yes/No No N	ARI Pistribu Range Low Value  NA	Lation A le of Rea High Value  NA	rea 54 dings Avg. Value  NA	0 0 0 0 0 0 0 0 0 17 17	Violatic Yes/No No No No No No No No No No No No No N	NA N	ution A ge of Rea High Value NA NA NA NA NA NA NA ND ND	Area 57 adings Avg. P Value NA NA NA NA NA NA ND ND ND	No. of Tests  0
Detected Compound  Synthetic Organic Compound  Perfluorobutanesulfonic Acid Perfluorononanoic Acid Perfluorooctanoic Acid Perfluorooctanoic Acid Perfluorooctanoic Acid Perfluorooctanoic Acid Perfluorononanoic Acid Perfluoronenanoic Acid Perfluoronenanoic Acid Perfluoronenanoic Acid	Likely Source  Dunds including Per- and Polyfluor  PFOA (or, PFOS) can get into drinking water through releases from fluoropolym manufacturing or processing facilities, wastewater treatment plants and landfills Dunds including Per- and Polyfluor  PFOA (or, PFOS) can get into drinking water through releases from fluoropolym water through releases from fluoropolym manufacturing or processing facilities,	mcL  roalkyl :	MCLG Substa n/a n/a n/a n/a n/a n/a n/a n/a n/a n/	Unit of Measure ances - A ug/L ug/L ug/L ug/L ug/L ug/L ug/L ug/L	Violation Yes/No nalysis No No No nalysis No	Rang Low Value Perfor NA NA NA NA NA NA NA NA NA NA NA NA NA	tion A e of Rea High Value MA NA NA NA NA NA NA NA NA ND ND ND ND 0.005	BU rea 53 dings Avg. I Value Oy EPA NA	No. of Tests  Meth  0 0 0 0 5 Appr  15 15 15 15	Violation Yes/No nod 533 No No No No No No No No No No No No No	ARI Pistribu Rang Low Value Value Value NA	NA N	rea 54 dings Avg. Value  NA	0 0 0 0 0 0 0 hod 17 17 17 17	Violatic Yes/No No No No No No No No No No No No No N	NA N	ution A ge of Rea High Value NA NA NA NA NA NA NA NA NA ND ND ND ND ND ND	NA N	No. of Tests  0 0 0 0 0 3 3 3 3 3 3 3
Detected Compound  Synthetic Organic Compound  Perfluorobutanesulfonic Acid Perfluoronexane Sulfonic Acid Perfluorononanoic Acid Perfluorocctanoic Acid Perfluorocctanoic Sulfonate Synthetic Organic Compound Perfluoro-n-hexanoic Acid Perfluoronanoic Acid Perfluoronanoic Acid Perfluoronanoic Acid Perfluorocctanoic Acid	Likely Source  Dunds including Per- and Polyfluor  PFOA (or, PFOS) can get into drinking water through releases from fluoropolym manufacturing or processing facilities, wastewater treatment plants and landfills Dunds including Per- and Polyfluor  PFOA (or, PFOS) can get into drinking water through releases from fluoropolym water through releases from fluoropolym manufacturing or processing facilities,	MCL   50   50   50   0.07   0.07   50   50   50   50   50   50   50	MCLG  N/a  N/a  N/a  N/a  N/a  N/a  N/a  N/	Unit of Measure  Inces - A  ug/L	Violation Yes/No nalysis No	Rang Low Value Perfol NA NA NA NA NA ND ND ND ND	tion A High Value NA NA NA NA NA ND ND ND ND 0.0055 0.004	BU rea 53 Avg. 1: Value Value NA NA NA NA NA NA NA ND	No. of Tests  Metr 0 0 0 5 App 15 15 15 15	Violation Yes/No No N	AR Pistrib Rang Low Value 7 NA NA NA NA NA NA NA NA NA NA NA NA NA	NA NA NA ND	rea 54 dings Avg. Value  NA ND ND ND ND ND ND ND ND	0 0 0 0 0 0 0 hod 17 17 17 17	Violatic Yes/No No No No No No No No No No No No No N	NA N	ution A ge of Rea High Value NA NA NA NA NA NA NA NA NA ND ND ND ND ND ND	NA N	No. of Tests  0 0 0 0 0 3 3 3 3 3 3 3
Detected Compound  Synthetic Organic Compound  Perfluorobutanesulfonic Acid Perfluoronexane Sulfonic Acid Perfluorononanoic Acid Perfluorocctanoic Acid Perfluorocctanoic Sulfonate Synthetic Organic Compound Perfluoro-n-hexanoic Acid Perfluoronanoic Acid Perfluoronanoic Acid Perfluoronanoic Acid Perfluorocctanoic Acid	Likely Source  PFOA (or, PFOS) can get into drinking water through releases from fluoropolym manufacturing or processing facilities, wastewater treatment plants and landfills ounds including Per- and Polyfluor PFOA (or, PFOS) can get into drinking water through releases from fluoropolym manufacturing or processing facilities, wastewater treatment plants and landfills	MCL   50   50   50   0.07   0.07   50   50   50   50   50   50   50	MCLG  N/a  N/a  N/a  N/a  N/a  N/a  N/a  N/	Unit of Measure ances - A ug/L ug/L ug/L ug/L ug/L ug/L ug/L ug/L	Violation Yes/No nalysis No	Range Low Value Performan NA NA NA NA ND	ttion A e of Rea e of	BU rea 53 diags days, 1 Value Value NA NA NA NA NA NA NA ND	No. of Tests  Metri 0 0 0 0 5 Appp 15 15 15 15 15	Violation Yes/No No N	ARI Distribution Low Value  7 NA NA NA NA NA ND	EA ution A te of Rese High Value NA NA NA NA ND	NA NA NA NA ND	No. of Tests  0 0 0 0 0 17 17 17 17 17	Violatic Yes/No No No No No No No No No No No No No N	NA NA NA NA ND ND ND	NA NA NA ND	NA N	0 0 0 0 0 0 0 3 3 3 3 3 3
Detected Compound  Synthetic Organic Compound  Perfluorobutanesulfonic Acid Perfluoronexane Sulfonic Acid Perfluorononanoic Acid Perfluorocctanoic Acid Perfluorocctanoic Sulfonate Synthetic Organic Compound Perfluoro-n-hexanoic Acid Perfluoronanoic Acid Perfluoronanoic Acid Perfluoronanoic Acid Perfluorocctanoic Acid	Likely Source  PFOA (or, PFOS) can get into drinking water through releases from fluoropolym manufacturing or processing facilities, wastewater treatment plants and landfills bunds including Per- and Polyfluor PFOA (or, PFOS) can get into drinking water through releases from fluoropolym manufacturing or processing facilities, wastewater treatment plants and landfills WATER	MCL   50   50   50   0.07   0.07   50   50   50   50   50   50   50	MCLG  N/a  n/a  n/a  n/a  n/a  n/a  n/a  n/a	Unit of Measure ances - A ug/L ug/L ug/L ug/L ug/L ug/L ug/L ug/L	Violation Yes/No nalysis No	Range Low Value Performan NA	ttion A Reach High Value med I NA NA NA NA NA NA ND	BU rea 53 dings Avg. 1 Value Value NA NA NA NA NA NA NA NA ND	No. of Tests  Metr 0 0 0 15 15 15 15 15 15 Loution	Violation Yes/No No N	ARI Distribut Rang Na Low Value Valu	EA  ution A  e of Ree  High  Value  NA  NA  NA  NA  ND  ND  ND  ND  ND  ND	rea 5/4 dings Avg. Value  NA NA NA NA NA ND	No. of Tests  0	Violatic Yes/No No N	Rann Low Value  NA. NA. NA. NA. NA. NA. ND. ND. ND. ND. ND. ND. ND. ND. ND. ND	ution A High Value NA NA NA NA NA ND	Area 57  adings Avg. I  Value  NA NA NA NA NA ND	No. of Tests  0
Synthetic Organic Compound  Synthetic Organic Compound  Perfluorobutanesulfonic Acid Perfluoronoxana Sulfonic Acid Perfluoronoxanoic Acid Perfluoroctanoic Acid Perfluoroctanoic Acid Perfluoroctanoic Acid Perfluorobutanesulfonic Acid Perfluorobutanesulfonic Acid Perfluoronoxanoic Acid Perfluoronoxanoic Acid Perfluoroctanoic Acid Perfluoroctanoic Acid Perfluoroctanoic Acid Perfluoroctanoic Acid Perfluoroctanoic Acid	Likely Source  PFOA (or, PFOS) can get into drinking water through releases from fluoropolym manufacturing or processing facilities, wastewater treatment plants and landfills bunds including Per- and Polyfluor PFOA (or, PFOS) can get into drinking water through releases from fluoropolym manufacturing or processing facilities, wastewater treatment plants and landfills	MCL	MCLG  N/a  n/a  n/a  n/a  n/a  n/a  n/a  n/a	Unit of Measure ances - A ug/L ug/L ug/L ug/L ug/L ug/L ug/L ug/L	Violation Yes/No nalysis No	Range Low Value Performan NA	tition A Reach High Value MA NA	BU rea 53 dings Avg. 1 Value V	No. of Tests  Metr 0 0 0 0 15 15 15 15 15 Low Hill	Violation Yes/No No N	AR  Distribut  Rang  Low  Value  Value  Value  NA  NA  NA  NA  NA  ND  ND  ND  ND  ND	LA stition A see of Rese High Value  NA N	rea 5/4 dings Avg. Value  NA NA NA NA NA ND	No. of Tests  0	Violatic Yes/No No N	Ran Low Value  NAA NA	ution A High Value NA NA NA NA NA ND	Area 57 adings Avg. I Value  NA NA NA NA ND	No. of Tests  0
Synthetic Organic Compound  Synthetic Organic Compound  Perfluorobutanesulfonic Acid Perfluoronexane Sulfonic Acid Perfluoronexane Sulfonic Acid Perfluorocatane Sulfoniate Synthetic Organic Compound  Perfluorobutanesulfonic Acid Perfluorohexane Sulfonic Acid Perfluoronesunes Sulfonic Acid Perfluoronesunes Sulfonic Acid Perfluoronesunes Sulfonic Acid Perfluoronesunes Sulfonic Acid Perfluorocatanic Acid	Likely Source  PFOA (or, PFOS) can get into drinking water through releases from fluoropolym manufacturing or processing facilities, wastewater treatment plants and landfills processing facilities, wastewater treatment plants and landfills water through releases from fluoropolym manufacturing or processing facilities, wastewater treatment plants and landfills  WATER  Likely Source  Dounds including Per- and Polyfluor processing facilities, wastewater treatment plants and landfills	MCL   MCLC   MCL   MCLC   MCCC   MC	MCLG  Substate  n/a n/a n/a n/a n/a n/a n/a n/a n/a n/	Unit of Measure ances - A ug/L ug/L ug/L ug/L ug/L ug/L ug/L ug/L	Violation Yes/No nalysis No	Rang Low Value Performan NA	TRI tition A High High NA NA NA NA NA NA NA NA NA NO ND	BU rea 53 Avg. 1 Value Vy EPA NA NA NA NA NA ND	No. of Tests  Metir 0 0 0 15 15 15 15 15 Low Hill Range or Hill Value Vi Value Vi	Violation Yes/No nod 53 No	AR  Range Low Value  NA NA NA NA NA NA ND	LA Aution A	NA N	No. of Tests  0 0 0 0 17 17 17 17 17 17 17 17 17 17 NA Readiritigh Avegarate Value V	Violatic Yes/No No N	NA N	Value  NA NA NA NA ND	NA N	No. of Tests  0
Detected Compound  Synthetic Organic Compound  Perfluorobutanesulfonic Acid Perfluorohexane Sulfonic Acid Perfluorononanoic Acid Perfluorocanoic Acid Perfluorocane Sulfonic Acid Perfluorocane Sulfonic Acid Perfluorobutanesulfonic Acid Perfluorobutanesulfonic Acid Perfluorononanoic Acid Perfluorocane Sulfonic Acid Perfluorobutanesulfonic Acid Perfluorobutanesulfonic Acid Perfluorononanoic Acid	Likely Source  Dunds including Per- and Polyfluor  PFOA (or, PFOS) can get into drinking water through releases from fluoropolym manufacturing or processing facilities, wastewater treatment plants and landfills bunds including Per- and Polyfluor  PFOA (or, PFOS) can get into drinking water through releases from fluoropolymin manufacturing or processing facilities, wastewater treatment plants and landfills wastewater treatment plants and landfills  WATER  Likely Source  Likely Source  POUNDS including Per- and Polyfluor PFOA (or, PFOS) can get into drinking water through releases from fluoropolymer manufacturing or	MCL   SO   SO   SO   SO   SO   SO   SO   S	MCLG  N/a  n/a  n/a  n/a  n/a  n/a  n/a  n/a	Unit of Measure ances - A ug/L ug/L ug/L ug/L ug/L ug/L ug/L ug/L	Violation Ves/No nalysis No	Range Low Value Performan NA	tition A Reach High Value med I NA	BU rea 53 dings Avg. 1 Value Volue V	No. of Tests  Metricology  O O O O O O O O O O O O O O O O O O O	Violation Yes/No No N	AR  Distribution Range Name NAMA NAMA NAMA NAMA NAMA NAMA NAMA NAM	LA stition A see of Rea High Value  NA N	Irea 5/4 dings Avg. Value  NA NA NA NA NA ND	No. of Tests  0 0 0 0 17 17 17 17 17 17 17 17 17 NA a cof Readiriligh Avg	Violatic Yes/No No N	Rann Low Value  NA.	ution A High Value  NA NA NA NA NA ND	NA N	No. of Tests  0
Detected Compound  Synthetic Organic Compound  Perfluorobutanesulfonic Acid Perfluorononanoic Acid Perfluorononanoic Acid Perfluoroctanoic Acid Perfluoroctanoic Acid Perfluoroctanoic Acid Perfluoroctanoic Acid Perfluorononanoic Acid	Likely Source  Dunds including Per- and Polyfluor  PFOA (or, PFOS) can get into drinking water through releases from fluoropolym manufacturing or processing facilities, wastewater treatment plants and landfills bunds including Per- and Polyfluor  PFOA (or, PFOS) can get into drinking water through releases from fluoropolym manufacturing or processing facilities, wastewater treatment plants and landfills  WATER  Likely Source  Pounds including Per- and Polyfluor  PFOA (or, PFOS) can get into drinking water through releases from fluoropolymer manufacturing or processing facilities, wastewater treatment plants and landfills	MCL   SO   SO   SO   SO   SO   SO   SO   S	MCLG  MCLG  Substa  n/a  n/a  n/a  n/a  n/a  n/a  n/a  n	Unit of Measure  Inces - A  Ug/L  Ug	Violation Yes/No nalysis No	Range Low Value Performance NA	tition A Reaction A NA N	BU rea 53 dings dings NA ND	No. of Tests  Meth 0 0 0 0 15 15 15 15 15 15 15 16 No. of Appy 15 15 15 15 15 15 15 15 15 15 15 15 15	Violation Yes/No  No	ARD Distribution Low Value  7 NA NA NA NA NA ND	LA ution A ee of Ree High Value  NA.	Irea 54 dings Avg. Value  NA. NA NA NA NA NA ND	No. of Tests  0 0 0 1 17 17 17 17 17 17 17 18 1 Area NA NA NA NA	Violatic Yes/No No N	Particular of the control of the con	NA NA ND	NA N	No. of Tests  0
Detected Compound  Synthetic Organic Compound  Perfluorobutanesulfonic Acid Perfluorononanoic Acid Perfluoroctanoic Acid Perfluoroctanoic Acid Perfluoroctanoic Acid Perfluoroctanoic Acid Perfluoroctanoic Acid Perfluorobutanesulfonic Acid Perfluorononanoic Acid Perfluorononanoic Acid Perfluorononanoic Acid Perfluoroctanoic Acid	Likely Source  PFOA (or, PFOS) can get into drinking water through releases from fluoropolym manufacturing or processing facilities, wastewater treatment plants and landfills punds including Per- and Polyfluor water through releases from fluoropolym manufacturing or processing facilities, wastewater treatment plants and landfills water through releases from fluoropolym manufacturing or processing facilities, wastewater treatment plants and landfills  Likely Source  Likely Source  PFOA (or, PFOS) can get into drinking water through releases from fluoropolymer manufacturing or processing facilities, wastewater treatment plants and landfills procunds including Per- and Polyfluoropolymer manufacturing or processing facilities, wastewater treatment plants and landfills pounds including Per- and Polyfluoropolymer manufacturing or processing facilities, wastewater treatment plants and landfills	mcL    50	MCLG Substate n/a	Unit of Measure  Inces - A  ug/L  ug	Violation Yes/No nalysis No	Range Low Value Performance NA	ttion A e of Rea e of	BU rea 53 dings days, 1 NA NA NA NA NA NA NA NA NA ND	No. of Tests  Meth 0 0 0 0 15 15 15 15 15 15 15 15 15 15 15 15 15	Violation Yes/No No N	ARD Distribution Low Value  7 NA NA NA NA NA ND	LA ution A et al. (19 constitution of A et al	Irea 54 dings Avg. Value NA NA NA NA NA ND	No. of Tests  0 0 0 1 17 17 17 17 17 17 17 17 NA	Violatic Yes/No No N	Distribuna Rama Na Low Value  NAA NA	NA	NPA NA	No. of Tests  0
Synthetic Organic Compound  Synthetic Organic Compound  Perfluorobutanesulfonic Acid Perfluoronexane Sulfonic Acid Perfluoronexane Sulfonic Acid Perfluoronexane Sulfonate Synthetic Organic Compound  Perfluorobutanesulfonic Acid Perfluorohexane Sulfonic Acid Perfluoronexane Sulfonic Acid Perfluorohexane Sulfonic Acid Perfluoronexane Sulfonic Acid	Likely Source  PFOA (or, PFOS) can get into drinking water through releases from fluoropolym manufacturing or processing facilities, wastewater treatment plants and landfills punds including Per- and Polyfluor PFOA (or, PFOS) can get into drinking water through releases from fluoropolym manufacturing or processing facilities, wastewater treatment plants and landfills water through releases from fluoropolyment processing facilities, wastewater treatment plants and landfills processing facilities, wastewater through releases from fluoropolymer manufacturing or processing facilities, wastewater treatment plants and landfills pounds including Per- and Polyfluorpolymer manufacturing or processing facilities, wastewater treatment plants and landfills pounds including Per- and Polyfluorpolymer manufacturing per- and Polyfluorpolymer manufact	MCL   SO   SO   SO   SO   SO   SO   SO   S	MCLG  Substate  n/a n/a n/a n/a n/a n/a n/a n/a n/a n/	Unit of Measure ances - A ug/L ug/L ug/L ug/L ug/L ug/L ug/L ug/L	Violation Yes/No nalysis No	Range Low Value Performance NA	TRI  tition A e of Reae High NA NA NA NA NA ND ND ND ND 0.005 0.004  TR  64	BU rea 53 dings Avg. 1 NA NA NA NA NA NA ND	No. of Tests    Metro   0	Violation Yes/No No N	A R  Bang Low Value  NA NA NA NA NA NA ND	NO.	rea 5/2 dings Avg.  NA. NA. NA. NA. NA. ND. ND. ND. ND. ND. ND. ND. ND. ND. ND	No. of Tests  0 0 0 1 17 17 17 17 17 17 17 17 NA	Violatic Yes/No No N	NA N	NA N	NA N	No. of Tests  0
Detected Compound  Synthetic Organic Compound  Perfluorobutanesulfonic Acid Perfluorononanoic Acid Perfluorooctanoic Acid Perfluorooctanoic Acid Perfluorooctanoic Acid Perfluorooctanoic Acid Perfluorooctanoic Acid Perfluorononanoic Acid Perfluorononanoic Acid Perfluorononanoic Acid Perfluoronoctanoic Acid Perfluorooctanoic Acid	Likely Source  PFOA (or, PFOS) can get into drinking water through releases from fluoropolym manufacturing or processing facilities, wastewater treatment plants and landfills bunds including Per- and Polyfluo  PFOA (or, PFOS) can get into drinking water through releases from fluoropolymen manufacturing or processing facilities, wastewater treatment plants and landfills wastewater treatment plants and landfills wastewater treatment plants and landfills pounds including Per- and Polyfluo PFOA (or, PFOS) can get into drinking water through releases from fluoropolymer manufacturing or processing facilities, wastewater treatment plants and landfills pounds including Per- and Polyfluo PFOA (or, PFOS) can get into drinking water through releases from fluoropolymer manufacturing or processing facilities, watewater processing facilities, watewater	mcL  roalkyl i  50 50 50 50 50 50 50 50 50 50 50 50 50	MCLG  MCLG  N/a  N/a  N/a  N/a  N/a  N/a  N/a  N/	Unit of Measure  ances - A  ug/L	Violation Yes/No nalysis No	Range Low Value Performance NA	ttion A e of Rea e of Rea High Value  MA NA NA NA NA NA NO ND	BU rea 53 dings Avg. 1 Value Value NA NA NA NA NA NA NA NA NA ND	No. of Tests    Metro   0	Violation Yes/No No N	A RI  Banga Low Value  7 NA N	LA attion A e e of Ree High Value  NA N	Irea 54 dings Avg. Value  NA. NA. NA. NA. NA. ND. ND. ND. ND. ND. ND. ND. ND. ND. ND	No. of Tests  0 0 0 0 17 17 17 17 17 17 17 17 NA	Violatic Yes/No No N	Distrib Ran Ran Low Value NA NA NA NA NA NA ND	NA N	Area 57 adings Avg. IValue  NA NA NA NA NA ND	No. of Tests  0 0 0 0 0 3 3 3 3 3 3 3 3 No. of e Tests

### 2019 Nitrosamine Test Results for Distribution Area 12\*

Two wells, located in Distribution Area 12, have nitrosamines. Currently granular activated carbon (GAC) treatment is being used at these wells for nitrosamine removal. Nitrosamines can be formed as a byproduct of the disinfection of drinking water or found as a contaminant in drinking water from manufacturing processes such as for rubber and latex products. Additionally, nitrosamines are found in tobacco smoke, cosmetics and food products such as cured meats and fish, beer and smoked products, and they also form in the body from the nitrosation of dietary amines. EPA has classified several nitrosamines as probable human carcinogens, but has not set an MCL. The nitrosamines were measured at extremely low levels, in parts per trillion or ppt. A summary of the 2019 test results for Distribution Area 12 is shown in the chart below.

Detected Nitrosamine Compounds N-Nitrosomorpholine	Unit of Measure ppt	Low Value ND	High Value 3.10	Average Value ND	No. of Tests
* Please see map on pages 42 and 43 for the locati	on of Distribution Ar	rea 12			

### 2019 Propane Test Results for Distribution Area 23\*

One well in Distribution Area 23 has concentrations of propane. The propane results ranged from non-detect (ND) or no propane found to 11.0 ppb. Currently granular activated carbon (GAC) treatment is being used at this well for propane removal. Propane, normally a gas, can be compressed to a liquid, and is the main component of liquefied petroleum gas (LPG). Commonly used as a fuel, it is also used to manufacture other chemicals, as a refrigerant, solvent and aerosol propellant. Propane in drinking water has no health effects. The state defines propane as an unregulated organic compound and assigns an MCL of 50 ppb.

Detected Compounds Propane	Unit of Measure ppb	Low Value ND	High Value	Average Value 1.45	No. of Tests	
* Please see map on pages 42 o	and 43 for the locat	ion of Distribution A	1rea 23			

### 2019 AOP Byproduct Test Results for Commercial Blvd - Distribution Area 12\*

At one well located in Distribution Area 12 the Suffolk County Water Authority utilizes an AOP (Advanced Oxidation Process) to treat for an emerging contaminant, 1,4-Dioxane. The New York State Department of Health required the SCWA to perform additional testing for specific Aldehydes and Carboxylic Acids. These compound are potential by-products of the treatment process and are indicators of the effectiveness of the AOP system. The table below shows any positive detects.

Detected Carboxylic Acid Compounds	Unit of Measure	Low Value	High Value	Average Value	No. of Tests
Formic Acid	ppb	ND	23.0	11.3	4

<sup>\*</sup> Please see map on pages 42 and 43 for the location of Distribution Area 12

### Pharmaceuticals and Personal Care Products (PPCPs) Monitoring (Continued)

PPCPs are a diverse collection of thousands of chemical substances, including prescription and over the counter therapeutic drugs, veterinary drugs, fragrances, cosmetics, lotions such as sunscreen and insect repellents, diagnostic agents and vitamins. PPCPs from bodily excretion, bathing, and disposal of unwanted medications to septic systems, sewers or trash have the potential to enter our drinking water. Information on how to properly dispose of unwanted pharmaceuticals can be found at <a href="https://www.epa.gov/ppcp">www.epa.gov/ppcp</a>.

The detection and quantification of these chemicals has only recently been possible due to advances in laboratory testing technology. Presently the EPA has no health standards or guidelines for PPCPs in drinking water and does not require testing. In 2019 all of our wells were tested for 41 PPCPs, Butalbital, Carbamazepine, Dilantin, Gemfibrozil, Ibuprofen, Meprobamate, Phenobarbital, 5-(4-Hydroxyphenyl)-5-Phenylhydantoin, Lamotrigine, Imidacloprid, Primidone, and Sulfamethoxazole were detected. The concentrations found are at levels far below medical doses, and have no known health effects.

Wherever possible, we are using granular activated carbon filtration and blending wells to remove these trace levels from the water we provide to you. Information on these pharmaceutical drugs and the results for each distribution area can be found in the tables below and on pages 16-18.

vater we provide to yo he tables below and o	ou. Information on these n pages 16-18.	pha	rmac	eutical	drug	s and	the 1	esul	ts fo	or eacl	h dis	tribu	tior	n area	a can	be f	ound	in	
	WATER (	<b>QU</b> A	ALI	TY I	BY D	IST	ΓRII	BU'	ΓI	ON A	RI	EA							
					I	Distrib	ution A	rea 1		D	istribu	ıtion A	rea 4			Distrik	ution	Area 5	
etected Compound	Likely Source	MCL	MCLG	Unit of Measure	Violation Yes/No		e of Read High Value	Avg. N	lo. of ests	Violation Yes/No	Range Low Value	of Read High Value	Avg.	No. of Tests	Violation Yes/No		ge of Rea High Value	Avg.	
Synthetic Organic Compound	ds including Pesticides and Pha	rmace	utical	S															
uprofen nidacloprid amotrigine	Used for the treatment of pain Anticonvulsant, mood stabilizing drug Antiepileptic drug Lipid lowering drug Used for determining drug levels in the body Anti-inflammatory drug Used as a pesticide Pharmaceutical anticonvulsant drug	50 50 50 50 50 50 50 50	n/a n/a n/a n/a n/a n/a n/a n/a	ug/L ug/L ug/L ug/L ug/L ug/L ug/L	No N	ND ND ND ND ND ND ND	ND 0.08 ND 0.24 ND ND ND	ND :	250 250 250 250 250 250 250 250	No No No No No No No	ND ND ND ND ND ND ND	ND ND ND ND ND ND ND ND	ND ND ND ND ND ND ND ND	9 9 9 9 9 9	No No No No No No	ND ND ND ND ND ND ND	ND ND ND ND ND ND ND	ND ND ND ND ND ND ND	
Meprobamate Phenobarbital Primidone Julfamethoxazole	Antianxiety drug Anticonvulsant, mood stabilizing drug Pharmaceutical anticonvulsant drug Antibiotic	50 50 50 50	n/a n/a n/a n/a	ug/L ug/L ug/L ug/L	No No No No	ND ND ND ND	0.14 0.13	ND :	250 250 250 250	No No No	ND ND ND ND	ND ND ND	ND ND ND ND	9 9 9 9	No No No	ND ND ND ND	ND ND ND ND	ND ND ND ND	-
	WATER (	QU.	ALI	TY I	3Y I	OIST	ΓRI	BU'	TI	ON A	RI	ΞA							
						Distrib	ution A	rea 6			Distrib	ution A	rea 7	7		Distril	oution	Area 8	
etected Compound	Likely Source	MCL	MCLG	Unit of Measure	Violation Yes/No			lings Avg. N Value 1		Violation Yes/No			Avg.	No. of Tests	Violation		ge of Re High Value	Avg.	
Synthetic Organic Compoun	ds including Pesticides and Pha	rmac	eutical	s															
sutalbital Carbamazepine Jilantin Semfibrozil -(4-Hydroxyphenyl)-5-Phenylhydantoin suprofen midacloprid amotrigine leprobamate thenobarbital trimidone sulfamethoxazole	Used for the treatment of pain Anticonvulsant, mood stabilizing drug Antiepileptic drug Lipid lowering drug Used for determining drug levels in the body Anti-inflammatory drug Used as a pesticide Pharmaceutical anticonvulsant drug Antianxiety drug Anticonvulsant mood stabilizing drug Pharmaceutical anticonvulsant drug Anticonvulsant drug Antibiotic	50 50 50 50 50 50 50 50 50 50 50 50	n/a	ug/L ug/L ug/L ug/L ug/L ug/L ug/L ug/L ug/L ug/L ug/L ug/L	No No No No No No No No No No No No No N	ND ND ND ND ND ND ND ND ND ND ND ND	ND ND ND ND ND ND ND ND ND ND ND	ND ND ND ND ND ND ND ND ND ND ND	42 42 42 42 42 42 42 42 42 42 42 42 42	No No No No No No No No No No No No	ND ND ND ND ND ND ND ND ND ND ND	ND ND ND ND ND ND ND ND ND ND ND	ND ND ND ND ND ND ND ND ND ND ND	3 3 3 3 3 3 3 3 3 3 3	No No No No No No No No No No No	ND ND ND ND ND ND ND ND ND ND ND ND	ND ND ND ND ND ND ND ND ND ND ND ND	ND ND ND ND ND ND ND ND ND ND ND	
	WATER (	QU.	AL]	ITY I	BY I	DIS'	ΓRI	BU'	TI	ON A	ARI	EA							
						Distrib	ution A	rea 9		D	istrib	ution A	rea 1	0		Distrik	oution .	Area 1	1
etected Compound	Likely Source	MCL	MCLG	Unit of Measure	Violation Yes/No		je of Read High Value	Avg. I	No. of Tests	Violation Yes/No		e of Rea High Value	Avg.	No. of Tests	Violatio Yes/No				
Synthetic Organic Compoun	nds including Pesticides and Pha	rmac	eutica	ls															
Butalbital Carbamazepine Dilantin Gemfibrozil G-(4-Hydroxyphenyl)-5-Phenylhydantoir butrofen midacloprid	Used for the treatment of pain Anticonvulsant, mood stabilizing drug Antiepileptic drug Lipid lowering drug Used for determining drug levels in the body Anti-inflammatory drug Used as a pesticide	50 50 50 50 50 50 50	n/a n/a n/a n/a n/a n/a n/a	ug/L ug/L ug/L ug/L ug/L ug/L	No No No No No No	ND ND ND ND ND ND	ND ND ND ND ND ND	ND ND ND ND ND ND	19 19 19 19 19 19	No No No No No No	ND ND ND ND ND ND	ND ND ND ND ND ND	ND ND ND ND ND ND	34 34 34 34 34 34 34	No No No No No No	ND ND ND ND ND ND	ND ND ND ND ND ND	ND ND ND ND ND ND	4
Lamotrigine Meprobamate	Pharmaceutical anticonvulsant drug Antianxiety drug	50 50	n/a n/a	ug/L ug/L	No No	ND ND	ND ND	ND ND	19 19	No No	ND ND	ND ND	ND ND	34 34	No No	ND ND	ND 0.08	ND ND	

No

ND

No

n/a

n/a

ug/

Anticonvulsant, mood stabilizing drug
Pharmaceutical anticonvulsant drug

Phenobarbital

Primidone

# Pharmaceuticals and Personal Care Products (PPCPs) Monitoring (Continued)

	WATER (	QU.	ALI	TY I	BY D	IST	ΓRI	BU	TI	ON A	ARI	EA							
					D	istribu	ition A	rea 12	2	[	Distrib	ution A	rea 1	1		Distribu	ıtion A	rea 15	
Detected Compound	Likely Source	MCL	MCLG	Unit of Measure	Violation Yes/No		e of Rea High Value		No. of Tests	Violation Yes/No		<u>je of Rea</u> High Value	Avg.	No. of Tests	Violation Yes/No		e of Rea High Value	dings Avg. I Value	
Synthetic Organic Compoun	ds including Pesticides and Pha	rmace	eutical	s															
Butalbital	Used for the treatment of pain	50	n/a	ug/L	No	ND	0.10	ND	272	No	ND	ND	ND	14	No	ND	ND	ND	171
Carbamazepine	Anticonvulsant, mood stabilizing drug	50	n/a	ug/L	No	ND	0.58	ND	272	No	ND	ND	ND	14	. No	ND	0.05	ND	171
Dilantin Gemfibrozil	Antiepileptic drug Lipid lowering drug	50 50	n/a n/a	ug/L ug/L	No No	ND ND	0.06	ND ND	272 272	No No	ND ND	ND ND	ND ND	14 14	No No	ND ND	ND ND	ND ND	171 171
5-(4-Hydroxyphenyl)-5-Phenylhydantoin	Used for determining drug levels in the body	50	n/a	ug/L	No	ND	ND	ND	272	_No_	ND	ND	ND	14	. No	ND	ND	ND	171
Ibuprofen Imidacloprid	Anti-inflammatory drug Used as a pesticide	50 50	n/a n/a	ug/L ug/L	No No	ND ND	0.28 0.08	ND ND	272 272	No No	ND ND	ND ND	ND ND	14 14	No No	ND ND	ND ND	ND ND	171 171
Lamotrigine	Pharmaceutical anticonvulsant drug	50	n/a	ug/L	No	ND	1.63	ND	272	_No_	ND	ND	ND	14	. No	ND	ND	ND	171
Meprobamate Phenobarbital	Antianxiety drug Anticonvulsant, mood stabilizing drug	50 50	n/a n/a	ug/L ug/L	No No	ND ND	0.07 ND	ND ND	272 272	No No	ND ND	ND ND	ND ND	14 14	No No	ND ND	0.06 0.07	ND ND	171 171
Primidone	Pharmaceutical anticonvulsant drug	50	n/a	ug/L ug/L	_No_	ND	0.07	ND	272	_No_	ND	ND	ND	14	. No	ND	ND	ND	171
Sulfamethoxazole	Antibiotic	50	n/a	ug/L	No	ND	0.29	ND	272	No	ND	ND	ND	14	No	ND	ND	ND	171
	WATER (	QU	ALI	TY I	BY D	IST	ΓRI	BU	TI	ON A	AR	EA							
					D	istribu	ition A	rea 20			Distrib	ution A	rea 2	3		Distribu	ıtion A	rea 26	
Detected Compound	Likely Source	MCL	MCLG	Unit of	Violation	Low	e of Rea High	Avg.	No. of	Violation	Low	<u>e of Rea</u> High	Avg.		Violation	Low	e of Rea High	Avg. I	No. of
				Measure	Yes/No	Value	Value	Value	Tests	Yes/No	Value	Value	Value	Tests	Yes/No	Value	Value	Value '	Tests
Synthetic Organic Compoun	ds including Pesticides and Pha	rmace	utical	S															
Butalbital	Used for the treatment of pain	50	n/a	ug/L	_No	ND	ND	ND	82	_No_	ND	ND	ND	137	. <u>No</u>	ND	ND	ND	35
Carbamazepine Dilantin	Anticonvulsant, mood stabilizing drug Antiepileptic drug	50 50	n/a n/a	ug/L ug/L	No No	ND ND	0.06 ND	ND ND	82 82	No No	ND ND	ND ND	ND ND	137 137	No No	ND ND	ND ND	ND ND	35 35
Gemfibrozil	Lipid lowering drug	50	n/a	ug/L	No	ND	0.14	ND	82	_No_	ND	ND	ND	137	. No	ND	ND	ND	35
5-(4-Hydroxyphenyl)-5-Phenylhydantoin Ibuprofen	Used for determining drug levels in the body Anti-inflammatory drug	50 50	n/a n/a	ug/L ug/L	No No	ND ND	ND ND	ND ND	82 82	No No	ND ND	ND ND	ND ND	137 137	No No	ND ND	ND ND	ND ND	35 35
Imidacloprid	Used as a pesticide	50	n/a	ug/L	No	ND	ND	ND	82	_No_	ND	0.14	ND	137	No_	ND	ND	ND	35
Lamotrigine Meprobamate	Pharmaceutical anticonvulsant drug Antianxiety drug	50 50	n/a n/a	ug/L ug/L	No No	ND ND	ND ND	ND ND	82 82	No No	ND ND	ND ND	ND ND	137 137	No No	ND ND	ND ND	ND ND	35 35
Phenobarbital	Anticonvulsant, mood stabilizing drug	50	n/a	ug/L ug/L	No	ND	ND	ND	82	_No_	ND	ND	ND	137	No	ND	ND	ND	35
Primidone Sulfamethoxazole	Pharmaceutical anticonvulsant drug Antibiotic	50 50	n/a n/a	ug/L ug/L	No No	ND ND	ND 0.10	ND ND	82 82	No No	ND ND	ND ND	ND ND	137 137	No No	ND ND	ND ND	ND ND	35 35
Detected Compound							ution A	rea 3	)	I		ution /		2	I	Distrib	ution A	rea 34	
<del>Detected Compound</del>	Likely Source	MCL	MCLG	Unit of Measure	Violation Yes/No		High Value	Avg. Value	No. of Tests	Violation Yes/No		ge of Re High Value	Avg.	No. of Tests	Violation Yes/No		<u>e of Rea</u> High Value	Avg.	No. of Tests
	Likely Source			Measure		Low	High				Low	High	Avg.			1 Low	High	Avg.	
Synthetic Organic Compour	nds including Pesticides and Pha	ırmacı	eutical	Measure S	Yes/No	Low Value	High Value	Value	Tests	Yes/No	Value	High Value	Avg. Value		Yes/No	1 Low Value	High Value	Avg. Value	
Synthetic Organic Compour  Butalbital Carbamazepine	Used for the treatment of pain Anticonvulsant, mood stabilizing drug	50 50	eutical n/a n/a	Measure s ug/L ug/L	Yes/No No	Value  ND ND	High Value ND ND	ND ND	120 120	Yes/No No	ND ND	High Value ND ND	Avg. Value	Tests 5 5	Yes/No No	ND ND	High Value ND ND	Avg. Value	Tests 6 6
Synthetic Organic Compour  Butalbital Carbamazepine Dilantin	Used for the treatment of pain Anticonvulsant, mood stabilizing drug Antiepileptic drug	50 50 50 50	n/a n/a n/a	Measure  ug/L ug/L ug/L	Yes/No	Low Value	High Value ND	Value	Tests	Yes/No	Value	High Value ND	Avg. Value	Tests 5	Yes/No	Value	High Value ND	Avg. Value	Tests 6
Synthetic Organic Compour Butalbital Carbamazepine Dilantin Gemfibrozil 5-(4-Hydroxyphenyl)-5-Phenylhydantoi	Used for the treatment of pain Anticonvulsant, mood stabilizing drug Antiepileptic drug Lipid lowering drug Used for determining drug levels in the body	50 50 50 50 50 50	n/a n/a n/a n/a n/a n/a	Measure  ug/L ug/L ug/L ug/L ug/L ug/L ug/L	No No No No No No	ND ND ND ND ND ND	ND ND ND ND ND ND	ND ND ND ND ND	120 120 120 120 120 120	Yes/No  No No No No No	ND ND ND ND ND	ND ND ND ND ND ND	ND ND ND ND ND ND	5 5 5 5	No No No No No	ND ND ND ND ND	ND ND ND ND ND ND	ND ND ND ND ND ND ND	6 6 6 6 6
Synthetic Organic Compour Butalbital Carbamazepine Dilantin Gemfibrozil	Used for the treatment of pain Anticonvulsant, mood stabilizing drug Antiepileptic drug Lipid lowering drug	50 50 50 50 50 50 50 50	n/a n/a n/a n/a	Measure  ug/L ug/L ug/L ug/L	No N	ND N	ND ND ND ND ND ND ND ND	ND ND ND ND ND ND ND	120 120 120 120 120 120 120 120	Yes/No  No	ND ND ND ND ND ND ND ND	ND ND ND ND ND ND ND ND	ND N	5 5 5 5 5 5	Yes/No  No No No No	ND ND ND ND	ND ND ND ND ND	Avg. Value	6 6 6 6
Synthetic Organic Compour  Butalbital Carbamazepine Dilantin Gemfibrozil 5-(4-Hydroxyphenyl)-5-Phenylhydantoil Ibuprofen Imidacloprid Lamotrigine	Used for the treatment of pain Anticonvulsant, mood stabilizing drug Antiepileptic drug Lipid lowering drug Used for determining drug levels in the body Anti-inflammatory drug Used as a pesticide Pharmaceutical anticonvulsant drug	50 50 50 50 50 50 50 50 50	n/a n/a n/a n/a n/a n/a n/a n/a	Measure  ug/L ug/L ug/L ug/L ug/L ug/L ug/L ug/	Yes/No  No	ND N	ND ND ND ND ND ND ND ND ND ND ND	ND ND ND ND ND ND ND ND	120 120 120 120 120 120 120 120 120	Yes/No  No	ND ND ND ND ND ND ND ND ND ND	ND ND ND ND ND ND ND ND ND	ND ND ND ND ND ND ND ND ND	5 5 5 5 5 5 5	Yes/No No N	ND ND ND ND ND ND ND ND ND	ND ND ND ND ND ND ND ND ND	ND N	6 6 6 6 6 6 6
Synthetic Organic Compour Butalbital Carbamazepine Dilantin Gemfibrozil 5-(4-Hydroxyphenyl)-5-Phenylhydantoil buprofen Imidacloprid Lamotrigine Meprobamate Phenobarbital	Used for the treatment of pain Anticonvulsant, mood stabilizing drug Antiepileptic drug Lipid lowering drug Used for determining drug levels in the body Anti-inflammatory drug Used as a pesticide Pharmaceutical anticonvulsant drug Antianxiety drug Anticonvulsant, mood stabilizing drug	50 50 50 50 50 50 50 50 50 50 50	n/a n/a n/a n/a n/a n/a n/a n/a	Measure  ug/L ug/L ug/L ug/L ug/L ug/L ug/L ug/	Yes/No  No	ND N	ND ND ND ND ND ND ND ND ND ND ND ND ND N	ND ND ND ND ND ND ND ND ND ND	120 120 120 120 120 120 120 120 120 120	No	ND ND ND ND ND ND ND ND ND ND ND ND	ND ND ND ND ND ND ND ND ND ND ND ND ND	Avg. Value  ND	5 5 5 5 5 5 5 5 5 5	No No No No No No No No No No No No	ND N	ND ND ND ND ND ND ND ND ND ND ND ND	ND ND ND ND ND ND ND ND ND ND ND ND ND N	6 6 6 6 6 6 6 6 6
Synthetic Organic Compour Butalbital Carbamazepine Dilantin Gemfibrozil 5-(4-Hydroxyphenyl)-5-Phenylhydantoi lbuprofen Imidacloprid Lamotrigine Meprobamate	Used for the treatment of pain Anticonvulsant, mood stabilizing drug Antiepileptic drug Lipid lowering drug Used for determining drug levels in the body Anti-inflammatory drug Used as a pesticide Pharmaceutical anticonvulsant drug Antianxiety drug	50 50 50 50 50 50 50 50 50	n/a	Measure  ug/L ug/L ug/L ug/L ug/L ug/L ug/L ug/	No	ND ND ND ND ND ND ND ND ND ND	ND ND ND ND ND ND ND ND ND ND ND ND	ND ND ND ND ND ND ND ND ND	120 120 120 120 120 120 120 120 120 120	Yes/No  No	ND ND ND ND ND ND ND ND ND ND ND	ND ND ND ND ND ND ND ND ND ND ND	ND ND ND ND ND ND ND ND ND ND	5 5 5 5 5 5 5 5 5	No	ND N	ND ND ND ND ND ND ND ND ND ND	ND ND ND ND ND ND ND ND ND ND ND ND ND	6 6 6 6 6 6 6 6
Synthetic Organic Compour  Butalbital Carbamazepine Dilantin Gemfibrozii Jefu-Hydroxyphenyl)-5-Phenylhydantoi Ibuprofen Imidacloprid Lamotrigine Meprobamate Phenobarbital Primidone	Used for the treatment of pain Anticonvulsant, mood stabilizing drug Antiepileptic drug Lipid lowering drug Used for determining drug levels in the body Anti-inflammatory drug Used as a pesticide Pharmaceutical anticonvulsant drug Antianxiety drug Anticonvulsant, mood stabilizing drug Pharmaceutical anticonvulsant drug	50 50 50 50 50 50 50 50 50 50 50 50 50 5	n/a	Measure    Ug/L   Ug/L	No N	ND N	ND N	ND N	120 120 120 120 120 120 120 120 120 120	NoNoNoNoNoNoNoNo.	ND N	ND N	Avg. Value  ND N	5 5 5 5 5 5 5 5 5 5 5 5 5 5 5 5 5 5 5	Yes/No No N	ND N	ND N	ND N	6 6 6 6 6 6 6 6 6 6
Synthetic Organic Compour  Butalbital Carbamazepine Dilantin Gemfibrozii Jefu-Hydroxyphenyl)-5-Phenylhydantoi Ibuprofen Imidacloprid Lamotrigine Meprobamate Phenobarbital Primidone	Used for the treatment of pain Anticonvulsant, mood stabilizing drug Antiepileptic drug Lipid lowering drug Used for determining drug levels in the body Anti-inflammatory drug Used as a pesticide Pharmaceutical anticonvulsant drug Antianxiety drug Anticonvulsant, mood stabilizing drug Pharmaceutical anticonvulsant drug Antibiotic	50 50 50 50 50 50 50 50 50 50 50 50 50 5	n/a	Measure    Ug/L   Ug/L	No N	ND N	ND N	ND N	120 120 120 120 120 120 120 120 120 120	No N	ND N	ND N	Avg. Value  ND N	5 5 5 5 5 5 5 5 5 5 5 5 5 5 5 5 5 5 5	Yes/No No N	ND N	High Value  ND	ND N	6 6 6 6 6 6 6 6 6 6 No. of
Synthetic Organic Compour  Butalbital Carbamazepine Dilantin Gemfibrozil 5-(4-Hydroxyphenyl)-5-Phenylhydantoi Ibuprofen Imidacloprid Lamotrigine Meprobamate Phenobarbital Primidone Sulfamethoxazole  Detected Compound	Used for the treatment of pain Anticonvulsant, mood stabilizing drug. Antiepileptic drug. Lipid lowering drug Used for determining drug levels in the body Anti-inflammatory drug Used as a pesticide Pharmaceutical anticonvulsant drug Anticonvulsant, mood stabilizing drug Pharmaceutical anticonvulsant drug Antibiotic  WATER	50 50 50 50 50 50 50 50 50 50 50 50	n/a	Measure  ug/L ug/L ug/L ug/L ug/L ug/L ug/L ug/	No N	ND N	ND N	ND N	120 120 120 120 120 120 120 120 120 120	No N	ND N	ND N	Avg. Value  ND N	5 5 5 5 5 5 5 5 5 5 5 5 5 5 5 5 5 5 5	Yes/No  No	ND N	High Value  ND	ND N	6 6 6 6 6 6 6 6 6 6 No. of
Synthetic Organic Compour  Butalbital Carbamazepine Dilantin Gemfibrozil 5-(4-Hydroxyphenyl)-5-Phenylhydantoi Ibuprofen Imidacloprid Lamotrigine Meprobamate Phenobarbital Primidone Sulfamethoxazole  Detected Compound	Used for the treatment of pain Anticonvulsant, mood stabilizing drug Antiepileptic drug Lipid lowering drug Used for determining drug levels in the body Anti-inflammatory drug Used as a pesticide Pharmaceutical anticonvulsant drug Antianxiety drug Anticonvulsant, mood stabilizing drug Pharmaceutical anticonvulsant drug Antibiotic  WATER  Likely Source  ds including Pesticides and Pha	50 50 50 50 50 50 50 50 50 50 50 50	n/a	Measure  ug/L ug/L ug/L ug/L ug/L ug/L ug/L ug/	No N	ND N	ND N	ND N	120 120 120 120 120 120 120 120 120 120	No N	ND N	ND N	Avg. Value  ND N	5 5 5 5 5 5 5 5 5 5 5 5 5 5 5 5 5 5 5	Yes/No  No	ND N	High Value  ND	ND N	6 6 6 6 6 6 6 6 6 6 No. of
Synthetic Organic Compour Butalbital Carbamazepine Dilantin Gemfibrozil 5-(4-Hydroxyphenyl)-5-Phenylhydantoi Ibuprofen Imidacloprid Lamotrigine Meprobamate Phenobarbital Primidone Sulfamethoxazole  Detected Compound  Synthetic Organic Compoun Butalbital Carbamazepine	Used for the treatment of pain Anticonvulsant, mood stabilizing drug Antiepileptic drug Lipid lowering drug Used for determining drug levels in the body Anti-inflammatory drug Used as a pesticide Pharmaceutical anticonvulsant drug Anticonvulsant, mood stabilizing drug Pharmaceutical anticonvulsant drug Antibiotic  WATER  Likely Source  ds including Pesticides and Pha Used for the treatment of pain Anticonvulsant, mood stabilizing drug	50. 50. 50. 50. 50. 50. 50. 50. 50. 50.	n/a	Measure  ug/L ug/L ug/L ug/L ug/L ug/L ug/L ug/	Ves/No  No	ND N	ND N	ND N	120 120 120 120 120 120 120 120 120 120	Yes/No  No Vo No	ND Low Value  ND N	ND N	Avg. Value  ND.	5.5.5.5.5.5.5.5.5.5.7.7.7	Yes/No  No Violation Yes/No  No	ND Low Value  ND N	ND N	ND N	6 6 6 6 6 6 6 6 6 7 Tests
Synthetic Organic Compour  Butalbital Carbamazepine Dilantin Gemfibrozil 5-(4-Hydroxyphenyl)-5-Phenylhydantoi Ibuprofen Imidacloprid Lamotrigine Meprobamate Phenobarbital Primidone Sulfamethoxazole  Detected Compound  Synthetic Organic Compoun  Butalbital	Used for the treatment of pain Anticonvulsant, mood stabilizing drug Antiepileptic drug Lipid lowering drug Used for determining drug levels in the body Anti-inflammatory drug Used as a pesticide Pharmaceutical anticonvulsant drug Anticonvulsant, mood stabilizing drug Pharmaceutical anticonvulsant drug Antibiotic  WATER  Likely Source  ds including Pesticides and Pha Used for the treatment of pain	50 50 50 MCL	n/a	Measure  ug/L ug/L ug/L ug/L ug/L ug/L ug/L ug/	Ves/No  No	ND N	ND N	ND N	120 120 120 120 120 120 120 120 120 120	Yes/No  No Vo Violation Yes/No	ND Low Value  ND N	ND N	Avg.  ND	5.5.5.5.5.5.5.5.5.5.5.5.7.5.5.7.5.5.7.5.5.7.5.5.7.5.5.7.5.5.7.5.5.7.5.5.7.5.5.7.5.5.7.5.5.7.5.5.7.5.5.7.5.7.5.7.5.7.5.7.5.7.5.7.5.7.5.7.5.7.5.7.5.7.5.7.5.7.5.7.5.5.7.5	Ves/No  No Violatior Yes/No	ND Low Value  ND N	ND N	ND N	6 6 6 6 6 6 6 6 6 7 Tests
Synthetic Organic Compour Butalbital Carbamazepine Dilantin Gemfibrozii 5-(4-Hydroxyphenyl)-5-Phenylhydantoi Ibuprofen Imidacloprid Lamotrigine Meprobamate Phenobarbital Primidone Sulfamethoxazole  Detected Compound  Synthetic Organic Compoun Butalbital Carbamazepine Dilantin Gemfibrozii 5-(4-Hydroxyphenyl)-5-Phenylhydantoir 5-(4-Hydroxyphenyl)-5-Phenylhydantoir	Used for the treatment of pain Anticonvulsant, mood stabilizing drug Lipid lowering drug Used for determining drug levels in the body Anti-pilammatory drug Used for determining drug levels in the body Anti-inflammatory drug Used as a pesticide Pharmaceutical anticonvulsant drug Anticonvulsant, mood stabilizing drug Pharmaceutical anticonvulsant drug Antibiotic  WATER  Likely Source  Likely Source  Used for the treatment of pain Anticonvulsant, mood stabilizing drug Lyad for the treatment of pain Anticonvulsant, mood stabilizing drug Antiepileptic drug Lipid lowering drug Used for determining drug levels in the body	50 50 50 50 50 50 50 50 50 50 50 50 50 5	mia nia nia nia nia nia nia nia nia nia n	Measure  ug/L ug/L ug/L ug/L ug/L ug/L ug/L ug/	Ves/No  No	ND N	ND N	ND N	120 120 120 120 120 120 120 120 120 120	Ves/No  No	ND Low Value  ND N	ND.	Avg. ND. ND. ND. ND. ND. ND. ND. ND. ND. ND	5.5.5.5.5.5.5.5.5.5.5.7.7.7.7.7.7.7.7.7	Violatior Yes/No	ND Low Value  ND N	ND N	ND N	6 6 6 6 6 6 6 6 6 5 5 5 5 5 5 5 5 5 5 5
Synthetic Organic Compour Butalbital Carbamazepine Dilantin Gemfibrozil 5-(4-Hydroxyphenyl)-5-Phenylhydantoi Ibuprofen Imidacloprid Lamotrigine Meprobamate Phenobarbital Primidone Sulfamethoxazole  Detected Compound  Synthetic Organic Compoun Butalbital Carbamazepine Dilantin Gemfibrozil	Used for the treatment of pain Anticonvulsant, mood stabilizing drug Antiepileptic drug Lipid lowering drug Used for determining drug levels in the body Anti-inflammatory drug Used as a pesticide Pharmaceutical anticonvulsant drug Anticonvulsant, mood stabilizing drug Antibiotic  WATER  Likely Source  Likely Source  Used for the treatment of pain Anticonvulsant, mood stabilizing drug Anticonvulsant, mood stabilizing drug Antipid lowering drug Antiepileptic drug Lipid lowering drug	50 50 50 50 50 50 50 50 50 50 50 50 50 5	n/a	Measure  ug/L ug/L ug/L ug/L ug/L ug/L ug/L ug/	Ves/No  No	ND N	ND N	ND N	120 120 120 120 120 120 120 120 120 120	Ves/No  No	ND Low Value  ND N	ND N	ND N	5.5.5.5.5.5.5.5.5.5.5.7.7.7.7.7.7.7.7.7	Ves/No  No	ND Low Value  ND N	ND N	ND N	6 6 6 6 6 6 6 6 5 5 5 5 5 5 5 5 5 5 5 5
Synthetic Organic Compour Butalbital Carbamazepine Dilantin Gemfibrozii Jeurofen Imidacloprid Lamotrigine Meprobamate Phenobarbital Primidone Sulfamethoxazole  Detected Compound  Synthetic Organic Compoun Butalbital Carbamazepine Dilantin Gemfibrozii Gemfibrozii Jeurofen Imidacloprid Lamotrigine	Used for the treatment of pain Anticonvulsant, mood stabilizing drug Antiepileptic drug Lipid lowering drug Used for tetermining drug levels in the body Anti-inflammatory drug Used as a pesticide Pharmaceutical anticonvulsant drug Antianxiety drug Anticonvulsant, mood stabilizing drug Pharmaceutical anticonvulsant drug Antibiotic  Likely Source  Likely Source  Used for the treatment of pain Anticonvulsant, mood stabilizing drug Antiepileptic drug Lipid lowering drug Used for determining drug levels in the body Anti-inflammatory drug Used as a pesticide Pharmaceutical anticonvulsant drug Used as a pesticide	500 500 500 500 500 500 500 500 500 500	mia nia nia nia nia nia nia nia nia nia n	Measure  ug/L ug/L ug/L ug/L ug/L ug/L ug/L ug/	Ves/No  No	ND.	ND N	ND N	120 120 120 120 120 120 120 120 120 120	Ves/No  No	ND Low Value  ND N	ND.	ND N	7 7 7 7 7 7 7 7 7 7 7 7 7 7 7 7 7 7 7	Ves/No  No	ND Low Value  ND N	ND N	ND N	6 6 6 6 6 6 6 6 6 5 5 5 5 5 5 5 5 5 5 5
Synthetic Organic Compour Butalbital Carbamazepine Dilantin Gemfibrozil 5-(4-Hydroxyphenyl)-5-Phenylhydantoiı Ibuprofen Imidacloprid Lamotrigine Meprobamate Phenobarbital Primidone Sulfamethoxazole  Detected Compound  Synthetic Organic Compoun Butalbital Carbamazepine Dilantin Gemfibrozil 5-(4-Hydroxyphenyl)-5-Phenylhydantoin Ibuprofen Imidacloprid Lamotrigine Meprobamate Phenobarbital	Used for the treatment of pain Anticonvulsant, mood stabilizing drug Antiepileptic drug Lipid lowering drug Used for determining drug levels in the body Anti-inflammatory drug Used as a pesticide Pharmaceutical anticonvulsant drug Anticonvulsant, mood stabilizing drug Anticonvulsant, mood stabilizing drug Antibiotic  WATER  Likely Source  Likely Source  Likely Source  Used for the treatment of pain Anticonvulsant, mood stabilizing drug Antiepileptic drug Lipid lowering drug Used for determining drug levels in the body Anti-inflammatory drug Used for determining drug levels in the body Anti-inflammatory drug Used as a pesticide Pharmaceutical anticonvulsant drug Antianxiety drug Anticonvulsant, mood stabilizing drug Anticonvulsant, mood stabilizing drug Antianxiety drug Anticonvulsant, mood stabilizing drug Anticonvulsant, mood stabilizing drug Anticonvulsant, mood stabilizing drug	500 500 500 500 500 500 500 500 500 500	n/a	Measure  ug/L ug/L ug/L ug/L ug/L ug/L ug/L ug/	Violation Yes/No  No	ND N	ND N	Value  ND	120 120 120 120 120 120 120 120 120 120	Ves/No  No	ND Low Value  ND N	ND N	Avg. Value  ND.	5.5.5.5.5.5.5.5.5.5.5.5.7.7.7.7.7.7.7.7	Ves/No  No	ND Low Value  ND N	ND N	ND N	6 6 6 6 6 6 6 6 6 6 5 5 5 5 5 5 5 5 5 5
Synthetic Organic Compour  Butalbital Carbamazepine Dilantin Gemfibrozil 5-(4-Hydroxyphenyl)-5-Phenylhydantoi Ibuprofen Imidacloprid Lamotrigine Meprobamate Phenobarbital Primidone Sulfamethoxazole  Detected Compound  Synthetic Organic Compoun  Butalbital Carbamazepine Dilantin Gemfibrozil 5-(4-Hydroxyphenyl)-5-Phenylhydantoir Ibuprofen Imidacloprid Lamotrigine Meprobamate	Used for the treatment of pain Anticonvulsant, mood stabilizing drug Antiepileptic drug Lipid lowering drug Used as a pesticide Pharmaceutical anticonvulsant drug Anticonvulsant, mood stabilizing drug Used as a pesticide Pharmaceutical anticonvulsant drug Anticonvulsant, mood stabilizing drug Pharmaceutical anticonvulsant drug Antibiotic  Likely Source  Likely Source  Used for the treatment of pain Anticonvulsant, mood stabilizing drug Lipid lowering drug Lipid lowering drug Lipid lowering drug Used for determining drug levels in the body Anti-inflammatory drug Used as a pesticide Pharmaceutical anticonvulsant drug Anticonvulsant drug Anti-inflammatory drug Used as a pesticide	50 50 50 50 50 50 50 50 50 50 50 50 50 5	mla nla nla nla nla nla nla nla nla nla n	Measure  ug/L ug/L ug/L ug/L ug/L ug/L ug/L ug/	Violation Ves/No  No	ND.	ND.	Value  ND	120 120 120 120 120 120 120 120 120 120	Ves/No  No	ND Low Value  ND N	ND.	Avg. ND. ND. ND. ND. ND. ND. ND. ND. ND. ND	5 5 5 5 5 5 5 5 5 5 5 5 5 7 7 7 7 7 7 7	Ves/No  No	ND Low Value  ND N	ND.	ND N	6 6 6 6 6 6 6 6 6 5 5 5 5 5 5 5 5 5 5 5

### Pharmaceuticals and Personal Care Products (PPCPs) Monitoring (Continued)

	WATER (	<b>)</b> U	ALI	TY B	Y D	IST	ΓRI	BU	TI	ON A	ARI	EA							
					D	istribu	ıtion A	rea 5	3	D	istribu	ıtion A	rea 5	4	D	istribu	ition A	rea 57	
Detected Compound	Likely Source	MCL	MCLG	Unit of Measure	Violation Yes/No		e of Rea High Value	Avg.	No. of Tests	Violation Yes/No		e of Rea High Value	Avg.	No. of Tests	Violation Yes/No		e of Rea High Value	Avg.	
Synthetic Organic Compound	ds including Pesticides and Pha	rmace	utical	S															
Ibuprofen Imidacloprid Lamotrigine Meprobamate	Used for the treatment of pain Anticonvulsant, mood stabilizing drug Antiepileptic drug Lipid lowering drug Used for determining drug levels in the body Anti-inflammatory drug Used as a pesticide Pharmaceutical anticonvulsant drug Antianxiety drug	50 50 50 50 50 50 50	n/a n/a n/a n/a n/a n/a n/a n/a n/a	ug/L ug/L ug/L ug/L ug/L ug/L ug/L ug/L	No No No No No No No No	ND ND ND ND ND ND ND ND	ND ND ND ND ND ND ND ND	ND ND ND ND ND ND ND ND	26 26 26 26 26 26 26 26 26 26	No No No No No No No No	ND ND ND ND ND ND ND ND	ND ND ND ND ND ND ND ND	ND ND ND ND ND ND ND ND	31 31 31 31	No No No No No No No No	ND ND ND ND ND ND ND ND	ND ND ND ND ND ND ND ND	ND ND ND ND ND ND ND ND	7 7 7 7 7 7 7 7
Primidone Primidone	Anticonvulsant, mood stabilizing drug Pharmaceutical anticonvulsant drug	50 50	n/a n/a	ug/L ug/L	No No	ND ND	ND ND	ND ND	26 26	No No	ND ND	ND ND	ND ND	31 31	No No	ND ND	ND ND	ND ND	

	WATE	<b>X</b> (	<b>Į</b> U <i>I</i>	ALI	ΤΥ	BY.	DIST	R	(IBU)	ПО	NAR	TEA.	L .						
					D	istributio	n Area 64		Distribut	tion Ar	ea EFWD	Dist	ributio	n Area	a RSWD	Dis	stribut	ion Are	ea SBWD
Detected Compound	Likely Source	MCL	MCLG	Unit of Measure	Violati Yes/No		Readings h Avg. No. o ue Value Tests		Violation Lov	-	dings Avg. No. of Value Tests	Violatio Yes/No	n Low	•	ings vg. No. of alue Tests	Viola Yes/N	tion Lov	•	Avg. No. of Value Tests
<b>Synthetic Organic Comp</b>	ounds including Pesticides and	Pha	rmace	uticals	5														
Butalbital	Used for the treatment of pain	50	n/a	ug/L	No	ND ND	ND 8	3	No ND	ND	ND 8	No	ND	ND	ND 2	No	ND	ND	ND 4
Carbamazepine	Anticonvulsant, mood stabilizing drug	50	n/a	ug/L	No	ND ND	ND 8	3	No ND	ND	ND 8	No	ND	ND	ND 2	No.	ND	ND	ND 4
Dilantin	Antiepileptic drug	50	n/a	ug/L	No	ND ND	ND 8	3	No ND	ND	ND 8	No	ND	ND	ND 2	No	ND	ND	ND 4
Gemfibrozil	Lipid lowering drug	50	n/a	ug/L	No	ND ND	ND 8	3	No ND	ND	ND 8	No	ND	ND	ND 2	No.	ND	ND	ND 4
5-(4-Hydroxyphenyl)-5-Phenylhydantoin	Used for determining drug levels in the body	50	n/a	ug/L	No	ND ND	ND 8	3	No ND	ND	ND 8	No	ND	ND	ND 2	No.	ND	ND	ND 4
	Anti-inflammatory drug	50	n/a	ug/L	No	ND ND	ND 8	3	No ND	ND	ND 8	No	ND	ND	ND 2	No	ND	ND	ND 4
Imidacloprid	Used as a pesticide	50	n/a	ug/L	No	ND 0.15	ND 8	3	No ND	ND	ND 8	No	ND	ND	ND 2	No.	ND	ND	ND 4
Lamotrigine	Pharmaceutical anticonvulsant drug	50	n/a	ug/L	No	ND ND	ND 8	3	No ND	ND	ND 8	No	ND	ND	ND 2	No.	ND	ND	ND 4
Meprobamate	Antianxiety drug	50	n/a	ug/L	No	ND ND	ND 8	3	No ND	ND	ND 8	No	ND	ND	ND 2	No	ND	ND	ND 4
Phenobarbital	Anticonvulsant, mood stabilizing drug	50	n/a	ug/L	No	ND ND	ND 8	3	No ND	ND	ND 8	No	ND	ND	ND 2	No.	ND	ND	ND 4
Primidone		50	n/a		No	ND ND	ND 8	3	No ND	ND	ND 8	No	ND	ND	ND 2	No.	ND	ND	ND 4
Sulfamethovazole	Antibiotic	50	n/a	ua/l	No	ND ND	ND 8	2	No ND	ND	ND 8	No	ND	ND	ND 2	No	ND	ND	ND 4

### Safe Disposal of Pharmaceuticals



Pharmaceutical contamination of drinking water is an important emerging concern. Changing our practices today can prevent future pollution of our only source of drinking water. Become a part of the solution to help stop the threat of discarded pharmaceuticals finding their way into our groundwater, bays and estuaries. Simply take your unused medications to any of the safe disposal locations on Long Island: Walgreens and CVS have safe drop boxes and accept medical disposals at specific locations across Long Island. Also, most police precincts in Suffolk County will accept prescription drugs for disposal. A list can be found here:



https://www.health.ny.gov/professionals/narcotic/medication\_drop\_boxes/suffolk.htm

### **Asbestos Monitoring**

Asbestos-cement water mains are made from cement with asbestos fibers added to make the pipes strong. Although drinking water can pass through these pipes without becoming contaminated with asbestos fibers, asbestos fibers may be released through the wear or breakdown of these mains. The EPA has set the maximum contaminant level (MCL) for asbestos at 7.0 million fibers per liter (MFL). Some people who drink water containing asbestos in excess of the MCL over many years may have an increased risk of developing benign intestinal polyps. Approximately 2% of the SCWA's distribution system contains asbestos-cement pipes. Although testing is required every nine years, the SCWA tests every year.

In 2019 we monitored 44 sampling station locations and 6 production wells where asbestos-cement pipes exist. All locations were non-detect (no asbestos fibers were present).

### **Microbiological Testing and Monitoring Requirements**

To reduce the risk of illness caused by microbial contamination the SCWA tests for total coliform bacteria, including *E. coli*. Total coliform bacteria is a conservative indicator of the potential for contamination from waste and provides a basis for investigation to determine and correct sanitary deficiencies. *E. coli* is a coliform bacteria that indicates fecal contamination and an immediate concern requiring prompt investigation. The Total Coliform Rule (TCR) and Ground Water Rule (GWR) are EPA regulations that require us to test our distribution system for total coliform bacteria. When there is a total coliform-positive result found in a distribution system sample, we are then required to test our wells in the surrounding area. This is called Triggered Source Water Monitoring. In 2019, all Triggered Source Water monitoring samples were total coliform-negative (no coliforms, including *E. coli* were found).

### Revised Total Coliform Rule (RTCR) and Groundwater Rule (GWR) Monitoring

On April 1, 2016, the EPA revised its existing Total Coliform Rule. The revised rule (RTCR) establishes a maximum contaminant level (MCL) for *E. coli* and uses *E. coli* and total coliforms to initiate a "find and fix" approach to address fecal contamination that could enter the distribution system. It requires public water systems (PWSs) to perform assessments to identify sanitary defects and subsequently take action to correct them. In 2019, we collected an average of 954 total coliform samples each month, including samples from East Farmingdale, Riverside, Dering Harbor and Stony Brook Water Districts. The number of samples required is based on the population in each distribution area. Large distribution areas (40 or more total coliform samples collected monthly), shown in Table I below, must report the highest percentage of positive samples collected in any one month. Small distribution areas (40 or less total coliform samples collected monthly), shown in Table II below, must report the highest number of positive samples.

#### **Revised Total Coliform Rule Level 1 & Level 2 Assessment Definitions**

In 2019 we found coliforms indicating the need to look for potential problems in water treatment or distribution. When this occurs, we are required to conduct an assessment (s) to identify problems and to correct any problems that were found during these assessments.

- Level 1 Assessment: A Level 1 assessment is an evaluation of the water system to identify potential problems and determine, if possible, why total coliform bacteria have been found in our water system.
- Level 2 Assessment: A Level 2 assessment is an evaluation of the water system to identify potential problems and determine, if possible, why an *E. coli* MCL violation has occurred and/or why total coliform bacteria have been found in our water system on multiple occasions.

### 2019 Microbiological Test Results for Distribution

TA		– Microbio or Large Water Di			sults	TAI		— Microbio or Small Water Di			sults
Compound	Violation	MCL	MCLG	Unit Measure	Likely Source	Compound	Violation	MCL	MCLG	Unit Measure	Likely Source
Total Coliform Bacteria	Yes/No	Presence of Coliform in 5% of Monthly Samples	0	n/a	Naturally Present in the Environment	Total Coliform Bacteria	Yes/No	Two or More Positive Samples	0	n/a	Naturally Present in the Environment
Distribution Area		Highest Monthly Percentage Positive	Lowest Monthly Percentage Positive	Average Monthly Percentage Positive	No. of Tests for the Year	Distribution Area		Highest Monthly Amount Positive	Lowest Monthly Amount Positive	Average Monthly Amount Positive	No. of Tests for the Year
12 15	No No	0.6% 0.8%	0% 0%	0.1% 0.1%	1933 1542	30	No	1	0	0.1	436
Dicteib	ution Arose	1 20 and 23 had no	a detections o	f total coliform	in 2019	Distribution	Areas 4, 5, 6	5, 7, 8, 9, 10, 11, 14, 26,	32, 34, 35, 39	, 44, 53, 54, 57, 6	4, Stony Brook

Distribution Areas 4, 5, 6, 7, 8, 9, 10, 11, 14, 26, 32, 34, 35, 39, 44, 53, 54, 57, 64, Stony Brook VD, Riverside WD, and East Farmingdale WD had no detections of total coliform in 2019.

### **Well Monitoring for Total Coliform**

All SCWA wells prior to chlorination (source water monitoring) and the chlorinated water leaving the pump stations are tested quarterly for total coliform bacteria as required. As part of the GWR, EPA also requires reporting *E. coli* when found in source water monitoring. In 2019, all source water monitoring samples were *E. coli*-negative (no *E. coli* was found), except as noted in the chart below. Additional samples from these wells were total coliform-negative (no coliforms, including *E. coli* were found), and no sanitary deficiencies were found. In 2019, all samples collected after chlorination were total coliform-negative (no coliforms, including *E. coli* were found), except as noted in the chart below. Additional samples from these wells were total coliform-negative (no coliforms, including *E. coli* were found), and no sanitary deficiencies were found.

### 2019 Microbiological Test Results for Wells and Heterotrophic Plate Count (HPC)

Well Location	Collection Point at Pump Station	Test Results
Distribution Area 12* Distribution Area 1* Distribution Area 1*	Raw (prior to chlorination) Treated (after chlorination) Treated (after chlorination)	Total coliform-positive, <i>E. coli</i> -positive Total coliform-positive, <i>E. coli</i> -positive Total coliform-positive, <i>E. coli</i> -negative
	and 43 for the distribution area location  E. coli-negative tank result (Treated - after chlor	rination) at Yoco Rd., Dering Harbor - Distribution Area 64

SCWA's lab also tests every filtration system and water storage tank for total coliform and performs Heterotrophic Plate Count (HPC) measurements. Since most bacteria, including many of the bacteria associated with drinking water systems, are heterotrophs, this test can provide useful information about water quality. In 2019, the HPC results for our storage tanks were negative (no heterotrophs were found). The HPC results for our filter systems can be found in the 2019 Drinking Water Quality Report Supplement. Please see page 6 for more information on this report.





### Disinfection Byproducts Rule (Stage 2 DBPR) Monitoring

The SCWA is required to use a disinfectant to reduce the potential of microbial contamination. Minute amounts of chlorine are used to prevent bacterial growth in our distribution system. Disinfectants, such as chlorine, can react with the naturally occurring components in water to form byproducts referred to as disinfection byproducts (DBPs). DBPs, if consumed in excess of the MCL over many years, may lead to increased health risks. To increase public health protection by reducing the potential risk of adverse health effects associated with DBPs from the required chlorination of our drinking water, the SCWA tests for two types of DBPs - Trihalomethanes (THMs) and Haloacetic Acids (HAAs). The MCL is 80 ppb for the sum of the four THMs, and for the sum of five HAAs the MCL is 60 ppb.

The Stage 2 Disinfectant and Disinfection Byproducts Rule (DBPR) is an EPA regulation that requires us to monitor our distribution system quarterly for four THMs (chloroform, bromodichloromethane, dibromochloromethane, and bromoform) and five HAAs (monochloroacetic acid, dichloroacetic acid, trichloroacetic acid, monobromoacetic acid, and dibromoacetic acid). The chart below includes the range of quarterly results for the sum of the two groups of DBPs and the highest Locational Running Annual Average as required. The SCWA also monitors the wells and storage tanks for various other DBPs, including chlorate and four additional HAAs. The 2019 disinfectant and disinfection byproducts results for each distribution area are noted on pages 21-24.

### 2019 Stage 2 DBPR Test Results

<b>Detected Compound</b>		1	Total Trih	alomethanes	S	7	Total Halo	oacetic Acids	S
Likely Source		Ву	product (	of chlorinati	on	Ву	product o	of chlorinati	on
MCL				80				60	
MCLG			ľ	N/A			ľ	N/A	
Unit of Measure			u	ıg/L			u	ıg/L	
			Range o	f Readings			Range o	f Readings	
Location	Sample Site	Low Value	High Value	Annual Average	No. of Tests	Low Value	High Value	Annual Average	No. of Tests
SCWA	1	3.28	4.67	4.01	4	ND	0.57	ND	4
	2	2.87	7.95	5.81	4	ND	0.42	ND	4
	3	0.44	1.32	0.81	4	ND	ND	ND	4
	4	8.26	29.44	18.37	4	0.50	3.88	1.93	4
	5	9.94	14.54	11.83	4	1.34	2.71	2.07	4
	6	6.12	9.03	7.29	4	ND	0.79	0.56	4
	7	2.06	5.07	3.82	4	0.52	1.15	0.76	4
	8	0.32	5.79	2.24	4	0.63	5.14	1.79	4
FHWD	1	2.96	8.16	5.11	4	0.86	7.94	4.04	4
	2	1.58	7.93	4.63	4	0.51	6.42	2.59	4
EFWD	1	ND	1.49	0.57	4	ND	ND	ND	4
	2	1.69	5.27	3.25	4	ND	ND	ND	4
SBWD	1	ND	1.30	0.61	4	ND	ND	ND	4
	2	0.41	1.20	0.80	4	ND	ND	ND	4
RSWD	1	0.61	0.81	0.75	4	ND	ND	ND	4
	2	0.62	3.08	1.62	4	ND	ND	ND	4

# **Disinfectants and Disinfection Byproducts**

	WATER	R QU	AL	TY	3 <b>Y</b> I	<b>DIS</b>	ΓRI	BU	TI	ON.	AR	EA							
							oution .					bution	Area 4			Distril	oution /	Area 5	
Detected Compound	Likely Source	MCL	MCLG	Unit of Measure	Violatio Yes/No	n Low	<u>e of Rea</u> High Value			Violatio Yes/No	n Low	ge of Rea High Value	Avg.		Violatio Yes/No		ge of Rea High Value	dings Avg. Value	
Disinfectant and Disin	fection Byproducts (**MC	CL is the	sum	of the	four s	starre	d cor	npoι	ınds	show	n bel	ow)							
Bromochloroacetic Acid	Byproduct of chlorination	50	n/a	ug/L	No	ND	1.06	ND	26	No	NA	NA	NA	0_	No	ND	1.18	ND	4
Bromodichloromethane Bromoform	Byproduct of chlorination  Byproduct of chlorination	**80 **80	n/a n/a	ug/L ug/L	_No_	ND ND	2.21 0.76	ND ND	449 449		ND ND	1.02 ND	0.27 ND	9 9	No No	ND ND	1.82 1.36	ND ND	97 97
Chlorate	Byproduct of chlorination	n/a	n/a	mg/L	No	ND	0.35	0.07	270	No	ND	0.09	0.05	8	No	ND	0.09	0.04	10
Chloroform	Byproduct of chlorination	**80	n/a	ug/L	No_No	ND ND	3.53	ND ND	449 26		ND NA	3.84 NA	0.82 NA	9	No	ND_	0.95	ND	97
Dibromoacetic Acid Dibromochloromethane	Byproduct of chlorination  Byproduct of chlorination	*60 **80	n/a n/a	ug/L ug/L	No No	ND ND	0.53 2.00	ND	449		ND ND	ND ND	ND ND	9	No No	ND ND	0.82 2.86	ND ND	<u>4</u> 97
Dichloroacetic Acid	Byproduct of chlorination	*60	n/a	ug/L	No	ND	2.19	ND	26	No	NA	NA	NA	0	No_	ND	1.81	ND	4
Free Chlorine Monobromoacetic Acid	Used as a disinfectant  Byproduct of chlorination	*60	n/a n/a	mg/L ug/L	No No	0.23 ND	2.80 ND	0.96 ND	3049 26		0.60 NA	1.83 NA	1.12 NA	45 0	No No	0.91 ND	1.38 ND	0.77 ND	120 4
Trichloroacetic Acid	Byproduct of chlorination	*60	n/a	ug/L	No	ND	0.91	ND	26		NA	NA	NA	Ö	No	ND	0.55	ND	4
(*MCL is the sum of the	e starred compounds sho	own abo	ve, ir	cludin	g Mon	ochlo	roac	etic /	Acid	not p	resen	t)							
	WATER	QUA	LI	TY B	Y D	IST	RI	BU'	TIC	)N A	ARI	EA							
						Distribu	ution A	rea 6			Distrib	ution A	rea 7			Distrib	ution A	rea 8	
Detected Compound	Likely Source	MCL	MCLG	Unit of Measure	Violation Yes/No		of Read High Value			Violation Yes/No		of Read High Value			Violation Yes/No			Avg. N	lo. of
Disinfectant and Disinfe	ection Byproducts (**MCI	L is the	sum	of the						hown									
Bromochloroacetic Acid	Byproduct of chlorination	50	n/a	ua/L	No	ND	1.00	ND	6	No	ND	2.70	0.98	4	No	NA	NA	NA	0
Bromodichloromethane	Byproduct of chlorination	**80	n/a	ug/L	No	ND	2.67	ND	370	_No	ND	4.45	0.31	26	No	ND	ND	ND	11_
Bromoform Chlorate	Byproduct of chlorination Byproduct of chlorination	**80 n/a	n/a n/a	ug/L mg/L	No No	ND ND	0.91	ND 0.06	370 46	_No	ND 0.04	2.92 0.07	ND 0.05	<u>26</u> 4	No No	ND ND	ND 0.06	ND 0.04	_11 8
Chloroform	Byproduct of chlorination	**80	n/a	ug/L	No	ND	2.33	ND	370	_No_	ND	2.52	ND	26	No	ND	0.00	ND	11
Dibromoacetic Acid	Byproduct of chlorination	*60	n/a	ug/L	No	ND	0.42 2.25	ND ND	6 370	No No	ND ND	1.97 6.69	0.64	<u>4</u> 26	No	NA_	NA	NA	<u>0</u> 11
Dibromochloromethane Dichloroacetic Acid	Byproduct of chlorination Byproduct of chlorination	**80 *60	n/a n/a	ug/L ug/L	_No	ND ND	ND	ND	6	No	ND	4.87	1.67	4	No No	ND NA	ND NA	ND NA	0
ree Chlorine	Úsed as a disinfectant	4	n/a	mg/L	_No	0.36	1.56	0.94	601	_No	0.27	1.26	0.81	154	No	0.70	1.30	1.01	62
Monobromoacetic Acid	Byproduct of chlorination Byproduct of chlorination	*60 *60	n/a n/a	ug/L ug/L	_No No	ND ND	ND ND	ND ND	<u>6</u>	No No	ND ND	ND 1.03	ND 0.41	4	No No	NA NA	NA NA	NA NA	0
richloroacetic Acid	e starred compounds show	wn abov	/e, in	cluding	Mono	chlo	roace	tic A	cid n			)							
Trichloroacetic Acid *MCL is the sum of the	starred compounds show	wn abov	ve, in	TY I	Mond BY I	OCHION DIST	roace	BU Area 9	cid n	ON.	AR Distrib	EA ution A	\rea 1(				ution A		
Trichloroacetic Acid	starred compounds show	wn abov	/e, in	cluding	Mond BY I	Distrib	roace I'RI	BU Area 9 dings Avg.	Cid n	ON.	ARI Distrib	Ution A	Area 10			Rang	<u>je of Rea</u> High	dings Avg.	No. of Tests
Trichloroacetic Acid *MCL is the sum of the	e starred compounds show WATER  Likely Source	wn abov	MCLG	TY I	Wond Violation Yes/No	Distrib Rang Low Value	ution A	BU Area 9 dings Avg.	No. of	ON	Distrib Ranc n Low Value	ution /	Area 10	No. of	Violatio	Rang n Low	<u>je of Rea</u> High	dings Avg.	
*MCL is the sum of the  Detected Compound  Disinfectant and Disinfermochloroacetic Acid	Likely Source  Fection Byproducts (**MC  Byproduct of chlorination	MCL Sthe	MCLG	Unit of Measure	Violation Yes/No	Distrib  Rang n Low Value starre	ution / e of Rea High Value d cor	BU Area 9 dings Avg. Value	No. of Tests	Violatio Yes/No Show	Distrib  Range n Low Value n belo	ution / ution / ue of Rea High Value ow)	Area 10  Idings Avg. Value	No. of Tests	Violatio Yes/No	Rang Low Value	e of Read High Value	dings Avg. Value	Tests 5
*MCL is the sum of the  Detected Compound  Disinfectant and Disinferomochloroacetic Acid Bromodichloromethane	Likely Source  Likely Source  Spyroducts (**MC  Byproduct of chlorination  Byproduct of chlorination	MCL Sthe	MCLG  MCLG  MCLG	Unit of Measure of the ug/L ug/L	Violation Yes/No	Distrib  Rang  Low Value  ND ND	ution / e of Rea High Value d cor ND 0.42	Area 9 dings Avg. Value ND ND	No. of Tests	Violatio Yes/No Show	Pistrib Rance ND ND	ution A  ution A  ue of Rea  High Value  ND  0.43	Area 10  Idings Avg. Value	No. of Tests	Violation Yes/No	Rang Low Value ND ND	le of Read High Value ND 1,41	dings Avg. Value	5 309
*MCL is the sum of the  Detected Compound  Disinfectant and Disinf Bromochloroacetic Acid Bromodichloromethane Bromoform Chlorate	Likely Source  Likely Source  Syproduct of chlorination Byproduct of chlorination Byproduct of chlorination Byproduct of chlorination Byproduct of chlorination	MCL MCL SO **80 **80 **80 **80 **80 **80 **80 **8	MCLG  MCLG  MCLG  N/a  n/a  n/a  n/a  n/a	Unit of Measure  of the  ug/L  ug/L  ug/L  ug/L  ug/L	Violation Yes/No four s	Distribution ND ND 0.02	e of Rea High Value Cor ND 0.42 ND 0.18	Area 9  dings Avg. Value  ND ND ND 0.08	No. of Tests  Inds:  2  147  147  22	Violatio Yes/No Show	Ranc n Low Value n beld ND ND ND	ution A  ge of Rea High Value  ND 0.43 0.46 0.27	Area 10  dings Avg. Value  ND ND ND ND 0.07	No. of Tests  10 206 206 38	Violatio Yes/No	Rang Low Value ND ND ND ND	ND 1.41 1.13 0.25	Avg. Value  ND ND ND ND ND 0.07	5 309 309 48
*MCL is the sum of the  *MCL is the sum of the  Detected Compound  Disinfectant and Disinfectant and Disinfectant and Bromochloroacetic Acid Bromodichloromethane Bromoform Chlorate Chloroform	Likely Source  Likely Source  Likely Source  Syproduct of chlorination Byproduct of chlorination	MCL MCL MCL St the **80	MCLG  MCLG  Sum  n/a n/a n/a n/a n/a n/a	Unit of Measure  Of the  ug/L  ug/L  ug/L  ug/L  ug/L  ug/L	Violation Yes/No four s	Distrib Rang ND ND ND ND ND	ution / e of Rea High Value d cor ND 0.42 ND 0.18 2.37	Area 9 dings Avg. Value ND ND ND ND ND 0.08 0.32	No. of Tests  147 147 22 147	Violatio Yes/No Show No No No	ARI Distrib  Rance n Low Value ND ND ND ND ND ND ND	ution A ge of Rea High Value  ND 0.43 0.46 0.27 0.79	Area 10 Adings Avg. Value ND ND ND ND 0.07	No. of Tests  10 206 206 38 206	Violatio Yes/No No No No No	ND ND ND ND ND ND	ND 1.41 1.13 0.25 1.47	Avg. Value  ND	5 309 309 48 309
Trichloroacetic Acid  *MCL is the sum of the  Detected Compound  Disinfectant and Disinf  Bromochloroacetic Acid  Bromodichloromethane  Bromoform  Chloroform  Dibromoacetic Acid  Dibromochloromethane	Likely Source  Likely Source  Likely Source  Syproduct of chlorination Byproduct of chlorination	MCL  MCL  SO  **80  n/a  **80  *60  **80	MCLG  MCLG  MCLG  N/a  n/a  n/a  n/a  n/a  n/a  n/a  n/a	Unit of Measure  of the  ug/L ug/L ug/L ug/L ug/L ug/L ug/L ug/	Violation Yes/No four s No No No No No	Distrib Rang ND	e of Rea High Value d cor ND 0.42 ND 0.18 2.37 ND 0.37	Area 9 dings Avg. Value npou ND ND ND ND ND 0.08 0.32 ND ND	No. of Tests Inds: 2 147 22 147 2 147	Violatio Yes/No Show No No No No No No	Range ND	ution A le of Rea High Value  ND 0.43 0.46 0.27 0.79 ND 0.59	Area 10 Adings Avg. Value  ND ND ND ND 0.07 0.32 ND ND	No. of Tests  10 206 206 38 206 10 206	Violation Yes/No No No No No No No No No No	ND ND ND ND ND ND ND ND	ND 1.41 1.13 0.25 1.47 ND 1.39	ND ND ND ND ND ND ND ND ND ND ND	5 309 309 48 309 5 309
Pichloroacetic Acid  *MCL is the sum of the  Detected Compound  Disinfectant and Disinfermonth and Dishoroacetic Acid Dishoroacetic Acid Dishoroacetic Acid Dishoroacetic Acid	Likely Source  Likely Source  Likely Source  Syproduct of chlorination Byproduct of chlorination	MCL  MCL  MCL  Store  **80  **80  **80  **80  **80  **60  **80  **60	MCLG  MCLG  MCLG  N/a  n/a  n/a  n/a  n/a  n/a  n/a  n/a	Unit of Measure  of the ug/L ug/L ug/L ug/L ug/L ug/L ug/L ug/L	Violation Yes/No four s No No No No No No No No No No No No No	Distrib  Range Low Value Starre  ND	e of Rea High Value d cor ND 0.42 ND 0.18 2.37 ND 0.37 ND	Area 9  dings Avg. Value  npou  ND  ND  ND  ND  0.08  0.32  ND  ND  ND  ND  ND  ND  ND  ND  ND  N	No. of Tests  147 147 22 147 2 147 2 147 2	Violatio Yes/No Show No No No No No No	Rance ND	ution A  le of Rea  High  Value  ND  0.43  0.46  0.27  0.79  ND  0.59  ND	Area 10  Area 10  Avg.  Value  ND  ND  ND  ND  O.07  O.32  ND  ND  ND  ND  ND  ND  ND  ND  ND  N	10 206 206 38 206 10 206	Violatio Yes/No No No No No No No No No No	ND N	ND 1.41 1.13 0.25 1.47 ND 1.39 1.60	ND N	5 309 309 48 309 5 309 5
Trichloroacetic Acid  *MCL is the sum of the  Detected Compound  Disinfectant and Disinf  Bromochloroacetic Acid  Bromodichloromethane  Bromoform  Chloroform  Dibromoacetic Acid  Dibromochloromethane	Likely Source  Likely Source  Likely Source  Syproduct of chlorination Byproduct of chlorination	MCL  MCL  SO  **80  n/a  **80  *60  **80	MCLG  MCLG  MCLG  N/a  n/a  n/a  n/a  n/a  n/a  n/a  n/a	Unit of Measure  of the  ug/L ug/L ug/L ug/L ug/L ug/L ug/L ug/	Violation Yes/No four s No No No No No	Distrib  Range ND	e of Rea High Value d cor ND 0.42 ND 0.18 2.37 ND 0.37 ND 1.45 ND	Area 9  dings Avg. Value  ND	No. of Tests 147 147 22 147 2 286 2	Violatio Yes/No Show No No No No No No No No No No No No No	Range n Low Value n beld ND	La value of Rea High Value OW)  ND 0.43 0.46 0.27 0.79 ND 0.59 ND 1.81 ND	Area 10 Area 1	10 206 206 38 206 10 206 10 619	Violation Yes/No  No	ND ND ND ND ND ND ND ND	ND 1.41 1.13 0.25 1.47 ND 1.39	ND ND ND ND ND ND ND ND ND ND ND	5 309 309 48 309 5 309 5 448
Trichloroacetic Acid  *MCL is the sum of the  Detected Compound  Disinfectant and Disinf Bromochloroacetic Acid Bromodichloromethane Bromoform Chlorate Chloroform Dibromoacetic Acid Dibromoacetic Acid Dibromochloromethane Dichloroacetic Acid Free Chlorine	Likely Source  Likely Source  Likely Source  Syproduct of chlorination Byproduct of chlorination Used as a disinfectant	MCL Sthe 50 **80 **80 **80 **80 **80 **60 **80 *60 4	MCLG  A SUM  n/a  n/a  n/a  n/a  n/a  n/a  n/a  n/	Unit of Measure  of the  ug/L	Violation Yes/No Four S No No No No No No No No No No No No No	Distrib  Range Low Value Starre ND	e of Rea High Value d cor ND 0.42 ND 0.18 2.37 ND 0.37 ND	Area 9  dings Avg. Value  ND ND ND ND 0.082 ND	No. of Tests inds : 147	Violatio Yes/No Show No No No No No No No	Range ND	ution A  lead of Rea  High Value  OW)  ND 0.43 0.46 0.27 0.79 ND 0.59 ND 1.81	Area 10 Adings Avg. Value  ND ND ND 0.07 0.32 ND	10 206 206 38 206 10 206 10 619	Violation Yes/No  No	ND N	ND 1.41 1.13 0.25 1.47 ND 1.39 1.60 1.51	ND ND ND ND O.07 ND ND ND ND ND	5 309 309 48 309 5 309 5 448 5
Detected Compound  Disinfectant and Disinfermodichloroacetic Acid Bromochloroacetic Acid Bromodichloromethane Bromoform Chlorate Chloroform Dibromochloromethane Dichloroacetic Acid Free Chlorine Monobromoacetic Acid Trichloroacetic Acid Trichloroacetic Acid	Likely Source  Likely Source  Likely Source  Syproduct of chlorination Byproduct of chlorination Used as a disinfectant Byproduct of chlorination	MCL Sthe 50 **80 n/a **80 **60 **60 **60	MCLG  Sum  n/a n/a n/a n/a n/a n/a n/a n/a n/a n/	Unit of Measure  ug/L ug/L ug/L ug/L ug/L ug/L ug/L ug/	Violation Yes/No Four s No No No No No No No No No No No No No	Distrib Rang n Low Value Starre ND ND ND ND ND ND ND ND ND ND ND ND ND	e of Read High Value d corr ND 0.42 ND 0.18 2.37 ND 0.37 ND 1.45 ND 0.37 ND	Area 9  dings Avg. Value  MD ND	No. of Tests and S 2 147 147 22 147 2 286 2 2	Violatio Yes/No Show No No No No No No No No No No No No No	Range n Low Value n believed n ND	ution A  ution A  ution A  ution A  le of Rea  High Value  OW)  ND 0.43 0.46 0.27 0.79 ND 0.59 ND 1.81 ND ND ND	Area 10 Area 1	10 206 206 38 206 10 206 10 619	Violation Yes/No  No	ND N	ND 1.41 1.13 0.25 1.47 ND 1.39 1.60 1.51	ND ND ND ND ND ND ND ND ND ND ND ND ND N	
Detected Compound  Disinfectant and Disinfermodichloroacetic Acid Bromochloroacetic Acid Bromodichloromethane Bromoform Chlorate Chloroform Dibromochloromethane Dichloroacetic Acid Free Chlorine Monobromoacetic Acid Trichloroacetic Acid Trichloroacetic Acid	Likely Source  Likely Source  Likely Source  Syproduct of chlorination Byproduct of chlorination	MCL  SO  **80  **80  **80  **80  *60  4  *60  *60  *60  *bown abo	MCLG  S SUM  n/a  n/a  n/a  n/a  n/a  n/a  n/a  n/	Unit of Measure  of the  ug/L  ug/L	Violation Yes/No No N	Rango ND Istrib	ution / Legislation / Legislat	Area 9  dings Avg. Value  ND ND 0.08 ND	No. of Tests  2 147 22 147 2 286 2 2 2 4 4 7 2 2 4 4 7 2 2 6 8 6 7 2 7 4 7 9 7 9 7 9 7 9 7 9 7 9 7 9 7 9 7 9	Violatio Yes/No Show No No No No No No No No No No No No No	Range	LA ution A High Value of Rea High Value  ND 0.433 0.466 0.27 0.79 ND 0.59 ND	Area 10 Area 1	10 206 206 38 206 10 206 10 619	Violation Yes/No  No	ND N	ND 1.41 1.13 0.25 1.47 ND 1.39 1.60 1.51	ND ND ND ND ND ND ND ND ND ND ND ND ND N	5 309 309 48 309 5 309 5 448 5
Detected Compound  Disinfectant and Disinfermodichloroacetic Acid Bromochloroacetic Acid Bromodichloromethane Bromoform Chlorate Chloroform Dibromochloromethane Dichloroacetic Acid Free Chlorine Monobromoacetic Acid Trichloroacetic Acid Trichloroacetic Acid	Likely Source  Likely Source  Likely Source  Syproduct of chlorination Byproduct of chlorination Used as a disinfectant Byproduct of chlorination	MCL  SO  **80  **80  **80  **80  *60  4  *60  *60  *60  *bown abo	MCLG  S SUM  n/a  n/a  n/a  n/a  n/a  n/a  n/a  n/	Unit of Measure  of the  ug/L  ug/L	Violation Yes/No Four S No	Rango ND Istrib	roace IRI uttion A High Value d cor ND 0.42 ND 0.42 ND 0.18 1.45 ND ND ND Value Troac	Area 9 Ar	No. of Tests  2 147 22 147 2 286 2 2 2 4 4 7 2 2 4 4 7 2 2 6 8 6 7 2 7 4 7 9 7 9 7 9 7 9 7 9 7 9 7 9 7 9 7 9	Violatio Yes/No Show No	Range	Le of Rea High Value DOW) ND. 0.43 0.46 0.27 ND. 0.59 ND. ND. ND. ND. ND. ND. ND. ND. ND. ND.	Area 10 Arg. Avg. Value  ND ND 0.07 0.32 ND	10 206 206 38 206 10 206 10 619	Violatio Yes/No No No No No No No No No No No No No N	Rang Low Value ND ND ND ND ND ND ND ND ND ND ND ND ND	ND 1.41 1.13 0.25 1.47 ND 1.39 1.60 1.51	ND N	5 309 309 48 309 5 309 5 448 5
Detected Compound  Disinfectant and Disinfermodichloroacetic Acid Bromochloroacetic Acid Bromodichloromethane Bromoform Chlorate Chloroform Dibromochloromethane Dichloroacetic Acid Free Chlorine Monobromoacetic Acid Trichloroacetic Acid Trichloroacetic Acid	Likely Source  Likely Source  Likely Source  Syproduct of chlorination Byproduct of chlorination Used as a disinfectant Byproduct of chlorination	MCL  SO  **80  **80  **80  **80  *60  4  *60  *60  *60  *bown abo	MCLG  S SUM  n/a  n/a  n/a  n/a  n/a  n/a  n/a  n/	Unit of Measure  of the  ug/L  ug/L	Violation yes/No No N	Distribution of the control of the c	ution / High Value d con / ND 0.42 2.37 ND 1.45 ND	Area 9  dings Avg. Value  ND	No. of Tests  2 147 147 22 147 2 2 286 2 2 2 Acid I	Violation Yes/No Show No	Range  Low	LA ution A uti	Area 10 Area 1	10 206 206 38 206 10 206 10 10 10	Violation Yes/No  No	Range	ND 1.41 1.13 0.25 1.47 ND 1.51 ND	ND N	5 309 309 48 309 5 309 5 5 448 5 5
Trichloroacetic Acid  *MCL is the sum of the  Detected Compound  Disinfectant and Disinf  Bromochloroacetic Acid  Bromodichloromethane  Bromoform  Chloroform  Dibromoacetic Acid  Dibromoacetic Acid  Dibromoacetic Acid  Trichloroacetic Acid	Likely Source  Likely Source  Likely Source  Syproduct of chlorination Byproduct of chlorination  Estarred compounds sho	MCL  SO  **80  **80  **80  **80  **80  **60  *60	MCLG  S SUM  n/a  n/a  n/a  n/a  n/a  n/a  n/a  n/	Unit of Measure  Of the  ug/L  ug/L	Violation Yes/No  Violation Yes/No  Violation Yes/No  Violation Yes/No	Distribution of the control of the c	ution A  e of Read High Value  ND 0.42 ND 0.42 ND 0.42 ND 0.18 2.37 ND	Area 9  Area 9  dings Avg. ND	No. of Tests  2 147 22 147 2 286 2 2 147 7 7 7 7 7 8 7 8 8 8 8 8 8 8 8 8 8 8 8	Violation Yes/No Show No	Range Low Value	ution A High Value  ND 0.43 0.46 0.27 ND ND 1.81 ND ND 1.81 ND ND Last High Value	Area 10 Area 1	10 206 206 38 206 10 206 10 10 10	Violation Yes/No  No	Range Range Range Range Range Range Low	ND 1.41 1.13 0.25 1.47 ND 1.51 ND	Avg. I Value  ND	5 309 309 48 309 5 309 5 448 5 5
Trichloroacetic Acid  *MCL is the sum of the  Detected Compound  Disinfectant and Disinf  Bromochloroacetic Acid  Bromodichloromethane  Bromoform  Chlorate  Chloroform  Dibromocacetic Acid  Dibromochloroacetic Acid  Dibromochloromethane  Dichloroacetic Acid  Trichloroacetic Acid  Trichloroacetic Acid  (*MCL is the sum of the	Likely Source  Likely Source  Likely Source  Syproduct of chlorination Byproduct of chlorination Used as a disinfectant Byproduct of chlorination Byproduct of chlorination Compounds Shource  Likely Source  ection Byproducts (**MCI	MCL  CL is the 50	MCLG  Sum  MCLG  Sum  MCLG  Sum	Unit of Measure  Of the ug/L ug/L ug/L ug/L ug/L ug/L ug/L ug/L	Violation yes/No No N	Distribution of the control of the c	roace  IRI  ution  e of Read High Value  d cor ND 0.18 2.37 ND 1.45 ND ND ND TOAC  Ition At High Value  cof Read High Value  cor IRI IRI IRI IRI IRI IRI IRI IRI IRI IR	Area 9  Area 9  dings Avg. ND	No. of Tests  2 147 22 147 2 286 2 2 147 7 7 7 7 7 8 7 8 8 8 8 8 8 8 8 8 8 8 8	Violation Yes/No	Range Low Value  Range The No.	LA ution A le of Rea High Value OW)  ND 0.43 0.46 0.27 ND 1.81 ND ND ND 1.81 ND	ND N	10 206 206 38 206 10 206 10 10 10	Violation Yes/No  No Violation Yes/No	Range Low Value	ND 1.41 1.13 0.25 1.47 ND 1.39 1.51 ND ND ND	Avg. I Value	5 3099 48 309 5 309 5 448 5 5
Detected Compound  Disinfectant and Disi	Likely Source  Likely Source  Likely Source  Syproduct of chlorination Byproduct of chlorination Used as a disinfectant Byproduct of chlorination	MCL  CL is the  50  **80  **80  **80  **60  *60  *60  *60	MCLG  SUM MCLG  SSUM MCLG  MCLG  SUM MCLG  MCLG  MCLG  MCLG  MCLG  MCLG  MCLG  MCLG  MCLG	Unit of Measure  of the ug/L ug/L ug/L ug/L ug/L ug/L ug/L ug/L	Violation Yes/No No N	Distribution of the control of the c	ution A e of Read High Value d cor ND 0.18 2.37 ND 1.45 ND ND 1.45 ND Value tion A I cor I	Area 9  dings Avg. Value  ND	No. of Tests 147 147 22 147 2 2 147 2	Violation Yes/No Show No	Range	LA ution A le of Reachigh Value OW)  ND 0.43 0.46 0.27 ND 1.81 ND ND ND 1.81 ND	Area 10  Minus  Avg.  Value  ND  ND  ND  ND  ND  ND  ND  ND  ND  N	No. of Tests  10 206 206 38 206 10 619 10 10	Violation Yes/No No N	Range	ND 1.41 1.13 0.25 1.47 ND 1.51 ND ND 1.51 ND 1.33	Avg. I Value  ND N	5 309 309 48 309 5 5 309 5 5 448 5 5 5
Detected Compound  Disinfectant and Disi	Likely Source  Likely Source  Likely Source  Esproduct of chlorination Byproduct of chlorination Used as a disinfectant Byproduct of chlorination Byproduct of chlorination Compounds Shource  Likely Source  Likely Source  Estarred Compounds (**MC) Byproduct of chlorination	MCL  CL is the 50   **80   **80   **60   **60   **60   **60   **80    **80   **	MCLG  SUM  MCLG  SUM  N/a  n/a  n/a  n/a  n/a  n/a  n/a  n/a	Unit of Measure  of the ug/L ug/L ug/L ug/L ug/L ug/L ug/L ug/L	Violation yes/No No N	Distribution of the control of the c	ution Value d cor ND 0.18 ND ND 1.45 ND ND 1.45 ND ND 1.45 ND ND 1.52 Q.05 ND ND ND 1.52 Q.05 ND	Area 9  dings Avg. ND	No. of Tests  2	Violation Yes/No No N	Range Low Value  ND N	Ution A  Le of Rea High Value  ND 0.43 0.46 0.27 ND 0.59 ND 1.81 ND ND ND 1.81 ND ND ND ND 1.81 ND	ND N	10_206_206_38_0206_10_10_0619_10_10_10_10_10_10_10_10_10_10_10_10_10_	Violation Yes/No  No	Range Low Value	ND 1.60 ND	Avg. I Value  ND.	5 309 309 48 309 5 309 5 309 5 448 5 5 1 10 457 457
Detected Compound  Disinfectant and Disi	Likely Source  Likely Source  Likely Source  Syproduct of chlorination Byproduct of chlorination Used as a disinfectant Byproduct of chlorination	MCL  CL is the  50  **80  **80  **80  **60  *60  *60  *60	MCLG  SUM MCLG  SSUM MCLG  MCLG  SUM MCLG  MCLG  MCLG  MCLG  MCLG  MCLG  MCLG  MCLG  MCLG	Unit of Measure  of the ug/L ug/L ug/L ug/L ug/L ug/L ug/L ug/L	Violation Yes/No No N	Distribution of the control of the c	ution A e of Read High Value d cor ND 0.18 2.37 ND 1.45 ND 1.4	Area 9  dings Avg. Value  ND	No. of Tests  No. of Tests  No. of Tests  Acid I	Violation Yes/No Show No	Range	Ution A le of Reac High Value  ND 0.43 0.46 0.27 ND 0.59 ND 1.81 ND 0.14 Value  W)  ND 0.92 ND 0.92 ND 0.92 ND 0.91 ND 0.91	ND N	10 206 206 38 206 10 619 10 10 10 4 24 24 24 24 24 24	Violation Yes/No No N	Range	ND 1.51 ND	Avg. ND	5 3099 309 48 3099 5 4488 5 5 5
Detected Compound  Disinfectant and Disi	Likely Source  Likely Source  Likely Source  Likely Source  Syproduct of chlorination Byproduct of chlorination Used as a disinfectant Byproduct of chlorination Byproduct of chlorination Byproduct of chlorination Estarred compounds sho  WATER  Likely Source  Likely Source  Byproduct of chlorination	MCL  CL is the  50  **80  *60  *60  MCL  L is the  50  **80  *60  *60  MCL	MCLG  SUM  MCLG  SUM  N/a  n/a  n/a  n/a  n/a  n/a  n/a  n/a	Unit of Measure  of the ug/L ug/L ug/L ug/L ug/L ug/L ug/L ug/L	Violation yes/No No N	Distribution of the control of the c	ution Value d cor ND 0.18 ND ND 1.45 ND ND 1.45 ND ND 1.45 ND ND 1.52 9.05 3.59 0.64 9.66	Area 9  dings Avg. ND	No. of Tests  2	Violation Yes/No No N	Ranges Low Value  Range	ution A  le of Rea High Value  ND 0.43 0.46 0.27 ND ND 1.81 ND	ND N	10_206_206_38_206_10_206_10_10_10_10_10_10_10_10_10_10_10_10_10_	Violation Yes/No  No	Range Low Value  Range Stribu	ND N	Avg. I Value  ND.	5 309 309 48 309 5 309 5 5 5 5 5 6 6 6 6 6 6 6 6 6 6 6 6 6 6
Detected Compound  Disinfectant and Disi	Likely Source  Likely Source  Likely Source  Syproduct of chlorination Byproduct of chlorination Used as a disinfectant Byproduct of chlorination	MCL  SO  **80	MCLG  SSUM  MCLG  SSUM  N/a  n/a  n/a  n/a  n/a  n/a  n/a  n/a	Unit of Measure  of the ug/L ug/L ug/L ug/L ug/L ug/L ug/L ug/L	Violation Yes/No No N	Distribution of the control of the c	ution A e of Read High Value d cor ND 0.18 2.37 ND 1.45 ND 1.4	dings Avg. Value ND	No. of Tests  147 147 22 147 2 22 147 2	Violation Yes/No Show No	Range	Le of Reachigh Value  Witton A  Le of Reachigh Value  ND  0.43  0.46  0.27  ND  1.81	ND N	10 206 206 206 38 206 10 619 10 10 10 4 4 24 4 4 4 4 4 4 4	Violation Yes/No No N	Range Low Value	ND 1.41 1.13 0.25 1.47 ND 1.51 ND ND 1.51 ND ND ND 1.33 0.86 0.38 (7.07 (ND 1.13	Avg. I Value  ND.	5 309 309 48 309 5 309 5 448 5 5 5
Detected Compound  Disinfectant and Disi	Likely Source  Likely Source  Likely Source  Syproduct of chlorination Byproduct of chlorination Used as a disinfectant Byproduct of chlorination	MCL  SO  **80  **80  **80  **80  *60  4  *60  *60  *60  *60  *0  *0  *0  *0  *0	MCLG  SUM  MCLG  SUM  MCLG  SUM  MCLG  MCLG  SUM  MCLG  MCLG	Unit of Measure  of the ug/L ug/L ug/L ug/L ug/L ug/L ug/L ug/L	Violation Yes/No No N	Distribution of the control of the c	ution A  e of Read High Value  Of Read High Value  Com ND	Area 9  Area 10  A	No. of Tests  2	Violation Yes/No No N	Range Low Value  Range	Land	ND N	10_206_206_38_8_206_10_206_10_10_10_10_10_10_10_10_10_10_10_10_10_	Violation No	Range Low Value  Istribut  Range Low Value  ND N	ND 1.41 1.30 ND 1.13	Avg. I Value  ND.	5 309 309 48 309 5 448 5 5 5
Detected Compound  Disinfectant and Disi	Likely Source  Likely Source  Likely Source  Syproduct of chlorination Byproduct of chlorination	MCL  Stop  MCL  Stop  **80  **80  **80  **80  **80  **80  **80  **80  **80  **60  A  **60  A  **60  **60  **60  **60  **60  **80  **80  **60  **80	MCLG  Sum  MCLG  Sum  MCLG  Sum  MCLG  Sum  MCLG  Sum  MCLG	Unit of Measure  of the ug/L ug/L ug/L ug/L ug/L ug/L ug/L ug/L	Violation Yes/No No N	Distribution of the control of the c	uution A High Value d cor ND 0.188 2.37 ND 1.45 ND ND 1.45 ND 1.45 ND 1.45 ND 1.70 1.61 1.52 1.60 1.70 1.70 1.70 1.70 1.70 1.70 1.70 1.7	dings Avg. Value ND	No. of Tests  147 147 22 147 2 22 147 2	Violation Yes/No No N	Range Sent Distribution ND	Le of Reachigh Value  Witton A  Le of Reachigh Value  ND  0.43  0.46  0.27  ND  1.81	ND N	No. of Tests  206 206 38 206 10 206 10 619 10 10 10 10 206 206 4 24 4 276 4 276 4	Violation Yes/No  No	Range Low Value	ND 1.41 1.13 0.25 1.47 ND 1.51 ND ND 1.51 ND ND 1.51 ND ND 1.13 0.86 0.38 (7.07 (ND 1.77 (ND	Avg. ND	5 309 309 48 309 5 5 448 5 5 5

### **Disinfectants and Disinfection Byproducts (Continued)**

	Disinfectants																	
	WATER	QU.	ALI	TY I	BY D	OIS	ri	BU'	ΓIC	ON A	AR	EA						
					I	Distrib	ution Ar	ea 20			Distrib	ution /	Area 2	:3		Distrib	ution.	Area 2
etected Compound	Likely Source	MCL	MCLG	Unit of Measure	Violation Yes/No			Avg. N		Violation Yes/No	Low	e of Rea	Avg.		Violatio Yes/No	n Low		<u>adings</u> ı Avg e Valu
isinfectant and Disir	nfection Byproducts (**MC		e sum	of the	four s					howr								
omochloroacetic Acid omodichloromethane	Byproduct of chlorination Byproduct of chlorination	50 **80	n/a n/a	ug/L ug/L	No No	ND ND	3.65	ND 0.28	12 136	No No	ND ND	ND 5.15	ND ND	8 239		ND ND	ND 2.66	ND 0.31
omoform nlorate	Byproduct of chlorination  Byproduct of chlorination	**80 n/a	n/a n/a	ug/L mg/L	No No	ND ND		ND 0.08	136 88	No No	ND ND	2.15	ND 0.12	239 122		ND 0.09	3.83 0.66	0.34
nloroform	Byproduct of chlorination	**80	n/a	ug/L	No	ND	5.49	0.90	136	_No_	ND	8.63	1.09	239	No	ND	3.37	0.84
ibromoacetic Acid bromochloromethane	Byproduct of chlorination	*60 **80	n/a n/a	ug/L ug/L	No No	ND ND		0.40 0.30	12 136	_No	ND ND	0.73 5.54	ND ND	8 239		ND ND	0.79 3.56	0.55
ichloroacetic Acid	Byproduct of chlorination Byproduct of chlorination	*60	n/a	ug/L ug/L	No	ND	1.44	ND	12	No	ND	ND	ND	8	No	ND	ND	ND
ree Chlorine	Used as a disinfectant	*60	n/a n/a	mg/L	No No	0.14 ND		0.88 ND	1364 12	No No	0.20 ND	2.20 ND	0.87 ND	1203 8		0.24 ND	1.68 ND	0.84 ND
lonobromoacetic Acid richloroacetic Acid	Byproduct of chlorination Byproduct of chlorination	*60	n/a	ug/L ug/L	No	ND		ND	12	No	ND	ND	ND	8		ND	ND	ND
MCL is the sum of th	ne starred compounds show	wn abo	ve, ir		Mon	ochlo	roace	tic A	cid n	ot pr	esen	t)						
	WATER	OII	AIJ	TY	RY D	OIS	rrii	RIJ	TIC		ARI	E.A						
	***************************************	· V					ution Ar					ution /	Area 3	2		Distrib	ution .	Area 3
etected Compound	Likely Source	MCL	MCLG	Unit of		Rang	e of Read	inas			Rang	e of Rea	adinas			Ran	ge of Re	adinas
	,			Measure	Violation Yes/No		High	Avg. N		Violation Yes/No		High	Avg.	No. of Tests	Violatio Yes/No	n Low	High	Avg Valu
isinfectant and Disir	nfection Byproducts (**MC	L is the	e sum	of the	four s													
romochloroacetic Acid romodichloromethane	Byproduct of chlorination	50 **80	n/a	ug/L	No No	ND ND		ND 0.31	10 213	No No	NA ND	NA 0.41	NA ND	0 9	No No	NA ND	NA 1.95	NA 0.54
romodicnioromethane	Byproduct of chlorination Byproduct of chlorination	**80	n/a n/a	ug/L ug/L	No	ND		0.28	213	No	ND	ND	ND	9	No No	ND	1.95 ND	0.54 ND
Chlorate	Byproduct of chlorination	n/a	n/a	mg/L	_No_	ND		0.10	103	No.	0.11	0.28	0.21	6	No	0.07	0.16	0.09
Chloroform Dibromoacetic Acid	Byproduct of chlorination Byproduct of chlorination	**80 *60	n/a n/a	ug/L ug/L	No No	ND 0.52		0.58 0.99	213 10	No No	ND NA	5.08 NA	3.37 NA	9		ND NA	9.06 NA	3.89 NA
ibromochloromethane	Byproduct of chlorination	**80	n/a	ug/L	No	ND	7.48	0.40	213	_No	ND	0.47	ND	9	No	ND	1.05	0.36
												NA		0	No	NA_	NA	NA
	Byproduct of chlorination	*60	n/a	ug/L mg/l	No No	ND 0.20		ND 0.88	721	No No	NA_ 0.24		NA 0.89			0.27		
ree Chlorine Ionobromoacetic Acid	Used as a disinfectant  Byproduct of chlorination	4 *60	n/a n/a	mg/L ug/L	No No	0.20 ND	1.60 ND	0.88 ND	721 10	No No	0.24 NA	1.38 NA	0.89 NA	60 0	No No	0.27 NA	1.50 NA	0.97 NA
ichloroacetic Acid ree Chlorine flonobromoacetic Acid richloroacetic Acid	Used as a disinfectant Byproduct of chlorination Byproduct of chlorination	*60 *60	n/a n/a n/a	mg/L ug/L ug/L	No No No	0.20 ND ND	1.60 ND 1.07	0.88 ND ND	721 10 10	No No No	0.24 NA NA	1.38 NA NA	0.89	60	No No		1.50	0.97
ree Chlorine Ionobromoacetic Acid richloroacetic Acid	Used as a disinfectant Byproduct of chlorination Byproduct of chlorination  ne starred compounds show	*60 *60 wn abo	n/a n/a n/a	mg/L ug/L ug/L	No No No	0.20 ND ND	1.60 ND 1.07	0.88 ND ND tic A	721 10 10 cid n	No No No	0.24 NA NA Sen	1.38 NA NA NA	0.89 NA	60 0	No No	NA	1.50 NA	0.97 NA
ree Chlorine Ionobromoacetic Acid richloroacetic Acid	Used as a disinfectant Byproduct of chlorination Byproduct of chlorination	*60 *60 wn abo	n/a n/a n/a	mg/L ug/L ug/L	No No No	0.20 ND ND	1.60 ND 1.07	0.88 ND ND tic A	721 10 10 cid n	No No No	0.24 NA NA Sen	1.38 NA NA NA	0.89 NA	60 0	No No	NA	1.50 NA	0.97 NA
ree Chlorine Ionobromoacetic Acid richloroacetic Acid	Used as a disinfectant Byproduct of chlorination Byproduct of chlorination  ne starred compounds show	*60 *60 wn abo	n/a n/a n/a	mg/L ug/L ug/L	No No No Mono	0.20 ND ND ochlo	1.60 ND 1.07	0.88 ND ND tic A	721 10 10 cid n	No No No No No	0.24 NA NA esen	1.38 NA NA NA	0.89 NA NA	60 0 0	No No No	NA	1.50 NA NA	0.97 NA NA
ree Chlorine onobromoacetic Acid richloroacetic Acid richloroacetic Acid richloroacetic Acid	Used as a disinfectant Byproduct of chlorination Byproduct of chlorination  ne starred compounds show	*60 *60 wn abo	n/a n/a n/a	mg/L ug/L ug/L	No N	0.20 ND ND Ochlo	1.60 ND 1.07 Proace	0.88 ND ND VIIC Au	721 10 10 10 cid n	No N	0.24 NA NA esen	1.38 NA NA NA tion A	0.89 NA NA rea 39	60 0 0	No No No No Violation	NA NA Distribu	1.50 NA NA NA ution A	0.97 NA NA NA urea 4
ree Chlorine onobromoacetic Acid richloroacetic Acid	Used as a disinfectant Byproduct of chlorination Byproduct of chlorination ne starred compounds show WATER  Likely Source	4 *60 *60 wn abo	n/a n/a n/a ve, ir	mg/L ug/L ug/L ug/L ug/L ug/L ug/L	No N	0.20 ND ND ochlo istribu Range Low Value	1.60 ND 1.07 Proace tion Are of Readin	0.88 ND ND tic Ad 3 U T	721 10 10 10 cid n	No N	0.24 NA NA esen stribu Range Low Value	1.38 NA NA NA tion A of Read High Value	0.89 NA NA rea 39	60 0 0	No No No	NA NA Distribu	1.50 NA NA NA ution A	0.97 NA NA NA
ree Chlorine Ionobromoacetic Acid richloroacetic Acid	Used as a disinfectant Byproduct of chlorination Byproduct of chlorination  The starred compounds show  WATER  Likely Source  fection Byproducts (**MCL  Byproduct of chlorination	*60 *60 WN abo	n/a n/a n/a ve, ir	mg/L ug/L ug/L ug/L ug/L ug/L ug/L ug/L u	No N	0.20 ND ND ochlo IST istribu Range Low Value	1.60 ND 1.07 roace  TRIF  tion Are  of Readin High Value V  comp	0.88 ND ND tic Ar a 35 Avg. No a/alue Te	721 10 10 cid n	No N	0.24 NA NA esen  Ristribu  Range Low Value belo	1,38 NA NA t) tion A of Read High Value W) ND	0.89 NA NA rea 39 dings Avg. Value	No. of Tests	No N	NA NA Distribu Range Low Value	1.50 NA NA Ution A e of Rea High Value	0.97 NA NA Value
ree Chlorine Ionobromoacetic Acid richloroacetic Acid richloroacetic Acid received the sum of the s	Used as a disinfectant Byproduct of chlorination Byproduct of chlorination  ne starred compounds show  WATER  Likely Source  Byproduct of chlorination  Byproduct of chlorination  Byproduct of chlorination  Byproduct of chlorination	*60 *60 wn abo	m/a n/a n/a n/a n/a n/a  we, in	mg/L ug/L ug/L ug/L ug/L ug/L ug/L ug/L u	No N	0.20 ND ND ochlo istribu Range Low Value	1.60 ND 1.07 roace  TRIF tion Are of Readir High / Value V  comp NA 1 0.55	0.88 ND ND tic Ac ea 35	721 10 10 cid n	No N	O.24 NA NA esen  Ristribu  Range Low Value belo ND ND	tion A  of Read High Value W) ND 1.34	O.89 NA NA rea 39 dings Avg. Value	0 0 0 No. of Tests	No N	NA NA Distribu Range Low Value	1.50 NA NA Ition A e of Rea High Value	0.97 NA NA Value
ree Chlorine donobromoacetic Acid richloroacetic Acid  *MCL is the sum of the etected Compound  isinfectant and Disinternations	Used as a disinfectant Byproduct of chlorination Byproduct of chlorination  The starred compounds show  WATER  Likely Source  fection Byproducts (**MCL  Byproduct of chlorination	*60 *60 WN abo	n/a n/a n/a n/a n/a  we, in	mg/L ug/L ug/L ug/L ug/L ug/L ug/L ug/L u	No N	0.20 ND ND ochlo IST istribu Range Low Value	1.60 ND 1.07 1.07 1.07 1.07 1.07 1.07 1.07 1.07	0.88 ND ND tic A  3 UT  2 35  Avg. No /alue Te  DOUNG NA ND10	721 10 10 cid n	No N	0.24 NA NA esen Ristribu Range Low Value belo ND ND ND ND 0.04	tion A  of Read High Value  W) ND 1.34 ND 0.09	0.89 NA NA rea 39 dings Avg. Value	0 0 0 No. of Tests	No N	NA NA Distribu Range Low Value	1.50 NA NA Ution A e of Rea High Value	0.97 NA NA Value
ree Chlorine fonobromoacetic Acid richloroacetic Acid richloroacetic Acid received Compound  isinfectant and Disingual Composition comochloroacetic Acid comodichloromethane comoform holorate holoroform	Used as a disinfectant Byproduct of chlorination Byproduct of chlorination  ne starred compounds show  WATER  Likely Source  Likely Source  Syproduct of chlorination Byproduct of chlorination	#60 #60 Wn abo U/A MCL is the -is the -*80 n/a **80	m/a n/a n/a n/a n/a n/a n/a n/a n/a n/a n	mg/L ug/L ug/L ug/L ug/L ug/L ug/L ug/L u	No N	0.20 ND ND ochic istribu Range Low Value arrec NA ND ND ND	1.60 ND 1.07 1.07 1.07 1.07 1.07 1.07 1.07 1.07	0.88 ND ND tic Ad  3 35 Ngs Avg. No //alue Te DOUNG NA ND ND ND L1039	721 10 10 cid n	No N	Range Low Value belo ND ND ND 0.04 0.40	1.38 NA NA tion A of Read High Value W) ND 1.34 ND 0.09 3.05	O.89 NA NA NA  rea 39 dings Avg. Value  ND ND ND ND ND 0.06 1.04	80 0 0 0 No. of Tests	Violatior Yes/No No No No No No No	NA NA NA NA ND ND ND 0.07	1.50 NA NA NA Wation A High Value NA ND 0.31 0.30 2.29	0.97 NA NA NA dings Avg. Value NA ND ND 0.16 2.09
ree Chlorine Idnobromoacetic Acid richloroacetic Acid  *MCL is the sum of the etected Compound  isinfectant and Disinformoachloroacetic Acid comodichloromethane comoform lorate horoform bromoacetic Acid comodicheromethane bromoacetic Acid comoform	Likely Source  Likely Source  Likely Source  Syproduct of chlorination  Likely Source  Likely Source  Likely Source  Syproduct of chlorination  Byproduct of chlorination	## 4  #60  #60  WIND  MCL  is the  50  **80  **80  **80  **80  *60	n/a n/a n/a n/a n/a n/a n/a n/a	ug/L ug/L ug/L ug/L ug/L ug/L ug/L ug/L	Violation Yes/No Our St No	0.20 ND ND ochlo IST istribu Range Low Value RAND ND ND	1.60 ND 1.07 1.07 1.07 1.07 1.07 1.07 1.07 1.07	0.88 ND ND tic A  3 UT  2 35  Avg. No /alue Te  DOUNG NA ND10	721 10 10 cid n	No N	Range Low Value Delo ND ND ND ND 0.04 0.40	tion A  of Read High Value  W) ND 1.34 ND 0.09	O.89 NA NA rea 39 dings Avg. Value ND ND ND ND 0.06	No. of Tests  2 16 16 7 16 2	Violatior Yes/No No No No No No No No No	NA NA NA Range Low Value NA ND ND 0.07 1.90	1.50 NA NA NA Ition A High Value NA ND 0.31 0.30 2.29 NA	0.97 NA NA NA dings Avg. Value NA ND ND 0.16 2.09
ree Chlorine Ionobromoacetic Acid richloroacetic Acid richloroacetic Acid richloroacetic Acid richloroacetic Acid richloroacetic Acid omochoroacetic Acid oromochloroacetic Acid oromochloroacetic Acid oromochloroacetic Acid oromochloroacetic Acid	Used as a disinfectant Byproduct of chlorination Byproduct of chlorination  ne starred compounds show  WATER  Likely Source  Likely Source  Syproduct of chlorination Byproduct of chlorination	#60 **80 **60 **60 **80 **60 **60 **60 **	MCLG  SUM  n/a  n/a  n/a  n/a  n/a  n/a  n/a  n/	Unit of Measure  of the iug/L ug/L ug/L ug/L ug/L ug/L ug/L ug/L	No N	0.20 ND ND ND ochic istribu  Range Low Value AND ND N	1.60 ND 1.07 1.07 1.07 1.07 1.07 1.07 1.07 1.07	0.88 ND ND tic Ar sa 35  Ogs Avg. No rate Te count NA ND ND ND ND ND NA ND NA ND ND NA ND NA	721 10 10 10 10 10 10 10 10 10 10 10 10 10	No N	Range Low Value belo ND	1.38 NA NA I) Ition A of Read High Value W) ND 1.34 ND 0.09 3.05 ND 0.74 ND	NA N	80 0 0 0 No. of Tests 2 16 16 7 16 2	Violation Yes/No No No No No No No No No	NA NA NA NA ND ND ND ND ND ND ND ND NA NA NA	1.50 NA NA NA Watten NA ND 0.31 0.30 2.29 NA 0.33 NA	0.97 NA NA NA Value
ree Chlorine lonobromoacetic Acid richloroacetic Acid richloroacetic Acid  received Compound  isinfectant and Disint comochloroacetic Acid comodichloromethane comoform lorate loroform bromoacetic Acid comochloromethane comochloromethane comochloromethane comochloromethane comochloromethane comochloroacetic Acid comochloroacetic	Likely Source  Likely Source  Likely Source  Likely Source  **MCL  Byproduct of chlorination  Likely Source  **MCL  Byproduct of chlorination  Used as a disinfectant	#60 **80 **60 4	m/a n/a n/a n/a n/a n/a n/a n/a n/a n/a n	ug/L ug/L ug/L ug/L ug/L ug/L ug/L ug/L	Violation Yes/No  No	0.20 ND ND ND Ochlo IST Istribu Range Low Value IST ND ND ND ND ND ND ND ND ND ND ND ND ND	1.60 ND 1.07 ND 1.08 ND 1.09 ND 1.09 ND 1.09 ND 1.09 ND ND 1.09 ND	O.88 ND ND tic A  BUT  a 35  ags Avg. No (alue Te  bound ND	721 10 10 10 cid n	No N	0.24 NA NA esen  Range Low Value belo ND	1.38 NA	O.89 NA NA NA Value	0 0 0 0 0 No. of Tests 2 16 16 7 16 2 16 2 97	Violatior Yes/No No No No No No No No No No No No No N	NA NA NA NA NA ND ND 0.07 1.90 NA ND NA ND NA ND NA ND NA ND NA ND NA ND NA ND NA ND NA ND NA ND NA ND NA ND NA ND NA ND ND ND ND ND ND ND ND ND ND ND ND ND	1.50 NA NA NA NA NA NA ND 0.31 0.30 0.31 0.30 0.31 0.30 NA NA	0.97 NA NA NA NA ND ND 0.16 ND ND ND ND NA ND ND NA ND ND NA ND NA ND NA ND NA ND NA ND NA ND ND ND ND ND ND ND ND ND ND ND ND ND
ree Chlorine onnobromoacetic Acid ichloroacetic Acid ichloroacetic Acid  MCL is the sum of the  stected Compound  sinfectant and Disin omochloroacetic Acid omodichloromethane omoform lorate loroform oromoacetic Acid oromochloromethane ichloroacetic Acid et Chlorine nobromoacetic Acid chloroacetic Acid chloroacetic Acid chloroacetic Acid chloroacetic Acid	Used as a disinfectant Byproduct of chlorination Byproduct of chlorination  ne starred compounds show  WATER  Likely Source  Likely Source  Suppoduct of chlorination Byproduct of chlorination	#60 *60 #60 #60	n/a	Unit of Measure  Of the fug/L ug/L ug/L ug/L ug/L ug/L ug/L ug/L	Violation Yes/No No N	0.20 ND ND ND Ochlo IST istribu Range Range Value NA ND ND ND ND NA ND ND NA ND NA NA NA	1.60 ND 1.07 ND 1.07 ND 1.07 ND 1.07 ND 1.07 ND 1.00 ND 1.00 ND 1.00 ND 1.00 ND 1.00 ND 1.00 ND ND 1.00 ND ND 1.00 ND	0.88 ND N	721 10 10 10 0. of N 9 o. of N 9 dd sl 10 41 41 10 41 0 68 0 0	No N	O.24 NA NA NA Range Stribu Range Low Value belo ND	1.38 NA	NA N	80 0 0 0 No. of Tests 2 16 16 7 16 2	Violation Yes/No No No No No No No No No	NA NA NA NA ND ND ND ND ND ND ND ND NA NA NA	1.50 NA NA NA Watten NA ND 0.31 0.30 2.29 NA 0.33 NA	0.97 NA NA NA Value
ree Chlorine lonobromoacetic Acid richloroacetic Acid	Likely Source  Likely Source  Likely Source  Likely Source  Likely Source  (**MCL  Byproduct of chlorination	#60 **80 **80 **80 **80 **80 **80 **80 **	n/a	ug/L ug/L ug/L ug/L ug/L ug/L ug/L ug/L	No N	0.20 ND ND ND Ochlo IST istribu Range Low Value Carrec NA ND	1.60 ND 1.07 1.07 1.07 1.07 1.07 1.07 1.07 1.07	0.88 ND	721 10 10 10 cid n 11 0 0 41 41 41 10 68 0 0	No N	0.24 NA NA NA NA NB NB ND ND ND ND ND ND ND ND ND ND ND ND ND	1.38 NA	O.89 NA NA NA Value	0 0 0 No. of Tests 2 16 16 7 16 2 16 2 97	No N	NA NA NA Range Low Value NA ND 0.07 1.90 NA ND NA ND NA ND NA NA NA 0.31 NA	1.50 NA NA NA NA NA NA NA NA NA NA NA NA NA	0.97 NA NA NA Marca 4 Marca 4 Marca 4 Marca 4 Marca 4 Marca 4 ND ND ND ND ND ND ND ND ND ND ND ND ND
ree Chlorine Ionobromoacetic Acid richloroacetic Acid richloroacetic Acid richloroacetic Acid richloroacetic Acid richloroacetic Acid richloroacetic Acid omochloroacetic Acid omochloroacetic Acid omochloromethane omoform nlorate nloroform bromoacetic Acid oromochloromethane chloroacetic Acid ea Chlorine omobromoacetic Acid chloroacetic Acid chloroacetic Acid chloroacetic Acid chloroacetic Acid chloroacetic Acid	Used as a disinfectant Byproduct of chlorination Byproduct of chlorination  ne starred compounds show  WATER  Likely Source  Likely Source  Suppoduct of chlorination Byproduct of chlorination	#60 **80 **80 **80 **80 **80 **80 **80 **	n/a	ug/L ug/L ug/L ug/L ug/L ug/L ug/L ug/L	Violation Yes/No No N	0.20 ND ND ND Ochic IST istribu Rangee Low Value NA ND ND ND ND NA ND NA	1.60 ND 1.07 ITO Area Control of Reading High Value Va	0.88 ND ND tic A  U1 aa 35  u2 ayaya, Na Ayaya NA ND ND ND 1.10 1.39 NA ND NA NA ND NA	721 10 10 10 cid n 11 0 0 41 41 41 10 68 0 0	No N	0.24 NA NA Range Range Low Value belo ND	1.38 NA	NA N	00 0 0 0 0 0 0 0 0 0 0 0 0 0 0 0 0 0 0	Violatior Yes/No  No	NA NA NA NA NA ND ND ND 0.07 1.90 NA ND NA NA NA NA NA	1.50. NA. NA. NA. NA. NA. NA. NA. NA. NA. NA	0.97 NA
ree Chlorine donobromoacetic Acid richloroacetic Acid richloroacetic Acid richloroacetic Acid richloroacetic Acid richloroacetic Acid retected Compound  isinfectant and Disinformation comochloroacetic Acid comodichloromethane comoform nlorate nloroform bromoacetic Acid bromoacetic Acid bromochloroacetic Acid ec Chlorine conobromoacetic Acid chloroacetic Acid	Used as a disinfectant Byproduct of chlorination Byproduct of chlorination  ne starred compounds show  WATER  Likely Source  Likely Source  Section Byproducts (**MCL  Byproduct of chlorination  Used as a disinfectant Byproduct of chlorination	#60 *60 *60 *60 *60 **80 **80 **80 **80 *	n/a	mg/L ug/L ug/L ug/L ug/L ug/L ug/L ug/L u	Violation Yes/No No N	0.20 ND ND ND Ochic IST istribu Rangee Low Value NA ND ND ND ND NA ND NA	1.60 ND 1.07 1.07 1.07 1.07 1.07 1.07 1.07 1.07	0.88 ND ND tic A  U1 aa 35  u2 ayaya, Na Ayaya NA ND ND ND 1.10 1.39 NA ND NA NA ND NA	721 10 10 10 cid n 11 0 0 41 41 41 10 68 0 0	No N	0.24 NA NA Range Range Low Value belo ND	1.38 NA	NA N	00 0 0 0 0 0 0 0 0 0 0 0 0 0 0 0 0 0 0	Violatior Yes/No  No	NA NA NA NA NA NA ND ND ND NA NA NA NA NA NA NA	1.50. NA. NA	NA N
ree Chlorine concobromoacetic Acid cichloroacetic Acid cichloroacetic Acid cichloroacetic Acid cichloroacetic Acid cichloroacetic Acid comochloroacetic Acid comochloroacetic Acid comochloromethane comoform clorate cloroform comochloroacetic Acid chloroacetic Acid	Likely Source  Likely Source  Likely Source  Likely Source  Likely Source  (**MCL  Byproduct of chlorination	#60 **80 **80 **80 **80 **80 **80 **80 **	n/a	ug/L ug/L ug/L ug/L ug/L ug/L ug/L ug/L	Violation No No No No Violation Yes/No Our st No	0.20 ND ND ND ochic IST istribu Range ANA ND ND ND ND ND ND NA ND	1.60 ND 1.07 1.07 1.07 1.07 1.07 1.07 1.07 1.07	0.88 ND ND Stic A SU Substitute A Substitute	721 10 10 cid n 11 0 20 41 41 41 0 41 0 0 0 0 0 0 0	No N	0.24 NA NA Resent Ristribu Range Low ND	1.38 NA	O.89 NA ND	0 0 0 0 0 0 0 0 0 0 0 0 0 0 0 0 0 0 0	Violatior Yes/No No N	NA N	1.50. NA. NA. NA. NA. NA. NA. NA. NA. NA. NA	O.97 NA NA NA Area 4  dings Avg. Value  NA ND ND O.16 O.16 NA ND NA
ree Chlorine donobromoacetic Acid richloroacetic Acid	Used as a disinfectant Byproduct of chlorination Byproduct of chlorination  ne starred compounds show  WATER  Likely Source  Likely Source  Section Byproducts (**MCL  Byproduct of chlorination  Used as a disinfectant Byproduct of chlorination	#40 *60 *60  Wn abo  Lis the *50 **80 **80 **80 **80 **60 4 *60 *60 *60 *0  Wn abo  MCL	n/a n/a n/a n/a n/a n/a n/a n/a n/a m/a n/a n/a n/a n/a n/a n/a n/a n/a n/a n	mg/L ug/L ug/L ug/L ug/L ug/L ug/L ug/L u	Violation No	0.20 ND ND ND ochlo ISI istribu Range ANA ND ND ND ND ND NA ND NA NA Chilo ISI istribu Range Low Value	1.60 ND 1.07 1.07 1.07 1.07 1.07 1.07 1.07 1.00 I 0.20 0 1.00 I 0.4.70 0 NA I 1.94 0 NA I	0.88 ND ND Stic Ad Sti	721 10 10 cid n 11 0 2 3 4 4 1 4 1 0 0 0 0 0 0 0 0 0 0 0 0 0 0 0	No N	0.24 NA NA NA Range Low Value ND	1.38 NA	O.89 NA ND	0 0 0 0 0 0 0 0 0 0 0 0 0 0 0 0 0 0 0	No N	NA ND ND ND NA	1.50. NA. NA. NA. NA. NA. NA. NA. NA. NA. NA	0.97 NA
ree Chlorine donobromoacetic Acid richloroacetic Acid richloroacetic Acid richloroacetic Acid richloroacetic Acid richloroacetic Acid etected Compound  isinfectant and Disint comochloroacetic Acid comodichloromethane comoform comoform comochloromethane comochloroacetic Acid ete Chlorine conobromoacetic Acid ete Chlorine conobromoacetic Acid ete Chlorine conobromoacetic Acid etected Compound  isinfectant and Disint comochloroacetic Acid	Likely Source  Syproduct of chlorination Byproduct of chlorination  Byproduct of chlorination  Estarred compounds show  WATER  Likely Source	#40 *60 *60  Wn abo  Lis the  50 **80 **80 **80 **80 **60 **80 **60  Wn abov  QUA  MCL  is the	n/a n/a n/a n/a n/a n/a n/a n/a m/a m/a n/a n/a n/a n/a n/a n/a n/a n/a n/a n	mg/L ug/L ug/L ug/L ug/L ug/L ug/L ug/L u	Violation Yes/No No No No Violation Yes/No No N	O.20 ND ND ND ND Ochic IST Istribu Range Low Value AN ND ND ND ND NA ND ND NA	1.60 ND ND 1.07 ND 1.07 ND	0.88 ND ND tic A  U1 tic A	721 10 10 10 cid n 10 cid n 10 0 0 41 41 0 0 0 0 0 0 0 0 0 0 0 0 0	No N	0.24 NA NA Range Low Value belo ND	1.38 NA	O.89 NA	0 0 0 0 0 0 0 0 0 0 0 0 0 0 0 0 0 0 0	Violatior Yes/No No N	NA N	1.50. NA. NA. NA. NA. NA. NA. NA. NA. NA. NA	0.97 NA
ree Chlorine donobromoacetic Acid richloroacetic Acid richloroacetic Acid richloroacetic Acid richloroacetic Acid richloroacetic Acid romochloroacetic Acid	Used as a disinfectant Byproduct of chlorination Byproduct of chlorination  Byproduct of chlorination  It is starred compounds show  WATER  Likely Source  Likely Source  Likely Source  Likely Source  Syproduct of chlorination Byproduct of chlorination  Byproduct of chlorination Byproduct of chlorination Byproduct of chlorination Byproduct of chlorination	#40 *60 *60  Wn abo  Listhe  50 **80 **80 **80 **80 **80 **80 **80	n/a n/a n/a n/a n/a n/a  MCLG  SUM  N/a n	mg/L ug/L ug/L ug/L ug/L ug/L ug/L ug/L u	Violation Yes/No No N	0.20 ND ND ND ND ochlo IST istribu  Range Low Value  AND ND ND ND NA ND NA	1.60 ND 1.07 1.07 1.07 1.07 1.07 1.07 1.07 1.07	0.88 ND ND ND titc A  B U1  a 35  a 35  control of the control of	721 10 10 10 10 10 10 10 10 10 10 10 10 10	No N	0.24 NA NA Range Low Value belo ND	1.38 NA NA NA III III III III III III III III	O.89 NA	0 0 0 0 0 0 0 0 0 0 0 0 0 0 0 0 0 0 0	Violatior Yes/No  No	NA N	1.50. NA. NA	O.97 NA
ree Chlorine donobromoacetic Acid richloroacetic Acid richloroacetic Acid richloroacetic Acid richloroacetic Acid richloroacetic Acid etected Compound  isinfectant and Disint comochloroacetic Acid comodichloromethane comoform comoform comochloromethane comochloroacetic Acid ete Chlorine conobromoacetic Acid ete Chlorine conobromoacetic Acid ete Chlorine conobromoacetic Acid etected Compound  isinfectant and Disint comochloroacetic Acid	Likely Source  Syproduct of chlorination Byproduct of chlorination  Byproduct of chlorination  Estarred compounds show  WATER  Likely Source	#40 *60 *60  Wn abo  Lis the  50 **80 **80 **80 **80 **60 **80 **60  Wn abov  QUA  MCL  is the	n/a n/a n/a n/a n/a n/a n/a n/a m/a m/a n/a n/a n/a n/a n/a n/a n/a n/a n/a n	mg/L ug/L ug/L ug/L ug/L ug/L ug/L ug/L u	Violation Yes/No No No No Violation Yes/No No N	O.20 ND ND ND ND Ochic IST Istribu Range Low Value AND ND ND ND ND NA ND ND NA	1.60 ND 1.07 1.07 1.07 1.07 1.07 1.07 1.07 1.07	0.88 ND ND Stic A SUT Superior	721 10 10 10 10 10 10 10 10 10 10 10 10 10	No N	0.24 NA NA Range Range Low Value belo ND	1.38 NA NA NA II	NA N	0 0 0 0 0 0 0 0 0 0 0 0 0 0 0 0 0 0 0	Violatior Yes/No No N	NA N	1.50. NA. NA. NA. NA. NA. NA. NA. NA. NA. NA	0.97 NA
ree Chlorine Incomposition Acid	Used as a disinfectant Byproduct of chlorination Byproduct of chlorination  Byproduct of chlorination  It is starred compounds show  WATER  Likely Source	#40 *60 *60  wn abo  Listhe  50 **80 **80 **80 **80 **80 **80  **80	n/a n/a n/a n/a n/a n/a  we, ir  landa n/a n/a n/a n/a n/a n/a n/a n/a n/a n/	mg/L ug/L ug/L ug/L ug/L ug/L ug/L ug/L u	Violation Yes/No No N	0.20 ND ND ND ochlo IST istribu  Rangee Low Value  AND ND ND NA NA NA NA NChlo IST istribu  Rangee NA ND ND NA	1.60 ND 1.07 ND 1.07 ND 1.94 O ND 1.94 O ND 1.94 ND 1.96 ND 1.	0.88 ND ND ND ND titc A  B U1	721 10 10 10 10 10 10 10 10 10 10 10 10 10	No N	O.24 NA NA Range Range ND	1.38 NA NA NA VA	O.89 NA	00 0 0 0 0 0 0 0 0 0 0 0 0 0 0 0 0 0 0	Violatior Yes/No No N	NA ND ND NA	1.50 NA NA NA NA NA NA NA NA NA NA NA NA NA	0.97 NA
ree Chlorine donobromoacetic Acid richloroacetic Acid richloroacetic Acid richloroacetic Acid richloroacetic Acid richloroacetic Acid romochloroacetic Acid	Used as a disinfectant Byproduct of chlorination Byproduct of chlorination  Byproduct of chlorination  The starred compounds show  WATER  Likely Source  Likely Source  Likely Source  Likely Source  Byproduct of chlorination	#60 **80 **80 **80 **80 **80 **80 **80 **	n/a n/a n/a n/a n/a n/a n/a  MCLG  SUM n/a	mg/L ug/L ug/L ug/L ug/L ug/L ug/L ug/L u	Violation Yes/No No No No Violation Yes/No Violation No	0.20 ND ND ND Ochic IST istribu Range Low Value IST ND ND ND ND NA ND ND NA ND ND NS	1.60 ND 1.07 ND 1.86 ON ND 1.86 O	0.88 ND ND tic A  U1 tic A	721 10 10 cid n 10 cid n 10 cid n 10 cid n 10 0 0 0 0 10 0 10 0 10 0 10 0 10 0 1	No N	0.24 NA NA Range Range Low Value belo ND	1.38 NA NA NA II	NA N	0 0 0 0 0 0 0 0 0 0 0 0 0 0 0 0 0 0 0	Violatior Yes/No  No	NA N	1.50. NA. NA	0.97 NA
ree Chlorine Inchloroacetic Acid Inchloroaceti	Used as a disinfectant Byproduct of chlorination Byproduct of chlorination  Byproduct of chlorination  It is starred compounds show  WATER  Likely Source  Likely Source	#40 *60 *60  wn abo  Listhe  50 **80 **80 **80 **80 **80 **80 **80	n/a	ug/L ug/L ug/L ug/L ug/L ug/L ug/L ug/L	Violation Yes/No No N	0.20 ND ND ND Stribu Range Low Value RAND ND ND NA	1.60 ND 1.07 1.07 1.07 1.07 1.07 1.07 1.07 1.07	0.88 ND ND ND ttic A  BUT  as 35  control ND	721 10 10 cid n 10 cid n 10 cid n 10 cid n 10 ds s 10 41 41 41 0 0 0 0 0 0 0 0 0 0 0 0 0 0	No N	O.24 NA NA Range Low Value belo ND	1.38 NA NA NA NA  of Read High ND 1.34 ND 1.34 ND ND 1.34 ND ND 1.24 ND ND ND 1.24 ND N	O.89 NA	00 0 0 0 0 0 0 0 0 0 0 0 0 0 0 0 0 0 0	Violatior Yes/No No N	NA N	1.50 NA NA NA NA NA NA NA NA NA NA NA NA NA	NA N
ree Chlorine Inchloroacetic Acid Tichloroacetic Acid Tichloroacetic Acid Tichloroacetic Acid Tichloroacetic Acid Time Sum of the Sum	Used as a disinfectant Byproduct of chlorination Byproduct of chlorination  Byproduct of chlorination  It is starred compounds show  WATER  Likely Source  Likely Source  Likely Source  Syproduct of chlorination Byproduct of chlorination	#60 **80 **80 **80 **80 **80 **80 **80 **	n/a n/a n/a n/a n/a n/a n/a n/a  MCLG  SUM  N/a n	ug/L ug/L ug/L ug/L ug/L ug/L ug/L ug/L	Violation Yes/No No N	O.20 ND ND ND Ochic IST istribu Range Low Value AND ND ND ND NA	1.60 ND ND ND ND NA I NA I NA I NA I NA I NA	0.88 ND ND ND ttic A  BUT  as 35  control ND	721 10 10 cid n 10 cid n 10 cid n 10 0 0 0 0 0 0 0 0 0 0 0 0 0 0 0 0 0 0	No N	Range	1.38 NA	ND N	00 0 0 0 0 0 0 0 0 0 0 0 0 0 0 0 0 0 0	No N	NA N	1.50. NA. NA	NA N

### **Disinfectants and Disinfection Byproducts (Continued)**

	WATER	QU	JAI	LITY	BY	DIS	STF	RIB	UTI	ON	ARE	4						
					Dis	tributio	on Area	a 64	Distrib	ution A	Area EFWD	Distrib	oution A	Area RSWD	Distrib	ution /	rea SE	3WD
Detected Compound	Likely Source	MCL	MCLG	Unit of Measure	Low Value	ange of F High Value	_	No. of	Low Value	ange of F High Value	Readings Avg. No. of Value Tests	Low Value	ange of R High Value	<u>leadings</u> Avg. No. of Value Tests	Low Value	ange of F High Value	Readings Avg. N Value	No. of
<b>Disinfectant and Disinfectant</b>	tion Byproducts (**MCL	is the	sun	of the	four s	starre	d co	mpoı	ınds s	showi	n below)							
Bromochloroacetic Acid Bromodichloromethane Bromoform Chlorate Chloroform Dibromoacetic Acid Dibromochloromethane Dichloroacetic Acid Free Chlorine Monobromoacetic Acid Trichloroacetic Acid	Byproduct of chlorination Used as a disinfectant Byproduct of chlorination Byproduct of chlorination Byproduct of chlorination Byproduct of chlorination	50 **80 **80 n/a **80 *60 *60 *60 *60	n/a n/a n/a n/a n/a	ug/L ug/L ug/L ug/L ug/L ug/L ug/L ug/L	ND ND 0.13 0.59 0.45 ND ND 0.56 ND	ND 2.28 4.82 0.57 3.39 2.23 5.32 ND 1.74 1.00 ND	ND 0.47 1.34 0.23 2.07 1.34 1.16 ND 1.05 ND	2 11 11 6 11 2 11 2 30 2	ND ND ND ND ND ND ND ND ND ND 0.41 ND	ND 1.88 0.76 0.12 3.87 ND 1.16 ND 1.36 ND	ND 12 0.33 42 ND 42 0.06 16 0.45 42 ND 12 0.27 42 ND 12 0.94 174 ND 12 ND 12	ND ND ND -0.04 -0.61 ND ND ND -0.23 ND ND	ND 0.85 ND 0.08 2.15 ND 0.63 ND 1.33 ND ND	ND 8 0.35 10 ND 10 0.06 10 1.16 10 ND 8 0.26 10 ND 8 0.71 61 ND 8 ND 8	ND 0.03 ND ND	ND 0.76 ND 0.09 0.77 ND 0.67 ND 1.34 ND	ND 0.28 ND 0.06 0.43 ND 0.25 ND 0.77 ND ND	8 12 12 12 12 12 8 12 8 109 8

#### Lead

Elevated levels of lead can cause serious health problems, especially for pregnant women, infants, and young children. It is possible that lead levels at your home may be higher than at other homes in the community as a result of materials used in your home's plumbing. SCWA is responsible for providing high quality drinking water, but is not responsible for the variety of materials used in a homeowner's plumbing. If you haven't run your water for several hours, you can minimize the potential for lead exposure by running your tap for 30 seconds to 2 minutes before using water for drinking or cooking. If you are concerned about lead in your water, you may wish to have your water tested. To schedule a lead test, please contact our Customer Service Center (contact information listed on back page). Information on lead in drinking water, testing methods, and steps you can take to minimize exposure is available from the Safe Drinking Water Hotline (1-800-426-4791) or at <a href="https://www.epa.gov/safewater/lead">www.epa.gov/safewater/lead</a>.

### Lead and Copper Rule (LCR) Monitoring

This EPA regulation requires public water systems to monitor drinking water at specific customers' taps every three years. To check the effectiveness of our pH treatment and to ensure the quality of our drinking water the SCWA performs this testing every year. If lead levels exceed 15 parts per billion (ppb) or copper levels exceed 1.3 parts per million (ppm) in more than 10% of these samples, we must improve our corrosion control (pH treatment). Based on our 2019 LCR results, we have optimal corrosion control. Additional information on our pH treatment can be found on page 9.

### **2019 Lead and Copper Test Results**

The values reported below for lead and copper represent the 90th percentile of the total number of samples collected in each water system. A percentile is a value on a scale of 100 that indicates the percentage of a distribution that is equal to or below it. For Dering Harbor Water District (Distribution Area 64), the 90th percentile is found by averaging the two highest concentrations.

Compound	Unit of Measure	MCL	G Acti	on Level	Likely	Source
Lead	ug/l	0		15.0	Household	l plumbing
Location	Violation Yes/No	Date of Sampling	Number of Samples		90th Percentile Value (ug/l) <sup>1,2</sup>	No. of Samples Over Action Level
SCWA	No	8/6-9/12	56	ND-3.95	1.28	0
Fire Island	No	7/11-8/17	22	ND-5.62	4.78	0
Stony Brook	No	8/16-9/11	20	ND-11.4	1.33	0
Riverside	No	8/13-8/22	15	ND-1.66	ND	0
E. Farmingdale	No	8/20-8/29	22	ND-8.15 1.22		0
Dering Harbor	No	8/6-8/14	07	ND-2.03	1.62	0

- (1) The 90th percentile value is equal to or greater than 90% of the lead values detected in the water system.
- (2) In this case, 141 total samples were collected from the water systems shown above and the 90th percentile values ranged from ND to 11.4 ug/l for lead. The action level for lead was not exceeded at any of the 141 sites tested.

Compound	Unit of Measure	MCL	G Act	ion Level	Likely Source			
Copper	mg/l	1.3		1.3	Household plumbing			
Location	Violation Yes/No	Date of Sampling	Number of Samples	Results mg/l	90th Percentile Value (mg/l) <sup>1,2</sup>	No. of Samples Over Action Level		
SCWA	No	8/6-9/12	56	0.0250-0.633	0.400	0		
Fire Island	No	7/11-8/17	22	ND-0.877	0.714	0		
Stony Brook	No	8/16-9/11	20	0.0302-0.753	0.485	0		
Riverside	No	8/13-8/22	15	0.0663-0.613	0.580	0		
E. Farmingdale	No	8/20-8/29	22	0.0420-0.536	0.459	0		
Dering Harbor	No	8/6-8/14	07	0.166-0.558	0.480	0		

- (1) The  $90^{th}$  percentile value is equal to or greater than 90% of the copper values detected in the water system.
- (2) In this case, 141 total samples were collected from the water systems shown above and the 90th percentile values ranged from ND to 0.877 mg/l for copper. The action level for copper was not exceeded at any of the 141 sites tested.

### **Iron and Manganese**

**Iron** is a common metal and a dietary mineral that is essential for maintaining human health. It is used in construction materials, in drinking water pipes, in paint pigments and plastics, and as a treatment for iron deficiency in humans. Iron can be elevated in drinking water in areas where there are high concentrations of iron in soil and rocks, and where iron salts are used in the water treatment process. Iron can also get into drinking water from corrosion of cast iron, steel, and galvanized iron pipes used for water distribution. Elevated levels of iron in water can result in a rusty color and sediment, a metallic taste, and reddish or orange staining.

Although iron is essential for good health, too much iron can cause adverse health effects. For example, oral exposure to very large amounts of iron can cause effects on the stomach and intestines (nausea, vomiting, diarrhea, constipation and stomach pain). These effects occur at iron exposure levels higher than those typically found in drinking water, and usually diminish once the elevated iron exposure is stopped. A small percentage of people have a condition called hemochromatosis, in which the body absorbs and stores too much iron. People with hemochromatosis may be at greater risk for health effects resulting from too much iron in the body (sometimes called "iron overload") and should be aware of their overall iron intake. The New York State standard for iron in drinking water is 0.3 milligrams per liter, and is based on the effects of iron on the taste, odor and appearance of the water.

Manganese is a common element in rocks, soil, water, plants, and animals. Manganese occurs naturally in water after dissolving from rocks and soil. It may also occur if manganese gets into surface or groundwater after improper waste disposal in landfills or by facilities using manganese in the production of steel or other products.

Manganese is an essential nutrient that is necessary to maintain good health. However, exposure to too much manganese can cause adverse health effects. There is some evidence from human studies that long-term exposure to manganese in drinking water is associated with nervous system effects in adults (e.g., weakness, stiff muscles and trembling of the hands) and children (learning and behavior). The results of these studies only suggest an effect because the possible influences of other factors were not adequately assessed. There is supporting evidence that manganese causes nervous system effects in humans from occupational studies of workers exposed to high levels of manganese in air, but the relevance of these studies to long term drinking water exposure is less clear because the exposures were quite elevated and by inhalation, not by injestion.

### Radionuclides and Radiological Monitoring

#### **Gross Alpha and Gross Beta**

Most drinking water sources have very low levels of naturally occurring radioactive elements called radionuclides. These levels are low enough not to be considered a public health concern. Radionuclides can be present in several forms called isotopes which emit different types of radioactive particles called alpha or beta. Radioactivity in water is measured in picoCuries per liter (pCi/L). The EPA has set the maximum contaminant level (MCL), the highest level allowed in drinking water, for gross alpha (all alpha emitters except uranium and radon) at 15 pCi/L. NYS considers 50 pCi/L of gross beta activity to be the level of concern for gross beta. The gross alpha and gross beta results for each distribution area are noted on page 26.

#### Tritium

Some radionuclides emit gamma (also called photon) radiation. Common byproducts from nuclear reactors and waste, such as cesium-137, emit gamma radiation (also called photon emitters). Due to differences in energy levels, the MCL in pCi/L for a particular photon emitter will depend on the type of radionuclide present. Tritium, a radioactive isotope of the element hydrogen, is a weak beta emitter. It occurs naturally in the environment in very low concentrations, and may also be produced during nuclear weapon explosions and as a byproduct from nuclear reactors. The EPA has set a 20,000 pCi/L MCL for tritium. In 2019

we monitored 29 wells near Brookhaven National Laboratory for gross alpha and beta particles, tritium, and gamma radiation. These wells are located in distribution areas 12, 20, and 39. The gross alpha and gross beta results for these areas are listed in the chart on page 26. There were no detections of tritium or gamma radiation in the 50 samples tested.

#### Radium-226 and Radium-228

Radium, a naturally radioactive metal, occurs at very low levels in virtually all rock, soil, water, plants, and animals. Radium-226 and radium-228 are isotopes of radium. The EPA has set a combined MCL of 5 pCi/L for radium-226 and radium-228. If radium-226 is not tested, the gross alpha measurement is substituted for radium-226 to determine compliance with the MCL. Some people who drink water containing radium-226 or radium-228 in excess of the MCL over many years may have an increased risk of cancer.

From October 2007 through 2009, we monitored a well in each aquifer at all our well fields for gross alpha, gross beta and radium-228 as required, and presented the results for each year in our Drinking Water Quality Reports. Since that time, quarterly monitoring at new well fields or at new wells placed at a well field where the aquifer had not been monitored previously and continuing monitoring on existing wells as required has been performed. The results for each distribution area are noted in the chart on page 26.

#### Radon

Radon, a naturally occurring radioactive gas found in soil and outdoor air, may also be found in drinking water and indoor air. Some people exposed to elevated radon levels from sources including drinking water may, over many years, have an increased risk of developing cancer. The main risk from radon is lung cancer entering indoor air from soil under homes. For further information, call the state radon program at (800) 458-1158 or call the EPA's Radon Hotline at (800) SOS-Radon. In 2019 we monitored for radon at 79 locations throughout our distribution system. The results for each distribution area are noted in the chart below. The test results ranged from ND to 238 pCi/L of radon. Currently there is no MCL for radon. The EPA is proposing to require water suppliers to provide water with levels no higher than 4,000 pCi/L of radon.

### **2019 Radiological Test Results (All Distribution Areas)**

Detected Compound		GROSS ALPHA Erosion of Natural			GROSS BETA Natural deposits, man-				RADON-222				RADIUM-226 Erosion of Natural					JM-228		
Likely Source	Ere		of Natu posits	ıral			posits, missio				occurr ctive ga		Er		of Natu oosits	ıral	Ere		of Natu osits	ıral
MCL			15				50			ı	N/A			5					5	
MCLG			0				0				0				0		0			
Unit of Measure		р	Ci/L			p(	Ci/L			р	Ci/L			p(	Ci/L		pCi/L			
Weasare	Ran	ge o	f Read	ings	Ran	ige of	Read	ings	Ran	ige of	f Readi	ngs	Ran	Range of Readings		Range of Readings			ings	
Distribution			Average				Average		Low		Average				Average					
Area		Value	Value	Tests	Value	Value	Value	Tests	Value	Value	Value	Tests	Value		Value	Tests	Value	Value	Value	Tests
1 4	ND ND	ND ND	ND ND	23	ND ND	3.28 ND	ND ND	23	ND ND	157 ND	ND ND	11	ND ND	1.01 ND	ND ND	12 1	ND ND	ND ND	ND ND	12 1
5	1.69	1.69	1.69	1	ND	ND	ND	1	ND	ND	ND	1	NA	NA	NA	0	NA	NA	NA	0
6	ND	ND	ND	3	ND	ND	ND	3	ND	158	104	2	ND	ND	ND	1	ND	ND	ND	1
7	ND	ND	ND	1	ND	ND	ND	1	ND	ND	ND	1	NA	NA	NA	0	NA	NA	NA	0
8	ND	ND	ND	2	ND	ND	ND	2	ND	ND	ND	1	ND	ND	ND	1	ND	ND	ND	1
9	ND	ND	ND	5	ND	ND	ND	5	ND	ND	ND	2	ND	ND	ND	3	ND	ND	ND	3
10	ND	2.64	ND	5	ND	2.66	ND	5	ND	ND	ND	2	ND	1.08	ND	3	ND	1.58	ND	3
11	ND	7.84	1.94	20	ND	4.62	2.61	20	ND	ND	ND	2	ND	2.07	1.08	18	ND	3.63	1.54	18
12	ND	9.18	ND	53	ND	2.53	ND	53	ND	163	ND	13	ND	ND	ND	19	ND	ND	ND	19
14	ND	ND	ND	3	ND	ND	ND	3	ND	ND	ND	2	ND	ND	ND	1	ND	ND	ND	1
15	ND	2.59	ND	17	ND	2.50	ND	17	ND	ND	ND	6	ND	ND	ND	11	ND	ND	ND	11
20	ND	8.49	ND	30	ND	2.09	ND	30	ND	ND	ND	5	NA	NA	NA	0	NA	NA	NA	0
23	ND	ND	ND	15	ND	3.08	ND	15	ND	238	109	6	ND	ND	ND	9	ND	ND	ND	9
26	ND	ND	ND	3	ND	2.23	ND	3	ND	176	132	3	NA	NA	NA	0	NA	NA	NA	0
30	ND	ND	ND	5	ND	3.16	2.18	5	ND	197	ND	3	ND	ND	ND	2	ND	ND	ND	2
32	ND	ND	ND	2	ND	ND	ND	2	ND	ND	ND	1	ND	ND	ND	1	ND	ND	ND	1
34	ND	ND	ND	2	ND	ND	ND	2	NA	NA	NA	0	ND	ND	ND	2	ND	ND	ND	2
35	ND	ND	ND	2	ND	2.19	ND	2	ND	ND	ND	1	ND	ND	ND	1	ND	ND	ND	1
39	ND	ND	ND	3	ND	ND	ND	3	ND	ND	ND	1	NA	NA	NA	0	NA	NA	NA	0
44	ND	ND	ND	1	ND	ND	ND	1	ND	ND	ND	1	NA	NA	NA	0	NA	NA	NA	0
53	ND	ND	ND	8	ND	3.36	2.03	8	ND	ND	ND	4	ND	ND	ND	4	ND	ND	ND	4
54	ND	ND	ND	6	ND	ND	ND	6	ND	ND	ND	5	ND	ND	ND	1	ND	ND	ND	1
57	ND	ND	ND	2	ND	ND	ND	2	ND	ND	ND	1	ND	ND	ND	1	ND	ND	ND	1
64	NA	NA	NA	0	NA	NA	NA	0	NA	NA	NA	0	NA	NA	NA	0	NA	NA	NA	0
EFWD	ND	2.48	ND	4	ND	ND	ND	4	ND	109	ND	2	ND	1.32	ND	2	ND	1.01	ND	2
RSWD	ND	ND	ND	1	ND	ND	ND	1	ND	ND	ND	1	NA	NA	NA	0	NA	NA	NA	0
SBWD	ND	ND	ND	2	ND	ND	ND	2	ND	116	ND	2	NA	NA	NA	0	NA	NA	NA	0







#### **Nitrate**

Nitrate naturally occurs in a number of foods, particularly vegetables. It is also used as preservatives in meats such as bacon. Nitrate is also used to make lawn, garden and agricultural fertilizers and is found in sewage and wastes from farm animals. It generally gets into drinking water by runoff into surface water or by leaching into groundwater after application or after improper sewage or animal waste disposal. Infants are particularly sensitive to nitrate. High levels of nitrate in drinking water have caused serious illness and sometimes death in infants under 6 months of age. The serious illness occurs because nitrate is converted to nitrite in the body and nitrite reduces the ability of the infant's blood to carry oxygen. Symptoms of the illness can develop rapidly and include shortness of breath and blueness of the skin (blue baby condition). Exposure to nitrate in drinking water at levels above 10 milligrams per liter (10 mg/L) increases the risk of developing the illness. Because the effects of nitrate and nitrite are additive, water containing more than 10 mg/L of total nitrate/nitrite should not be used to prepare infant formula or other beverages for infants. To ensure the quality of our drinking water, we monitor more frequently than required. The 2019 nitrate results for each distribution area are noted on pages 44 - 53.

# Go Green: Sign Up for e-Billing Today!



Even when you're paying bills, you can be helping the environment. The Suffolk County Water Authority now offers e-Billing, a quick, easy and environmentally-friendly way to pay your water bill.

With e-Billing, you can manage various aspects of your water account without leaving a paper trail. You can receive your bill electronically; set up automated payments from your checking or savings account; make a one-time payment; and view your current and past bills online.

For more information or to sign up, go to www.scwa.com.

#### SPECIAL INFORMATION FOR IMMUNO-COMPROMISED INDIVIDUALS

Some people may be more vulnerable to disease causing microorganisms or pathogens in drinking water than the general population. Immuno-compromised persons such as persons with cancer undergoing chemotherapy, persons who have undergone organ transplants, people with HIV/AIDS or other immune system disorders, some elderly, and infants can be particularly at risk from infections. These people should seek advice from their health care provider about their drinking water. EPA/CDC guidelines on appropriate means to lessen the risk of infection by Cryptosporidium, Giardia and other microbiological contaminants are available from the EPA's Safe Drinking Water Hotline at (800) 426-4791. Individuals who think they may have cryptosporidiosis or giardiasis should contact their health care providers immediately. New York State law requires water suppliers to notify their customers about the risks of cryptosporidiosis and giardiasis. Cryptosporidiosis and giardiasis are intestinal illnesses caused by microscopic parasites found in surface water and groundwater under the influence of surface water. There have been no known outbreaks of cryptosporidiosis or giardiasis linked to any public water supplies in Suffolk County. For more information on cryptosporidiosis and giardiasis, please contact the Suffolk County Department of Health Services at (631) 852-5810.

### WHAT'S NEW AT SCWA

# SCWA Receives Approval for PFOA/PFOA Test That is Faster, Less Expensive and Detects to a Lower Level

# <u>State Department of Health Allows Method That Detects Perfluorinated Compounds at</u> Two Parts-Per-Trillion



The Suffolk County Water Authority has received approval from the New York State Department of Health to use a test method developed in-house that will not only detect perfluorinated compounds such as PFOS and PFOA down to lower levels than current methods but will also save time and money.

SCWA received approval from the state for a testing method that bypasses the U.S. Environmental Protection Agency-approved solid phase extraction in favor of a method by which the sample collection is injected directly into a highly sensitive mass spectrometer. Eliminating solid phase extraction is not only quicker and less expensive but detects the contaminants down to two parts-per-trillion, which is significantly lower than the EPA method.

"New York State generally does not approve methodologies, so we're very proud to have our method approved for use," said SCWA Director of Water Quality and Laboratory Services, Kevin Durk. "We feel the method we developed will serve as a great tool in our efforts to address the contamination of Long Island's groundwater by perfluorinated compounds."

SCWA is not the first to use direct injection for chemical testing but is the first to receive approval for its use in New York State to test for perfluorinated compounds. In addition to testing for PFOS and PFOA, the method can also be used for approximately 10 additional perfluorinated compounds, though the additional compounds are not as potentially toxic as PFOS and PFOA.

PFOS and PFOA are fluorinated organic chemicals used to make carpets, clothing, furniture fabrics, paper packaging for food and non-stick cookware, among other products. They have also been used in various industrial processes and in firefighting foams. Both are considered to be potentially carcinogenic by the EPA.

Although there is currently no chemical specific maximum contaminant level for PFOS/PFOA, SCWA removes the chemicals from the water supply when detected with granular activated carbon or resin. "The approval of this test method is just the latest example of the extraordinary measures taken by the Suffolk County Water Authority to ensure the safety of our customers' drinking water," said SCWA Chairman Patrick G. Halpin. "When it comes in particular to emerging contaminants, no one is doing more to protect the public health than SCWA." SCWA is currently pursuing a patent for its PFOS/PFOA test method.

### WHAT'S NEW AT SCWA

### **SCWA Wins National Award for Sustainability**



The Suffolk County Water Authority has been honored by the Association of Metropolitan Water Agencies with the Sustainable Utility Management Award, the highest honor awarded by the organization.

SCWA Deputy Chief Executive Officer for Operations Joseph Pokorny accepted the award on SCWA's behalf at AMWA's Executive Management Conference in Newport, Rhode Island last week. The award recognizes water utilities that have made a commitment to management that achieves a balance of innovative and successful efforts in areas of economic, social and environmental endeavors.

"Sustainability is at the heart of every decision we make at SCWA, so to be recognized by AMWA for our efforts in this area was incredibly gratifying for us," SCWA Chief Executive Officer Jeffrey W. Szabo said. "Whether it's reducing our carbon footprint or taking steps to protect our sole source aquifer, we know how critical it is to ensure future generations of Long Islanders have access to the same great water we provide today."

AMWA pointed to the SCWA's new tiered-rate structure, which incentivizes customers to use water judiciously, as well as its "Water Wise" programs, which provide customers with customized water-saving plans and financial incentives for buying water-saving devices. Judges also cited SCWA's strong public outreach programs such as its education center and WaterTalk program, both of which help Suffolk residents understand the importance of protecting our precious water supply.

"AMWA awards spotlight the exceptional advances of public drinking water utilities that lead the nation toward sustainability through innovative management practices, executive leadership and employee commitment," said AMWA President Steve Schneider, General Manager of Saint Paul Regional Water Services. "Communities that rely on AMWA's 2019 award winning utilities for safe, clean drinking water can also take pride in their outstanding utility management performance."

The Sustainable Utility Management Award is the third award SCWA has received from AMWA after winning the Association's Platinum Award in 2015 and Gold Award in 2017.

### WHAT'S NEW AT SCWA

### Water Main Project to Provide Major Supply Boost, Central Pine Barrens Water, to Westhampton Area



The Suffolk County Water Authority is nearing the completion of the longest 24-inch diameter water main project in its history, a project that will bolster the water supply available to the Westhampton area and bring high quality water straight from the heart of the Central Pine Barrens. The project will connect the water system in the Northampton/Riverside/Flanders area to the system in the Westhampton area via a new 14,000-foot water main currently being installed on Speonk Riverhead Road. When it goes into service, which is expected to occur in July, the new pipe will connect water main on County Road 51 in Northampton to water main on Old Country Road in Speonk with the capacity to transport as much as two million gallons per day.

In addition to bringing to the Westhampton area water from the core of the Central Pine Barrens, the project will a provide a tremendous supply boost that will help alleviate supply concerns during the early morning hours of hot summer days, when many residents tend to activate automated lawn watering systems. Last year, during a particularly dry stretch, SCWA requested that area residents voluntarily reduce their water use to help alleviate stress on local water infrastructure. The interconnection will also benefit residents of Northampton, Riverside and Flanders, providing increased available supply in those communities as well.

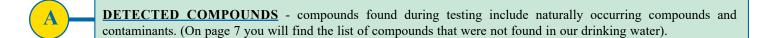
SCWA Chairman Patrick Halpin joined State Senator Kenneth LaValle, Assemblyman Fred Thiele Jr., County Legislator Bridget Fleming and Town of Southampton Supervisor Jay Schneiderman at the project site to review progress.

"This project exemplifies our mission at the Suffolk County Water Authority—to ensure that an ample supply of the highest quality water is always available to our customers," Halpin said.

"Water is our most valuable resource and we appreciate the talents, forethought, and infrastructure of the SCWA in providing high quality water to our area," Fleming said.

# HOW TO READ YOUR WATER QUALITY DATA

Naturally Occurring Compounds as well as Contaminants							Distribution Area 4				
Detected Compound	Likely Source	MCL	MCLG	Unit of Measure	Range Of Readings			<u>ngs</u>			
	B		C	D	Low Value	High Value	Avg. Value	No. Of Tests			
Inorganics											
Alkalinity to pH 4.5mg CaCO3/L		n/a	n/a	mg/L	30.4	54.2	40.1	8			
Aluminum	Naturally occurring	n/a	n/a	mg/L	0.02	0.09	0.06	14			
Ammonia, free	Some fertilizers, septic systems	n/a	n/a	mg/L	ND	ND	ND	8			
Arsenic	Erosion of natural deposits	10	0	ug/L	ND	ND	ND	14			
Barium	Erosion of natural deposits	2	2	mg/L	ND	ND	ND	14			
Boron	Naturally occurring	n/a	n/a	mg/L	ND	0.11	ND	43			
Bromide	Naturally occurring	n/a	n/a	mg/L	ND	ND	ND	14			
Cadmium	Natural deposits, galvanized pipe	5	5	ug/L	ND	ND	ND	14			
Calcium	Naturally occurring, pH control	n/a	n/a	mg/L	ND	1.0	0.5	43			
CO2, calculated	Naturally occurring	n/a	n/a	mg/L	0.6	19.2	8.9	8			
Chloride	Naturally occurring, salt water intrusion	250	n/a	mg/L	2.3	3.2	3.0	14			
Chromium, total	Natural deposits	100	100	ug/L	ND	0.61	ND	14			
Cobalt-59	Naturally occurring	n/a	n/a	ug/L	ND	ND	ND	14			
Color	Naturally occurring metals or minerals	15	n/a	Color Units	ND	7	ND	8			
Copper	Household plumbing	AL=1.3	1.3	mg/L	ND	0.03	ND	14			
Dissolved Solids, total	Naturally occurring minerals and metals	n/a	n/a	mg/L	59	88	69	11			
Fluoride	Erosion of natural deposits	2.2	n/a	mg/L	ND	ND	ND	14			
Hardness, total	Measure of the calcium and magnesium	n/a	n/a	mg/L	ND	2.8	ND	43			
Hexavalent Chromium	Erosion of natural deposits	n/a	n/a	ug/L	ND	0.67	0.13	12			
Iron	Naturally occurring	300	n/a	ug/L	186	495	259	43			
Lead	Household plumbing, lead solder	AL=15	0	ug/L	ND	ND	ND	14			
Lithium	Naturally occurring	n/a	n/a	ug/L	3.5	4.2	3.8	14			
Magnesium	Naturally occurring	n/a	n/a	mg/L	ND	ND	ND	43			
Manganese	Naturally occurring	300	n/a	ug/L	ND	ND	ND	43			
Molybdenum	Naturally occurring	n/a	n/a	ug/L	ND	ND	ND	14			
Nickel	Alloys, coatings manufacturing, batteries	100	n/a	ug/L	ND	ND	ND	14			
Nitrate	Natural deposits, fertilizer, septic tanks	10	10	mg/L	ND	ND	ND	14			
Perchlorate	Fertilizers, solid fuel propellant, fireworks	15	5	ug/L	ND	ND	ND	8			
Phosphate, total	Added to keep iron in solution	n/a	n/a	mg/L	ND	0.36	0.29	43			
рН	Measure of water acidity or alkalinity	n/a	n/a	pH Units	6.5	8.2	7.1	8			
pH, field	Measure of water acidity or alkalinity	n/a	n/a	pH Units	7.0	8.5	7.4	8			
Potassium	Naturally occurring	n/a	n/a	mg/L	1.04	1.44	1.23	43			
Silicon	Naturally occurring	n/a	n/a	mg/L mg/L	4.0	4.4	4.2	14			
Sodium	Naturally occurring	n/a	n/a	mg/L mg/L	11.4	39.3	19.8	43			



- B <u>LIKELY SOURCE</u> where the detected compound might come from.
- MAXIMUM CONTAMINANT LEVEL (MCL) the highest amount of a compound allowed in drinking water.

  MAXIMUM CONTAMINANT LEVEL GOAL (MCLG) there is no known or expected health risk for a compound in drinking water below this level.

### HOW TO READ YOUR WATER QUALITY DATA



<u>UNITS OF MEASURE</u> - metric units used to describe the amount of the compound present (see chart below for definitions).

E

#### **DISTRIBUTION AREA**

SCWA's service area, all the areas we supply water to, is divided into 27 distinct geographical areas called Distribution Areas. Each area is numbered. The map on pages 42 and 43 shows the boundaries of each area.

On pages 33 to 40 is the Distribution Area Index which lists all SCWA Distribution Areas by town. Some towns have more than one Distribution Area so please read carefully. Once you know the Distribution Area number for your home, school, business or other area of interest, you can then find the water quality results in the tables located on pages 44 through 53.

F

#### RANGE OF READINGS FOR DETECTED COMPOUNDS

<u>Low Value</u> - the lowest amount of the chemical found in all water samples collected during the year for the distribution area noted.

High Value - the highest amount of the chemical found in all water samples collected during the year for the distribution area noted.

<u>Average Value</u> - the average amount of the chemical found in all the water samples collected during the year for the distribution area noted. This is the amount of the chemical that would typically be present in your drinking water on any given day during the year.

No. of Tests - the total number of water samples collected for the chemical during the year in the distribution area noted.

Smaller distribution areas that have few wells will have fewer samples collected during the year than large distribution areas with many wells.

G

#### **TYPES OF DETECTED COMPOUNDS**

Broad categories based on chemical characteristics.

### Water Quality Data Key Terms and Definitions

Maximum Contaminant Level (MCL): The highest level of a contaminant that is allowed in drinking water. MCLs are set as close to the MCLG as possible.

Maximum Contaminant Level Goal (MCLG): The level of a contaminant in drinking water below which there is no known or expected risk to health. MCLGs allow for a margin of safety.

**Action Level (AL):** The concentration of a contaminant which, if exceeded, triggers treatment or other requirements which a water system must follow.

Micrograms per liter (ug/L): corresponds to one part of liquid in one billion parts of liquid (parts per billion - ppb).

Milligrams per liter (mg/L): corresponds to one part of liquid in one million parts of liquid (parts per million - ppm).

Nanograms per liter (ng/L): corresponds to one part of liquid to one trillion parts of liquid (parts per trillion - ppt).

**Picocuries per liter (pCi/L):** Picocuries per liter is a measure of the radioactivity in water.

**Nephelometric Turbidity Unit (NTU):** A measure of the clarity of water. Turbidity in excess of 5 NTU is just noticeable to the average person.

Micromhos per centimeter (umho/cm): A measure of the total amount of naturally occurring minerals in the water.

n/a: Not Applicable

**ND:** Not Detectable at testing limit.

### **How To Use This Index**

This index lists all SCWA distribution areas for the water quality results on pages 44 through 53. Pages 31 and 32 have a guide for understanding your water quality and page 7 lists compounds that were <u>not</u> found in our drinking water.

Find the town or community of interest in the first column labeled "TOWN". Next to the town under the second column labeled "DISTRIBUTION AREA", is a number. This is the number of the Distribution Area which serves water to your home, school, business or other area of interest. You can then find this Distribution Area in one of the water quality tables located on pages 33 through 40. Many of the towns listed in this index are served by more than one Distribution Area, so please read the street descriptions carefully.

The map on pages 42 and 43 shows the boundaries of each area. If you locate your town or community, you can use the map rather than the Index to find your Distribution Area. Also listed on the map are the number of wells which serve each Distribution Area.

TOWN	Distribution Area
Amagansett Areas except Fresh Pond Rd (S of Deep Woods Ln), Hawks Nest Ln, Canvasback Ln, Abraham's Landing (E. of Fresh Pond Rd), Devonshire Ln, Katie Ln, W. side of Cross Hwy.	23
Amagansett Fresh Pond Rd (S of Deep Woods Ln), Hawks Nest Ln, Canvasback Ln, Abraham's Landing (E. of Fresh Pond Rd), Devonshire Ln, Katie Ln, W. side of Cross Hwy.	57
Amityville, North Amityville	1
Atlantique, Fire Island	53
Babylon	1
Bay Shore, North Bay Shore, West Bay Shore, Brightwaters	1
Bayport	1
Bellport, North Bellport, West Bellport S. of Sunrise Hwy. and a small area N. of Sunrise Hwy. E. of C.R. 101 (Patchogue Yaphank Rd.), W. of Station Rd. up to and including Harrison Ave. but excluding the outlet mall.	1
Bellport North of Sunrise Hwy. (except area noted above)	12
Blue Point	1
Bohemia S. of Veterans Hwy. (except area below)	1
Bohemia N. of Veterans Hwy.; additionally, S. of Veterans Hwy. around Connetquot H.S., on or W. of Sycamore Ave. and N. of Connetquot State Park.; Also Locust Ave. S. of Veterans Hwy. to Union St.; Orville Dr. S. to Church St., and including, Wilbur Pl.; Johnson Ave. S. to Church St. including Keyland Ct., Corporate and Aero Drives.	12
Brentwood, Edgewood (Heartland Industrial Park)  Area W. of Sagtikos and N. of LIRR. Includes Heartland Industrial Park area N. to Dix Hills Water District. Also W. of Sagtikos and S. of LIRR E. of, or on, Carll's Path, S. to Grand Blvd. then, E. along Grand Blvd. to Commack Rd., then all areas accessible from Grand Blvd. N. of, but not on, Crossway Dr. and / or Headline Rd. W. to the Babylon town line. Also E. of Sagtikos and S. of L.I.E. (Rte. 495) to LIRR / Pine Aire Dr. Includes area S. of LIRR along North Gardiner Dr. to Hemlock Dr., E. along Elm Dr., to Elsie Dr., S. to Flo Dr. Also N. of Sweenydale Ave., and Massachusetts Ave., E. to Forks Rd. on New Hampshire Ave., E. to, but not including, Illinois Ave. on Wisconsin Ave. and Michigan. S.E. along Candlewood Rd. to Hilltop Dr.	12
Brentwood Water District	12
Brentwood All other Southern or Western Brentwood areas	1
Bridgehampton, Scuttlehole S. of LIRR.; on, or off of, Snake Hollow Rd., the southern half of Mitchell Ln., or the entire length of Sag Harbor Tpke. and cross streets to the east.	23

TOWN	Distribution Area
Bridgehampton, Sag Harbor W. of, but not on, Sag Harbor Tpke. S. of Scuttlehole Rd.; on, off of, or N. of LIRR; Brick Kiln Rd. N. to Saint Andrews Cemetery. Stony Hill Rd. and served areas west of Noyac Rd., N. to intersection with Stony Hill Rd. (see also "Sag Harbor").	23
Brookhaven S. of Sunrise Hwy. and W. of Carmans River (S. to Great South Bay)	1
Camp Hero, Montauk Point	26
Center Moriches	20
Centereach, South Centereach Centereach - All areas S. and / or W. of Nichols Rd. and E. of, but not on Washington Ave. South Centereach - N. of Wanda Terrace, Linden Ln., Grendon Ln., Hermart Ln., Crossover Dr., Peak St., Northfield Dr., W. of Morris Ave., E. of "C" St., and S. of Portion Rd., only.	12
Centereach, South Centereach Centereach - Includes N. and S. Centereach. Areas S. of, but not on, Middle Country Rd. and / or on, or W. of, Bob Rd. and Washington Ave. South Centereach - S. of Wanda Terrace, Linden Ln., Grendon Ln., Hermart Ln., Crossover Dr., Peak St., Northfield Dr., W. of "C" St., and S. of Portion Rd. only.	15
Centerport N. of, W. of, or on, Old Field Rd. or Centerport Rd.	6
Centerport  N. of, or on Harbor Circle; W. of, or on, Ft. Salonga Rd. or Washington St. (S. of this area is Greenlawn Water District)	8
Central Islip	12
Cherry Grove, Fire Island	54
Cold Spring Harbor	6
Commack Area W. of Sunken Meadow State Pkwy., N. of or on Burr Rd. Also area E. of Town Line Rd. but W. of Sunken Meadow Pkwy. S. to and including Hubbel St. and N. of Vance St.	10
Commack, East Commack E. of Sunken Meadow State Pkwy., N. of Northern State Pkwy.	11
Copiague, Amity Harbor	1
Coram, Gordon Heights  Except area, on, or off of, Granny Rd. E. between Rte. 112 and Coram Yaphank Hill Rd. Also areas on Rte.  112 S. of Granny Rd. Includes all areas W. of Rte. 112 S. to Horseblock Rd.	15
Coram S. of Horse Block Rd. and Country Rd. (includes southern areas not covered above).	12
Corneille Estates, Fire Island	53
Cutchogue Mathews La. and Dylan Terrace area	30
Davis Park, Fire Island	54
Deer Park (All areas S. of LIRR not covered below)	1
Deer Park All areas N. of LIRR. Also area S. of LIRR E. of or on Carll's Path, S. to Grand Blvd. then, E. along Grand Blvd. to Commack Rd., then all areas accessible from Grand Blvd. N. of, but not on Crossway Dr. and / or Headline Rd. to the Babylon town line (Including all areas N. to Dix Hills Water District).	12
Dering Harbor Water District	64
Dunewood, Fire Island	53

TOWN	Distribution Area
East Farmingdale Water District	EFWD
East Hampton (except Sag Harbor and Montauk area), Freetown Springs All areas from the town line E. to, but not including, Hither Hills State Park or points E.,	23
East Islip	1
East Marion	30
East Moriches	20
East Northport S. of Middleville Rd., W. of Sagtikos Pkwy., W. to boundary with Greenlawn Water District near Elwood Rd.	10
East Quoque, Oakville	20
East Setauket N. or E. of LIRR; N. or W. of Hulse Rd. or California Ave.	14
East Setauket (South Setauket) S. of LIRR; Hulse Rd., Canterbury Ct.; E. of, or on, California Ave., S. of N. Country Rd. from California Ave. E.	15
Eastport S. of Sunrise Hwy.	20
Eastport N. of Sunrise Hwy.	12
Fair Harbor Water District, Fire Island	53
Farmingville S. of Horseblock Rd., N. of, or on, Horseblock Rd., W. of Berkshire Dr., W. of, or on, Roberta Ave, S. of Rutgers Rd & Fourth St, E. of Waverly Ave, Columbus Ave, & Eton Rd, N. of Portion Rd & Campus Dr.	12
Farmingville N. of, or on, Horseblock Rd., E. of Berkshire Dr.	15
Flanders  Areas E. of Rte 105, on or N. of Kings Pl./Grant Ct. and easterly ponds, S. of Peconic Bay, E. of Goose Creek, Flanders & Birch Creek County Parks.	20
Great River, Great River North Great River North - W. of, or on Connetquot Ave., S. of Babylon St.; E. of Connetquot Ave., S. of Atlantic St.	1
Great River North N. of, or on, Atlantic St. and N. of, or on Babylon St.	12
Greenport	30
Halesite	6
Hauppauge, South Hauppauge	12
Holbrook, East Holbrook From LIRR S. to areas N. of Veterans Hwy. (Rte. 454) or N. of Patchogue Holbrook Rd. except: Lincoln Ave. N. of Veterans Hwy on or off of, Grundy Ave. S. of Pearl St. Also, Eastern Holbrook, E. of Nicolls Rd. or Woodside Ave. Does not include areas S. of Woodside that are E. of Waverly Ave. Also, W. of Nicolls Rd. on Greenbelt Parkway and N. of Inverness Rd. All other East Holbrook areas N. of Inverness Rd. On, or off of, Shadow Grove, Santa Anita, Sequoia Way.	12
Holbrook, South Holbrook W. of Nicolls Rd. on, or off of, Greenbelt Parkway S. of, or on, Inverness Rd. All areas S. of Inverness Rd. E. of Broadway.	1
Holtsville	12

TOWN	Distribution Area
Huntington, E. Huntington, E. Neck, W. Neck, Lloyd Harbor, Lloyd Neck Huntington Station (Greater Huntington Area; includes portions of, Huntington Station. Various smaller areas within the greater Huntington area are further subdivided and described in subsequent entries. Read all entries to determine the appropriate zone) Starting at the Nassau-Suffolk border by Cold Spring Harbor; N. of, on, and W. of, Saw Mill Rd. or Snowball Dr., E. or N. of Woodchuck Hollow; N. of Rogues Path (W. 11th Rd. and E. 11th Streets) or N. of Pulaski Rd. near Park Ave.; N.W. of Whitson and / or Lake Rds.; N.W. of, but not on, Old Field Rd. up to Centerport Harbor.	6
<b>Huntington</b> (Includes northern portions of Huntington Station. Read all entries to determine the appropriate distribution area). Areas E. of Hawkhurst, Rancher Pl., N. of E. 10th / E. 11th St., W. of Algonquin Dr., Osage Dr., and Park Ave., S. of Columbia Ave & Olive St.	7
Huntington (Rte. 110 / New York Ave. corridor in Huntington Village) Areas S. or E. of the intersection of W. Shore Rd. and Mill Dam Rd., E. of, or on Wall St. N. of Main. St., E. of Woodbury Rd., S. of Main St. but N. of High St.; N. of High St. or Dewey St., W. of but not on Spring Rd., N. to New York Ave. at Madison St., N. along both sides (about 1 block deep on E. side) of New York Ave. to and including, Young's Hill Rd., then N. including the area, and all streets, from Huntington Harbor shoreline E. to, but not including, Huntington Bay Rd.; then N. to the Huntington Bay Village Boundary (near Castle Harbor Ct., Bay Rd.)	5
Huntington Bay (Village of) Starting at the southern Village boundary at the intersection of Locust Ln. and Bay Rd.; areas W. of, but not including, Locust Ln.; N. to Upper Dr., then area W. of, and including Locust Ln., N. to coast.	5
<b>Huntington Bay</b> (parts of Village and surrounding area not contained in previous entry) E. of Bay and Locust Rds.; includes most of Halesite area, Crescent Beach, Knollwood Beach, and all areas around Centerport Harbor including Little Neck Rd.	6
Huntington (Half Hollow Hills and East Half Hollow Hills) S. of Strathmore Park (on, or off of, Burrs Ln.) or S. of Otsego Park on, or off of, Commack Rd.; S. of Euclid Ave., S. of Plymouth St., S. or E. of Seamans Neck Rd., Seneca Ave., Oakfield Ave. or Pine Acres Blvd.	12
Huntington (Huntington Manor) N. or W. of: North St., Columbia St., Tower St.; W. or S. of New York Ave. (Near Holdsworth Dr.), S. of, but including; Semon, Pine, Soundview, and Walnut Rds.; E. of Hawkshurst and Woodchuck Hollow Rds.	6
Islandia	12
Islip, Islip Terrace	1
Kings Park E. of Sunken Meadow Pkwy., S. of E. Northport Rd. and or Old Dock Rd., E. to boundary with Smithtown Water District.	11
Kings Park E. of Sunken Meadow Pkwy., N. of E. Northport Rd., Main St. (Rte. 25A), N and W along Old Dock Rd.; Includes areas N. along Kohr Rd. but S. of Valley Cedar Pl.	10
Kings Park N. of the other two Kings Park areas, to the coast, includes the coastal end of the Dock Rds.	9
Kismet, Fire Island	4
Lake Grove S. of Middle Country Rd. (Rte. 25) Also the neighborhoods N. of Middle Country Rd. accessed from Deitz Rd., New Holmstead Rd., Hawkton Pl. or Stony Brook Rd. S. of Hawk or Renown St., All areas E. of Stony Brook Rd. in zip code 11755.	12
Lake Grove Areas N. of Middle Country Rd and Rte 347 between Cambon Ave. (on the west) and Moriches Rd. (on the East) N. to Gordons Gate, Aesop La., and Glen Hill. All areas N. of Middle Country Rd. (Rte. 25) within the Township of Brookhaven.	15

TOWN	Distribution Area
Lake Ronkonkoma, Sachem, Lakeland  Most of area except Cenacle of St. Regis and points east. Includes all areas and cul-de-sac accessible from Gatelot Ave., Sachem H.S. and areas N. of Smith Rd. W. of Sachem H.S. and E. to Balaton Ave. Then all areas N. of but not on Smith Rd.	12
Lake Ronkonkoma  Areas west of the Cenacle of St. Regis (west to Hawkins Rd, north to Smith St and south to Portion Road) and points east. Areas S. of Smith Rd. E. of Sachem H.S. Then all areas on or S. of Smith Rd. The numbered streets and lettered avenues on both sides of Holbrook Rd. and areas just E. and just W. of those streets adjacent to Portion Rd.	15
Laurel	30
Lindenhurst, North Lindenhurst	1
Lonelyville, Fire Island	53
Manorville, South Manor	12
Mastic N. of Sunrise Hwy.	12
Mastic S. of Sunrise Hwy.	20
Mastic Beach	20
Mattituck (Greater Mattituck Area) Includes Captain Kidd Estates.	30
Medford  Northern-most area: Areas along Coram and Yaphank Rd. Areas accessed from either Greentree Dr. off of Mill Rd., or from Bellport La. N. to Coram Hill and Coram.	15
Medford S. of and including, Horseblock Rd. Areas on Rte 112, not including Middle Island Rd. Area E. of Middle Island Rd. but S. of, or off of, Granny Rd., E. to intersection with Bellport Ave. and Mill Ave., E. along N. Dunton to Country Rd. E. along Mill Rd. but not including Bellport La., Greentree Dr. or areas N. (these are covered in Distribution Area 15). Also, all areas to the south and west of the area above, down to the intersection of North Ocean Ave and Bayside Blvd, then east along Bayside Blvd to Old Medford Ave; includes all areas east of Old Medford all areas N. and E. of Fish Ave and north of East Woodside, then east to include Thicket Rd., or Sunrise Hwy., E. to C.R. 101 / Patchogue-Yaphank Rd., Sills Rd., N. to Harrison Ave., E. along Harrison to Bellport Station Rd.	12
Middle Island	15
W. of, but not including, Miller Place-Yaphank Rd. or Middle Island Rd.	
Middle Island On, or E. of, Miller Place-Yaphank Rd. and on or N. of, Longwood Rd.	12
Middle Island On or E. of Miller Place-Yaphank Rd. and S. of Longwood Rd.	12
Miller Place	15
Montauk, Montauk Beach E. of Second House Rd., and on, or off of, East Lake Dr., N. of Montauk Point State Pkwy.; E. of Resource Recovery Center to, but not on, Dewitt Pl. or Dorset Dr. Montauk Beach - E. of Hither Hills State Park on Old Montauk Hwy. and Montauk State Blvd. All other SCWA service areas, and Camp Hero after July, 2008.	26
Moriches	20
Mount Sinai	15
New Suffolk	30
Nesconset	12

TOWN	Distribution Area
Nissequogue, Southwest Head of the Harbor N. of or on Spring Hollow Rd., N. of Quail Path. Buckingham Ct. and The Chase.	12
Nissequogue, Head of the Harbor, Western Head of the Harbor, Southwest Saint James South of Spring Hollow Rd., including Quail Path and areas south. Not including Nissequogue River Rd., Steep Bank Rd. Includes all areas on or off of Moriches Rd., Branglebrink Rd., Stone Gate and Old Post Rd., all areas on or off of 50 Acre Rd., Weatherhill La. and Weathercrest Ct., Frog Hollow and all roads off of Cord Wood Path. All areas not described herein are in Distribution Area 12. For Head of the Harbor, all areas except Buckingham Ct. and The Chase.	15
North Babylon	1
Northport On, W. of, or N. of, James, Bayview, Woodbine, or Fort Salonga Rds., W. of, but not on, Reservoir Rd.	8
Northport, Asharoken, Crab Meadow, Eatons Neck, Fort Salonga E. of, or on, Douglas Rd. and N. of Fort Salonga Rd. (except areas between Fort Salonga Rd. and Scudder Ave., Normandy Dr., Britney Ct., and Dover Place up to the intersection of Normandy Dr and Middleville Rd.)	9
Northport Areas off of, E. of, or on, Reservoir Ave. or Laurel Rd. between Fort Salonga Rd. and Scudder Ave.; S. of Fort Salonga Rd. or Middleville Rd. E. of Vernon Valley Rd. Also includes Normandy Dr., Britney Ct., and Dover Place up to the intersection of Normandy Dr and Middleville Rd.	10
Ocean Bay Park, Fire Island	54
Oakdale	1
Orient (Browns Hills only)	35
Patchogue, E. Patchogue, Hagerman (Includes Village of Patchogue) - N. to, and including Woodside Ave.	1
Patchogue, North - Area N. of Woodside Ave., and S. of L.I.E.(Rte. 495)	12
Peconic	30
Pilgrim State Psychiatric Center	12
Point O' Woods, Fire Island	54
Port Jefferson W. of Belle Terre Rd., on any cross street, N.E. or N.W. of Port Jefferson H.S.	14
Port Jefferson, Belle Terre All other areas not covered above	15
Port Jefferson Station, Terryville	15
Quogue	20
Remsenburg	20
Ridge, South Ridge	12
Riverside (Suffolk County Community College - Riverhead Campus)	20
Riverside Water District	RSWD
Rocky Point	15
Ronkoma	12
Sagaponack	23
Sag Harbor (includes Village of Sag Harbor), Bridgehampton  E. of Bayview Dr. W., Locust, Anchor, Clay Pit Rd. and Huntington Crossway, S. along Sag Harbor Tpke., W of Old Farm Rd., Sprig Tree Path and Whalers Dr. N. of Laurel Ln. and Middle Line Hwy., includes areas generally bounded by Joseph Francis Blvd., Carlisle Ln., Collingswood Dr. and N. of Kola Dr. Also includes all areas within actual Village boundaries (both Townships).	23

TOWN	Distribution Area
Saint James, Western Saint James Areas N. of, or on, Middle Country Rd., E. to and including Astor Ave. W. St. James area is W. of 50 Acre Rd., N. of LIRR to Nissequogue River Rd	12
Saint James Area N. of, or on, Middle Country Rd. and E. of Astor Ave.	15
Sayville	1
Selden, North Selden	15
Setauket, Poquott N. of LIRR tracks. Also includes the small group of cul-de-sacs N. of Lower Sheep Pasture Rd., E. off of Bennetts Rd. to the point where Pheasant Dr. meets Buckingham Way. Does not include area to N. E. of Stony Brook R.R. Station which is bounded by Quaker Path on the W., Ridgeway Ave. on the N., and N. Country Rd. both E. and S. of Ridgeway (see below for this area).	14
Setauket, South Setauket Includes area to N.E. of Stony Brook R.R. (S. Setauket) S. of LIRR; including on, or E. of, Quaker Path, S. of Ridgeway Ave., W. of N. Country Rd., and / or N. of N. Country Rd. All of South Setauket.	15
Shirley S. of Sunrise Hwy., E. of Carmans River	20
Shirley, North N. of Sunrise Hwy., E. of Carmans River	12
Shoreham Northern area of village; and Overhill Rd., Ashley La., Soundview Dr., Mary Pitkin Path and all points N., includes East Shoreham. Excludes areas shown below.	12
Shoreham Areas W. of village. Also includes part of village and area E. as follows: W. of South Gate on or off of Woodville Rd. N. to and including Suffolk Down or areas on or off of Briarcliff Rd. N. to Ashley La. or Soundview Dr.	15
Smithtown, Village of The Branch	12
Sound Beach	15
Southampton, North Sea	23
Southampton, Roses Grove All areas served by SCWA on, or off of Millstone Rd. north of Guyer Rd., continuing north to Noyack Rd., northwest on Roses Grove Rd to Noyac Rd., northeast on Noyac Rd. to Cedar Pt. Ln. (all streets on or off of Noyac Rd.)	34
Southampton, Noyack All areas served by SCWA on, or off of Millstone Rd. north of Scuttlehole Rd, south of Noyac Rd. All areas along Middle Line Hwy to the east to Deerfield Rd., south on Deerfield to Edge of Woods Rd.	44
Southold, Bayview (Except Browns Hills)	30
Speonk	20
Stony Brook, South Stony Brook	15
Stony Brook Water District	SBWD
Summer Club, Fire Island	53
The Pines, Fire Island	54
Wading River All areas served by SCWA.	12
Wainscott	23

TOWN	Distribution Area
West Babylon On, and off of, Wellwood Ave. (East side), N. up to Long Island Ave., S. along Belmont Ave., Lafayette Rd., and Livingston Ave.	1
West Islip	1
West Sayville	1
Westhampton (all areas except below)	20
Westhampton From the LIRR tracks N. to Sunrise Hwy., on, and off of, Old Riverhead Rd., (C.R. 31); All streets accessed from, or off of, Stewart Ave. across from Gabreski Airport.	32
Westhampton Beach	20
Wyandanch, Wheatley Heights (South of the LIRR)	1
Wyandanch, Wheatley Heights (North of the LIRR)	12
Yaphank, West Yaphank, East Yaphank, South Yaphank (Except Colonial Woods / Yaphank Woods) E. of Greentree Dr.,S. of Granny, Ashton, Bartlett, and Longwood Rds South Yaphank - Most areas S. to Sunrise Hwy. All areas west of but not on, Yaphank Ave. Includes Park and Crescent streets, and cross streets in area E. of Yaphank Ave., just south of railroad. All areas between railroad and LIE.	12
Yaphank, East Colonial Woods / Yaphank Woods and other areas accessed from William Floyd Pkwy.	12
Yaphank, South (includes South Haven) All areas on or off of both sides of Yaphank Ave. N. to intersection of Yaphank Ave. and Gerrard Rd. All of Gerrard Rd. and all other roads E. of Yaphank Ave. to South Haven County Park. All areas S. of Sunrise Hwy. Also, small area N. of Sunrise bounded by Patchogue-Yaphank / Sills Rd. (C.R. 101) on the west, Harrison Ave. on the N., Bellport Station Rd. on the E., and Sunrise Hwy on the S.	1



### NOTICES AND STATISTICS FOR WATER DISTRICTS THE SCWA OPERATES

### Special Notice for East Farmingdale Water District

The Suffolk County Water Authority assumed operation of the East Farmingdale Water District in October of 2010. Test results for the East Farmingdale Water District may be found on page 52 under Distribution Area EFWD and pertinent statistics are in the table shown below. Although this notice is being provided separately, please be assured information you read elsewhere in this booklet about the protections and services we offer to our customers applies to you as well.

# East Farmingdale Water District Statistics

Customers
Population Served
Miles of Main
Fire Hydrants
Water Used (Million Gallons)586
Average Annual Bill (234,278 gallons) \$688
Water Billed (Million Gallons)563
Percentage of Water Unaccounted for

# **Special Notice for Riverside Water District**

The Suffolk County Water Authority operates the Riverside Water District, and we serve 1,803 people there. Test results for the Riverside Water District may be found on page 52 under Distribution Area RSWD. Although this notice is being provided separately, please be assured information you read elsewhere in this booklet about the protections and services we offer to our customers applies to you as well.



### **Special Notice for Stony Brook Water District**

The Suffolk County Water Authority operates the Stony Brook Water District. Test results for the Stony Brook Water District may be found on page 53 under Distribution Area SBWD and pertinent statistics are in the table shown below. Although this notice is being provided separately, please be assured information you read elsewhere in this booklet about the protections and services we offer to our customers applies to you as well.

# Stony Brook Water District Statistics

Customers
Population Served
Miles of Main
Fire Hydrants
Water Used (Million Gallons)
Average Annual Bill (124,717 gallons) \$70
Water Billed (Million Gallons)207
Percentage of Water Unaccounted for 10%

## **Special Notice for Brentwood** and Fair Harbor Water Districts

The Suffolk County Water Authority assumed operation of the Brentwood and Fair Harbor Water Districts in 2000. Brentwood Water District is a part of SCWA Distribution Area 12. Test results for Brentwood may be found on page 47. Test results for Fair Harbor may be found on page 51 under Distribution Area 53. Although this notice is being provided separately, please be assured information you read elsewhere in this booklet about the protections and services we offer to our customers applies to you as well.

### Special Notice for Dering Harbor Water District

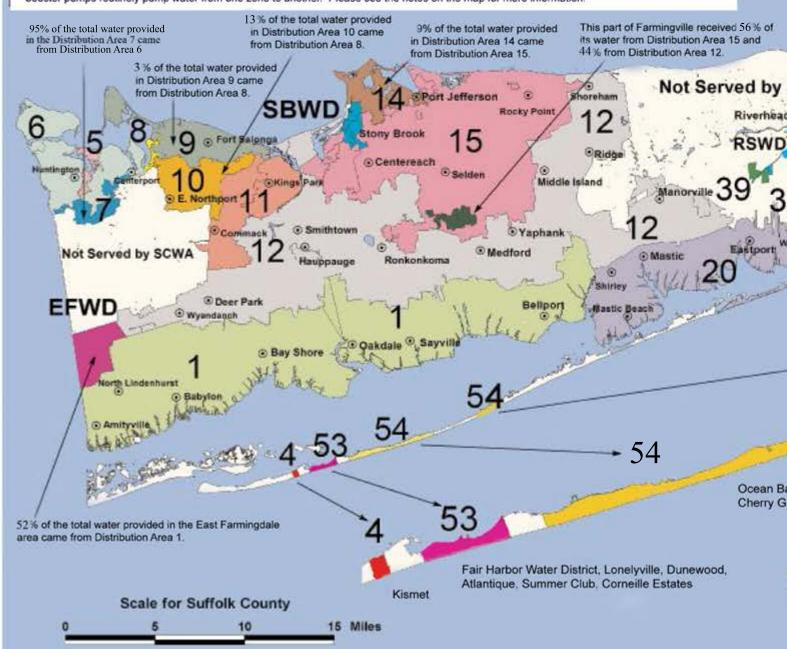
The Suffolk County Water Authority operates with an interim agreement the Dering Harbor Water District, and we serve 136 people there. Test results for the Dering Harbor Water District may be found on page 52 under Distribution Area 64. Although this notice is being provided separately, please be assured information you read elsewhere in this booklet about the protections and services we offer to our customers applies to you as well.

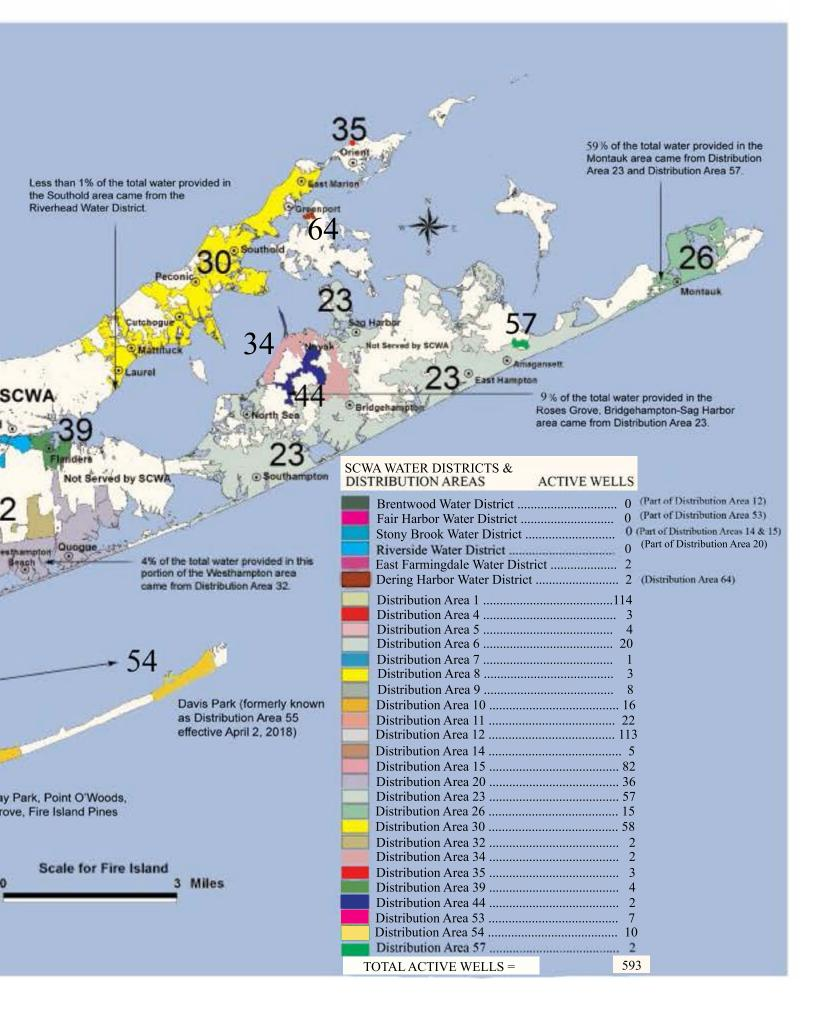
#### SCWA DISTRIBUTION AREAS

Suffolk County is not flat. In fact, the ground surface elevation across the county varies from sea level to over 300 feet above sea level. Elevation is the key factor in determining water pressure, the lower the ground elevation, the higher the pressure. A single water system could not provide reasonable water pressure to every home. Some homes would have too much pressure and some would have no pressure at all. Therefore, the Water Authority has divided the system into 45 pressure zones. Distribution areas may encompass more than one pressure zone. There are 27 distribution areas.

Each pressure zone is made up of pump stations, storage tanks, and/or booster stations which are designed to provide adequate water pressure to the elevations they serve. These facilities are connected by underground water pipes of various sizes. This piping network is called a distribution system. A pump station consists of at least one well and associated treatment facilities. The well provides access to the underground aquifer. We use a submersible pump powered by an electric motor to bring the water out of the ground, through the treatment facility and into the distribution system. The water can then be delivered to homes, fire hydrants, schools and wherever else it is needed. Any excess water goes into the storage tank where it is stored for later use. The water storage tank provides a stable operating pressure and can supply a lot of water in a short time in the event of an emergency. The wells are turned on and off as required to satisfy the water demand in the distribution system.

If you look at the distribution area map shown below, you will see the size of the areas range from very small, serving a few homes, to very large, serving tens of thousands of homes. The distribution areas are interconnected with booster pumps and/or automatic control valves. In the event of very high demands for water during peak summer usage or an emergency, such as a fire or main break, the booster pump or automatic valve will operate and supply additional water to the impacted area. This operation helps ensure that adequate water is available at all times. It also means that if your home is near the boundary of a distribution area, it may receive water from the adjacent distribution area on occasion. In a few areas, booster pumps routinely pump water from one zone to another. Please see the notes on the map for more information.





Naturally Occuring Co	mpounds as well as Contaminants					Distributi	on Area	1		Distrib	ution A	Area 4		Distribution Area 5				
Detected Compound	Likely Source	MCL	MCLG	Unit of Measure	Violatio		of Readin		Violatio	Ran	ge of R			Violatio		nge of R High		<u>s</u> No. of
Inorganics					Yes/No	Value Va	lue Value	Tests	Yes/No	Value			Tests		Value			Tests
									_									
Alkalinity to pH 4.5 mg CaCO3/L Aluminum	Naturally occurring	n/a n/a	n/a n/a	mg/L mg/L		ND 103.2 ND 0.38	2 34.6 0.03	242 512	No_ No_	23.8 ND	49.0 0.11	38.6 0.07	<u>8</u> 11		30.2 8 ND (		52.0 0.02	7 47
Ammonia, free Arsenic	Some fertilizers, septic systems Erosion of natural deposits	n/a 10	n/a 0	mg/L ug/L		ND 0.18 ND 2.0	ND ND	336 512	No_No_	ND ND	ND ND	ND ND	<u>9</u> 11				ND ND	10 47
Barium Boron	Erosion of natural deposits	n/a	2 n/a	mg/L	No	ND 0.08	ND	512	No_	ND	ND	ND	11	_No_	ND (	0.17	0.05 ND	47 12
Bromide	Naturally occurring Naturally occurring	n/a	n/a	mg/L ug/L		ND 62.7	ND ND	788 273	No_No_	ND ND	0.11 ND	ND ND	40 8	No	ND	ND	ND	16
Cadmium Calcium	Natural deposits, galvanized pipe Naturally occurring, pH control	n/a	n/a	ug/L mg/L		ND 0.4 ND 69.5	ND 12.4	512 788	No_ No_	ND ND	ND 1.3	ND 0.6	<u>11</u> 40			49.8	ND 25.2	47 12 28
Chloride Chromium, total	Naturally occurring salt water intrusion, road salt Natural deposits	250 100	n/a 100	mğ/L ug/L	No	3.4 162.4 ND 3.6		328 512	No No	3.5 ND	4.1 ND	3.7 ND	11				76.7 0.8	28 47
CO2, calculated Cobalt-59	Naturally occurring Naturally occurring	n/a n/a	n/a n/a	mg/L ug/L	No	0.1 35.6	6.4 ND	241 512	No No	2.5 ND	11.4 ND	6.2 ND	8	_No_	8.3 1	19.7	11.0 ND	7 47
Color, Apparent	Naturallý occurring metals or minerals	15	n/a	Color Units		ND 20	ND	242	No_	ND	10	5	8	_No_	ND	ND	ND	7
Copper Dissolved Solids, total	Household plumbing Naturally occurring minerals and metals	n/a	1.3 n/a	mg/L mg/L	No	ND 0.49 31 301	78	512 126	No_ No_	_54	0.03 80	ND 68	11 4	No	85 3	348	ND 187	<u>47</u> 5
Fluoride Hardness. total	Erosion of natural deposits  Measure of the calcium and magnesium	2.2   n/a	n/a n/a	mg/L mg/L		ND ND ND 196.	ND 0 36.8	327 788	No_ No_	ND ND	ND 3.6	ND ND	<u>11</u> 40				ND 91.6	28 12
Hexavalent Chromium Iron	Erosion of natural deposits Naturally occurring	n/a 300	n/a n/a	uğ/L ug/L	No	ND 0.67 ND 964	0.18	260 788	No Yes			0.10 292	9 40		ND ND	10.58 30	0.77 ND	38 12
Lead	Household plumbing, lead solder	AL=15	0	ug/L	No	ND ND	ND	512	No_	ND	ND	ND	11_	_No_	ND	ND	ND	47
Lithium Magnesium	Naturally occurring Naturally occurring	n/a n/a	n/a n/a	ug/L mg/L	No !	ND 7.8 0.16 10.4		512 788	No_ No_	3.5 ND	4.2 ND	3.9 ND	11 40	_No	3.94	10.93	ND 7.00	47 12
Manganese Molybdenum	Naturally occurring Naturally occurring	300 n/a	n/a n/a	ug/L ug/L		ND 123 ND ND	ND ND	788 512	No_ No_	ND ND	ND ND	ND ND	40 11				ND ND	12 47
Nickel Nitrate	Alloys, cóatings manufacturing, batteries Natural deposits, fertilizer, septic tanks	100	n/a 10	uğ/L ma/L	No	ND 9.7 ND 6.03	1.4 0.89	512 327	No No	ND ND	0.7	ND 0.01	11			1.5 3.04	0.5 6.00	47 28
Nitrite Perchlorate	Natural deposits, fertilizer, septic tanks	1	1 5	mğ/L	No	ND ND	ND	327	No_	ND	ND	ND	11	No_	ND	ND	ND 0.56	28 10
pH	Fertilizers, solid fuel propellant, fireworks Measure of water acidity or alkalinity	15 n/a	n/a	ug/L pH Units		ND 2.29 6.5 8.8	7.1	259 242	No_No_	ND 6.6	ND 7.6	ND 7.2	9 8	_No_	6.8	1.30 7.1	7.0	7
pH, field Phosphate, total	Measure of water acidity or alkalinity Added to keep iron in solution	n/a n/a	n/a n/a	pH Units mg/L		7.0 7.9 ND 3.37	7.2 ' 0.63	156 788	No_ No_	7.5 ND	8.0 0.45	7.7 ND	40			7.3 ND	7.1 ND	3 12
Potassium Silicon	Naturally occurring Naturally occurring	n/a n/a	n/a n/a	mğ/L mg/L	No !	0.22 3.37 2.9 8.3		788 512	No_	0.98 4.2	1.43 4.4	1.17 4.3	40 11			1.92 8.1	1.28 7.1	12 47
Sodium	Naturally occurring	n/a	n/a	mg/L	No	2.5 64.3	7.1	788	No_	12.4	33.9	21.0	40	No	8.0	52.9	24.0 295	12
Specific Conductance Strontium-88	Total of naturally occurring minerals Naturally occurring	n/a n/a	n/a n/a	umho/cm mg/L	No	34 587 ND 0.26		242 512	No_	70 ND	119 ND	98 ND	<u>8</u> 11	No	0.033 (	0.141	0.063	47
Sulfate Tin	Naturally occurring Solder used in plumbing	250 n/a	n/a n/a	mg/L ug/L		ND 38.5 ND ND	7.1 ND	327 512	No_ No_	6.4 ND	8.8 ND	7.8 ND	<u>11</u> 11			17.2 ND	12.5 ND	28 47
Titanium Total Organic Carbon (TOC)	Naturally occurring	n/a n/a	n/a n/a	ug/L mg/L	No	ND 9.8 ND ND	ND ND	788 28	No No	ND ND	ND ND	ND ND	40	_No_	ND	ND ND	ND ND	12 2
Turbidity	Silts and clays in aquifer Naturally occurring	5 n/a	n/a n/a	NTU	No	ND 2.71	ND	243	_No_	ND	ND	ND ND	8	_No	ND (		ND ND	7 47
Vanadium Zinc	Naturally occurring, plumbing	5	n/a	ug/L mg/L		ND ND ND 0.03	ND ND	512 512	No_ No_	ND ND	ND ND	ND	11			ND	ND	47
<b>Synthetic Orga</b>	nic Compounds including	Pes	tici	des ai	nd H	erbicio	les											
AL .II . EQA		50	,							. In					ND	ND	ND	44
Alachlor ESA Alachlor OA	Degradation product of Alachlor  Degradation product of Alachlor	50 50	n/a n/a	ug/L ug/L	No No	ND ND ND ND	ND ND	286 286	No_	ND ND	ND ND	ND ND	9			ND ND	ND ND	11 11
Aldicarb Sulfone Aldicarb Sulfoxide	Pesticide used on row crops Pesticide used on row crops	4	1	ug/L ug/L		ND ND	ND ND	272 272	No_No_	ND ND	ND ND	ND ND	9			ND ND	ND ND	12 12
Chlordane, Total 1,4-Dioxane	Residue of banned termiticide Used in manufacturing processes	50	n/a n/a	ug/L ug/L	No	ND ND ND 1.75	ND 0.14	267 309	No No	ND ND	ND ND	ND ND	9	_No_	ND	ND	ND 0.65	10 18
Hexazinone	Used as a herbicide	50	n/a	ug/L	No	ND ND	ND	254	_No_	ND	ND	ND	9	No	ND	ND	ND	10
Metalaxyl Metolachlor ESA	Used as a fungicide Degradation product of Metolachlor	50 50	n/a n/a	ug/L ug/L	No No	ND ND ND ND	ND ND	254 286	No_ No_	ND ND	ND ND	ND ND	9	_No_	ND 1	ND 1.89	ND ND	10 11
Metolachlor OA Tetrachloroterephtalic Acid	Degradation product of Metolachlor Used as a herbicide	50 50	n/a n/a	ug/L ug/L		ND ND ND 1.56	ND ND	286 262	No_No_	ND ND	ND ND	ND ND	9			1.74 ND	ND ND	11 12
'				-0-	_110	1.00	.,,	202	110	1,5	-1,-	112						
Volatile Organi	c Compounds																	
Chlorobenzene	From industrial chemical factories	5_	n/a	ug/L	No		ND	449	_No_	ND	ND	ND	9			ND	ND	97
Chlorodifluoromethane Cis-1.2-Dichloroethene	Used as a refrigerant From industrial chemical factories	5 5	n/a n/a	ug/L ug/L	_No_ No	ND ND ND ND	ND ND	449 449	No_ No_	ND ND	ND ND	ND ND	9			ND ND	ND ND	97 97
1,3-Dichlorobenzene 1,4-Dichlorobenzene	Used as a fumigant and insecticide Used as a fumigant and insecticide	5 5	n/a n/a	ug/L ug/L	No No	ND ND	ND ND	449 449	No No	ND ND	ND ND	ND ND	9	_No	ND	ND ND	ND ND	97 97
Dichlorodifluoromethane 1,1-Dichloroethane	Refrigerant, aerosol propellan Degreaser, gasoline, manufacturing	5	n/a n/a	ug/L ug/L	No	ND ND	ND	449	No_	ND ND	ND ND	ND ND	9	_No	ND	ND 1.02	ND ND	97 97
1.2-Dichloroethane	From industrial chemical factories	5	n/a	ug/L		ND ND	ND ND	449 449	No_ No_	ND	ND	ND	9	_No_	ND	ND	ND	97
1,1-Dichloroethene 1,2-Dichloropropane	From industrial chemical factories From industrial chemical factories	5 5	n/a 0	ug/L ug/L	No No	ND ND	ND ND	449 449	No_No_	ND ND	ND ND	ND ND	9	_No	ND	ND ND	ND ND	97 97
Ethyl Benzene 4-Methyl-2-Pentanone	From paint on inside of water storage tank From manufacturing facilities	5 50	n/a n/a	uğ/L ug/L	No No	ND ND	ND ND	449 449	No_No_	ND ND	ND ND	ND ND	9			0.31 3.46	ND 1.29	97 97
Methylethylketone (MEK Methyl-Tert-Butyl Ether	Used in the coatings industry	50 10	n/a n/a	ug/L	No	ND ND	ND	449	No_	ND ND	ND ND	ND ND	9	_No	ND	ND ND	ND ND	97 97
o-Xylene	From paint on inside of water storage tank	5	n/a	ug/L ug/L	No		ND ND	449 449	No_ No_	ND	ND	ND	9	_No_	ND	1.86	ND	97
p,m-Xylene Tetrachloroethene	From paint on inside of water storage tank Factories, dry cleaners, spills	5	n/a 0	ug/L ug/L		ND 0.26		449 449	No_No_	ND ND	ND ND	ND ND	9	_No	ND	0.90 ND	ND ND	97 97
Tetrahydrofuran Toluene	Solvent for natural and synthetic resins From paint on inside of water storage tank	50 5	n/a n/a	ug/L ug/L	_No	ND ND ND ND	ND ND	449 449	No No	ND ND	ND ND	ND ND	9	_No_	ND	ND ND	ND ND	97 97
1,2,4-Trichlorobenzene 1,1,1-Trichloroethane	Discharge from textile-finishing factories Metal degreasing sites, factories	5	n/a	ug/L	No	ND ND	ND	449	_No_	ND	ND	ND	9	_No	ND	ND ND	ND ND	97 97
Trichloroethene	Metal degreasing sites, factories	5	n/a 0	ug/L ug/L	No	ND 0.27 ND 1.41	ND ND	449 449	No_ No_	ND ND	ND ND	ND ND	9	_No_	ND	ND	ND	97
1.2.3-Trichloropropane	Dry cleaning,propellant,fire extinguishers Degreasing agent, manufacturing	5 5	n/a n/a	ug/L ug/L	_No_	ND ND ND 1.27	ND ND	449 449	No_No_	ND ND	ND ND	ND ND	9	_No_	ND	ND ND	ND ND	97 97
1,1,2-Trichlorotrifluoroethane	Solvent in paints and varnishes	5	n/a	uğ/L		ND ND	ND	449	No	ND	ND	ND	9			ND	ND	97

Naturally Occuring Con	mpounds as well as Contaminants					Distributio	on Area 6	Distribution Area 7					Distribution Area 8					
Detected Compound	Likely Source	MCL	MCLG	Unit of Measure	Violation	Low Hi	f Reading gh Avg.	No. of		n Low		Avg.	No. of	Violatio	n Low		Avg.	No. of
Inorganics					Yes/No	Value Va	ue Value	Tests	Yes/No	) Value	Value	Value	Tests	Yes/No	Value	Value	Value	Tests
		,	,	71														
Alkalinity to pH 4.5 mg CaCO3/L Aluminum	Naturally occurring Naturally occurring	n/a n/a	n/a n/a	mg/L mg/L		0.8 80.2 D 0.06	52.3 0.03	35 81	No No	43.2 ND	61.6 0.05	53.1 0.03	<u>3</u> 13		30.8 ND	36.6 0.02	33.7 0.02	
Ammonia, free	Some fértilizers, septic systems	n/a	n/a	mg/L	No N	D ND	ND	46	No_	ND	ND	ND	4_	No	ND	ND	ND	8
Arsenic Barium	Erosion of natural deposits  Erosion of natural deposits	10	2	uġ/L mg/L	No N		ND ND	81 81	No_ No_	ND ND	ND 0.03	ND 0.03	13 13		ND ND	ND ND	ND ND	<u>8</u> 8
Boron	Naturally occurring ·	n/a	n/a	_mg/L	No N	D ND	ND	45	No_	ND	ND	ND	4	No	ND	ND	ND	8
Bromide Cadmium	Naturally occurring Natural deposits, galvanized pipe	n/a 5	n/a 5	ug/L ug/L		ID 64.8 ID ND	ND ND	97 81	<u>No</u> No	ND ND	ND ND	ND ND	13		ND ND	ND ND	ND ND	
Calcium	Naturally occurring, pH control	n/a	n/a	mg/L	No 6	.1 41.2	22.2	45	No_	17.7	28.3	23.7	4_		9.8	16.6	13.3	8
Chloride Chromium, total	Naturally occurring, salt water intrusion, road salt. Natural deposits	250 100	n/a 100	mg/L ug/L	No 6	.9 34.2 ID 10.7	18.6 1.6	151 81	<u>No_</u> _ No	14.7 ND	23.6 6.5	21.1 3.9	12 13		6.2 ND	14.9 ND	10.4 ND	8 8
CO2, calculated	Naturally occurring	n/a	n/a	mg/L	No 1	.4 21.0	7.9	34	No_	3.3	13.2	8.0	4_		0.2 ND	4.4 ND	2.2 ND	
Color, Apparent	Naturally occurring Naturally occurring metals or minerals	n/a 15	n/a n/a	ug/L Color Units		ID 0.6 ID 5	ND ND	81 35	No_ No_	ND ND	ND ND	ND ND	13 3	No	ND	5	ND	7
Copper	Household plumbing	AL=1.3		mg/L	No N		ND 120	81	No_	ND	ND	ND	13_		ND	ND	ND	8
Dissolved Solids, total Fluoride	Naturally occurring minerals and metals  Erosion of natural deposits	n/a 2.2	n/a n/a	mg/L mg/L	No 6	5 177 ID ND	130 ND	20 151	No_ No_	_136_ ND	163 ND	149 ND	<u>2</u> 12		58 ND	95 ND	74 ND	<u>4</u> 8
Hardness, total	Measure of the calcium and magnesium	n/a	n/a	mg/L	No 2	0.5 142.0	74.0	45	No_	60.4	93.7	78.4	4_		27.5	51.5	39.6	88
Hexavalent Chromium Iron	Erosion of natural deposits  Naturally occurring	n/a 300	n/a n/a	ug/L ug/L		ID 8.74 ID 71	1.44 ND	79 45	No_ No_	0.11 ND	7.86 ND	3.50 ND	<u>13</u> 4		0.04 ND	0.41 ND	0.19 ND	<u>8</u> 8
Lead	Household plumbing, lead solder	AL=15	0	ug/L	No N	ID ND	ND	81	No_	ND	ND	ND	13		ND	ND	ND	8
Lithium Magnesium	Naturally occurring  Naturally occurring	n/a n/a	n/a n/a	ug/L mg/L		ID 1.9 .28 9.47	ND 4.50	81 45	No_ No_	ND 3.80	ND 5.67	ND 4.66	13 4		ND 0.72	ND 2.46	ND 1.56	8 8
Manganese	Naturally occurring	300	n/a	uğ/L	No N	ID ND	ND	45	No_	ND	ND	ND	4	_No_	ND	ND	ND	8
	Naturally occurring Alloys, coatings manufacturing, batteries	n/a 100	n/a n/a	ug/L ug/L		ID ND ID 1.5	ND ND	81 81	No_ No_	ND ND	ND 0.9	ND 0.7	13 13		ND ND	ND 1.2	ND 1.0	<u>8</u> 8
Nitrate	Natural deposits, fertilizer, septic tanks	10	10	mg/L	No 1	.59 9.66	5.45	151	No_	4.25	7.78	6.27	12	_No_	0.91	3.30	2.17	8
Nitrite Perchlorate	Natural deposits, fertilizer, septic tanks Fertilizers, solid fuel propellant, fireworks	1 15	5	mg/L ug/L		ID ND ID 5.16	ND 1.65	151 88	No_ No_	ND 0.45	ND 1.74	ND 1.23	<u>12</u> 4		ND 0.81	<u>ND</u> 2.18	ND 1.46	<u>8</u> 8
pH	Measure of water acidity or alkalinity	n/a	n/a	pH Ŭnits	No 6	.6 7.9	7.2	35	No	7.0	7.2	7.1	3	_No_	7.2	8.5	7.6	7
pH, field Phosphate, total	Measure of water acidity or alkalinity  Added to keep iron in solution	n/a n/a	n/a n/a	pH Units mg/L		.0 7.5 ID ND	7.2 ND	18 45	No_ No_	7.3 ND	7.6 ND	7.4 ND	<u>2</u> 4		7.0 ND	7.6 ND	7.4 ND	6 8
Potassium	Naturally occurring	n/a	n/a	mg/L		.48 1.44	0.95	45	No_	0.74	1.22	0.97	4	No	0.44	0.87	0.62	8
	Naturally occurring Naturally occurring	n/a n/a	n/a n/a	mg/L mg/L	<u>No 4</u>	.4 9.0	7.3	81	No_ No_	6.4 9.1	8.1 15.4	6.8 12.2	13 4		3.7 4.7	3.9 8.4	3.8 6.5	8 8
Specific Conductance	Total of naturally occurring minerals	n/a	n/a	umho/cm	<u>No</u> 5 No 7	.3 16.4 6 353	10.3 208	45 35	No_	178	253	212	3		74	159	113	7
	Naturally occurring	n/a	n/a	mg/L	No 0	.021 0.11	0.082	81	No_		0.095	0.084				0.046 7.4	0.030	8
Sulfate Tin	Naturally occurring Solder used in plumbing	250 n/a	n/a n/a	mg/L ug/L	<u>No N</u>	ID 27.6 ID ND	9.2 ND	151 81	No_ No_	5.4 ND	_11.8 ND	10.4 ND	12 13		ND ND	ND	ND ND	8 8
Titanium	Naturally occurring	n/a	n/a	uğ/L	No N	ID ND	ND	45	No_	ND	ND	ND	4		ND	ND	ND	8
Total Organic Carbon (TOC) Turbidity	Silts and clays in aquifer	n/a 5	n/a n/a	mg/L NTU	No <u>N</u>		ND ND	4 35	No_ No_	ND ND	ND ND	ND ND	3		ND ND	1.6 0.43	1.1 ND	<u>2</u> 7
	Naturally occurring	n/a_	n/a	ug/L	No_1	ID ND	ND	81	No_	ND	ND	ND	13		ND	ND	ND	8
Zinc	Naturally occurring, plumbing	5	n/a	mg/L	No_N	ID 0.08	ND	81	No_	ND_	_ND_	ND	_13_	No	ND	ND	ND	8_
Synthetic Orga	nic Compounds including	Pes	tici	des ar	nd He	rbicid	es											
Alachlor ESA	Degradation product of Alachlor	50	n/a	ug/L	No A	ID ND	ND	54	No_	ND	ND	ND	4	No	ND	ND	ND	8
Alachlor OA	Degradation product of Alachlor	50 2	n/a 1	ug/L	No N		ND	54	No_	ND	ND	ND	4			ND	ND	8 8
Aldicarb Sulfone Aldicarb Sulfoxide	Pesticide used on row crops Pesticide used on row crops	4	1		<u>No N</u> No N		ND ND	80 80	<u>No</u> No	ND ND	ND ND	ND ND	4			ND ND	ND ND	8
Chlordane, Total 1.4-Dioxane	Residue of banned termiticide	<u>2</u> 50	n/a n/a	ug/L	No N	ID ND	ND 0.74	45	No_	ND	ND	ND 4.42	4			ND 0.20	ND 0.10	8 13
Hexazinone	Used in manufacturing processes Used as a herbicide	50	n/a	ug/L ug/L	No <u>N</u> No <u>N</u>		0.74 ND	84 45	<u>No</u> _No_	0.32 ND	2.12 ND	1.43 ND	<u>6</u> 4			ND	ND	8
Metalaxyl Metolachlor ESA	Used as a fungicide	50 50	n/a	uğ/L	No_N	ID ND	ND_	45_	No_	ND	ND	ND	4			ND	ND	8
Metolachlor OA	Degradation product of Metolachlor  Degradation product of Metolachlor	50	n/a n/a	ug/L ug/L	No N	ID ND ID ND	ND ND	54 54	No_ No_	ND ND	ND ND	ND ND	4			ND ND	ND ND	8 8
Tetrachloroterephtalic Acid	Usĕd as a herbicide	50	n/a	uğ/L	No N	ID 3.76		73	No_	ND	ND	ND	4_		ND	ND	ND	8
Volatile Organi	c Compounds																	
Chlorobenzene	From industrial chemical factories	5	n/a	ug/L	No N	ID ND	ND	370	No_	ND	ND	ND	26	No	ND	ND	ND	11
Chlorodifluoromethane	Used as a refrigerant	5	n/a	ug/L	No_N	ID ND	ND_	370	No_	ND	ND	ND	26	No	ND	ND	ND	11
Cis-1,2-Dichloroethene 1,3-Dichlorobenzene	From industrial chemical factories Used as a fumigant and insecticide	5 5	n/a n/a	ug/L ug/L	No N	ID 0.59 ID ND	ND ND	370 370	No_ No_	ND ND	ND ND	ND ND	26 26		ND ND	ND ND	ND ND	11 11
1,4-Dichlorobenzene	Used as a fumigant and insecticide	5	n/a	ug/L ug/L	No N		ND ND	370	No_	ND	ND	ND	26	No	ND	ND	ND	11
Dichlorodifluoromethane 1,1-Dichloroethane	Refrigerant, aerosol propellan	5 5	n/a n/a	ug/L ug/L	No N	ID ND ID 2.18	ND 0.62	370 370	<u>No</u> _No_	ND ND	ND 0.80	ND ND	26 26		ND ND	ND ND	ND ND	11 11
1,2-Dichloroethane	Degreaser, gasoline, manufacturing From industrial chemical factories	5	n/a	ug/L ug/L	No N		ND	370	No_	ND	ND	ND	26	No	ND	ND	ND	11
1 1-Dichloroethene	From industrial chemical factories From industrial chemical factories	5 5	n/a 0	ug/L	No N	ID 0.49	ND ND	370	No_	ND	ND	ND	26		ND_	ND ND	ND	11 11
Ethyl Benzene	From industrial chemical factories From paint on inside of water storage tank	5	n/a	ug/L ug/L	No N		ND ND	370 370	No_ No_	ND ND	ND ND	ND ND	26 26		ND ND	ND	ND ND	11
4-Methyl-2-Pentanone	From manufacturing facilities	50 50	n/a	ug/L	No N	ID ND	ND	370	No_	ND	ND	ND	26	No	ND	ND	ND	11
Methyl-Tert-Butyl Ether	Used in the coatings industry Gasoline	10	n/a n/a	ug/L ug/L	No N		ND ND	370 370	No_ No_	ND ND	ND ND	ND ND	26 26		ND ND	ND ND	ND ND	11 11
o-Xylene	From paint on inside of water storage tank	5	n/a	ug/L	No_N	ID ND	ND	370	No_	ND	ND	ND	26	No	ND	ND	ND	11
p,m-Xylene Tetrachloroethene	From paint on inside of water storage tank Factories, dry cleaners, spills	5 5	n/a 0	ug/L ug/L	No N		ND ND	370 370	No_ No_	ND ND	ND ND	ND ND	26 26		ND ND	ND ND	ND ND	11 11
Tetrahydrofuran	Solvent for natural and synthetic resins	50	n/a	ug/L	No_1	ID ND	ND	370	No_	ND	ND	ND	26	No	ND	ND	ND	11
Toluene 1,2,4-Trichlorobenzene	From paint on inside of water storage tank Discharge from textile-finishing factories	5 5	n/a n/a	ug/L ug/L		ID ND ID ND	ND ND	370 370	No_ No_	ND ND	ND ND	ND ND	26 26		ND ND	ND ND	ND ND	11 11
1,1,1-Trichloroethane	Metal degreasing sites, factories	5	n/a	uğ/L	No_1	ID 0.55	ND	370	No_	ND	ND	ND	26	No	.ND	ND	ND	11
Trichloroethene Trichlorofluoromethane	Metal degreasing sites, factories  Dry cleaning propellant fire extinguishers	5 5	0 n/a	ug/L ug/L		ID 0.95 ID ND	ND ND	370 370	No_ No_	ND ND	ND ND	ND ND	26 26		ND ND	ND ND	ND ND	<u>11</u> 11
1,2,3-Trichloropropane	Degreasing agent, manufacturing	5	n/a	uğ/L	No_1	ID ND	ND	370	No_	ND	ND	ND	26	No	ND	ND	ND	11
			-1-	110/		100	NID	370	NIa	ND	ND	ND	26	No	ND	ND	ND	11
1,1,2-Trichlorotrifluoroethane	Solvent in paints and varnishes	5	n/a	ug/L	No_N	ID 1.28	ND	3/0	No_	_ND_	_ND_	IND		110	IND	IND	IND	

Naturally Occuring Co.	mpounds as well as Contaminants					Distribution	on Area S	9		Distrib	ution A	Area 10	)		Distri	bution	Area 1	1
Detected Compound	Likely Source	MCL	MCLG	Unit of			of Reading				ige of R					nge of F		
Detected Compound	Likely Cource	MOL	MOLO	Measure	Violation Yes/No	n Low Hi	gh Avg.	No. of			High	Avg.	No. of	Violatio	on Low		Avg.	No. of
Inorganics					103/110	value va	iue value	lesis	105/110	value	value	value	rests	163/10	o value	value	value	Tests
inorganics									_				_					
Alkalinity to pH 4.5 mg CaCO3/L		n/a	n/a	mg/L		39.6 94.0		21	No_	27.4		41.4	33	_No_	26.2		49.8	46
Aluminum Ammonia, free	Naturally occurring Some fertilizers, septic systems	n/a n/a	n/a n/a	mg/L mg/L		ND 0.06 ND ND	0.03 ND	51 23	No_ No_	ND ND	0.06 ND	0.02 ND	<u>56</u> 39	No No	ND ND	0.10 ND	0.04 ND	66 52
Arsenic Sarium	Erosion of natural deposits	10	0	uğ/L	No 1	ND ND	ND_	51_	No_	ND	ND	ND	56	_No_ No	ND ND	ND 0.05	ND 0.02	66 66
Boron	Erosion of natural deposits Naturally occurring	n/a	n/a	mg/L mg/L	No N	ND 0.03 ND ND	0.02 ND	51 22	No_ No_	ND ND	0.05 ND	ND ND	56 35	No	_ND	ND	ND	59
Bromide Cadmium	Naturally occurring Natural deposits, galvanized pipe	n/a   5	n/a 5	ug/L ug/L		ND 57.0 ND ND	ND ND	61 51	No No	ND ND	52.6 ND	ND ND	92 56	_No_ No	ND :	377.0 ND	ND ND	87 66
Calcium	Naturally occurring, pH control	n/a	n/a	mg/L	No 1	18.3 36.2	28.2	22	No_	11.2	35.4	20.5	35	No	9.2	48.3	22.0	59
Chloride Chromium, total	Naturally occurring,salt water intrusion,road salt. Natural deposits	250 100	n/a 100	mğ/L ug/L		12.4 37.1 ND 5.4	22.9 1.7	116 51	No_ No_	11.0 ND	46.3 6.4	20.4 1.5	160 56	No No	9.8 ND	119.1 3.4	35.4 0.9	145 66
CO2, calculated Cobalt-59	Naturally occurring Naturally occurring	n/a n/a	n/a n/a	mg/L ug/L	No 2	2.5 11.1 ND ND	6.0 ND	21 51	No_ No_	2.1 ND	18.2 1.1	6.8 ND	33 56	No No	1.7 ND	21.2 4.1	8.9 0.6	46 66
Color, Apparent	Naturally occurring metals or minerals	15	n/a	Color Units	o1	ND 5	ND	21	No_	ND	5	ND	33	_No_	ND	7	ND	46
Copper Dissolved Solids, total	Household plumbing   Naturally occurring minerals and metals	AL=1.3 n/a	1.3 n/a	mg/L ma/L		ND 0.02 128 224	ND 182	<u>51</u> 11	No_ No_	<u>ND</u> 73	0.02 205	ND 123	<u>56_</u> 15	No No	ND 56	0.05 243	ND 136	66 23
Fluoride Hardness, total	Erosion of natural deposits  Measure of the calcium and magnesium	2.2 n/a	n/a n/a	mg/L mg/L	No I	ND ND	ND	116 22	No	ND 36.4	ND 119.5	ND 68.6	160	No No	ND 27.4	ND	ND 69.2	145 59
Hexavalent Chromium	Erosion of natural deposits	n/a	n/a	ug/L_	No (	55.6 132.2 0.05 4.76	1.52	52	No_ No_	0.03	4.36	1.26	35 52	No	0.04	3.04	0.86	59
Iron Lead	Naturally occurring Household plumbing, lead solder	300 AL=15	n/a 0	ug/L ug/L		ND 41 ND ND	ND ND	22 51	No_ No_	ND ND	33 ND	ND ND	35 56	No No	_ND _ND	157 3.7	ND ND	59 66
Lithium	Naturally occurring	n/a	n/a	uğ/L	No 1	ND 2.8	ND	51_	No_	ND	ND	ND	56	No	ND	ND	ND	66
Magnesium Manganese	Naturally occurring Naturally occurring	n/a 300	n/a n/a	mg/L ug/L		2.39 11.72 ND ND	2 6.80 ND	22 22	No No_	1.31 ND	7.53 15	4.22 ND	35 35	No No	ND	60	3.48 ND	59 59
Molybdenum Nickel	Naturally occurring Alloys, coatings manufacturing, batteries	n/a 100	n/a n/a	ug/L ug/L	No 1	ND ND ND 1.9	ND 0.5	51 51	No_	ND ND	ND 2.1	ND 0.9	56 56	No No	ND ND	ND 8.0	ND 1.6	66 66
Nitrate	Natural deposits, fertilizer, septic tanks	10	10	mg/L	No 3	3.74 9.49	6.61	116	No_	0.74	8.85	6.48	160	No	0.32	8.31	5.14	145
Nitrite Perchlorate	Natural deposits, fertilizer, septic tanks Fertilizers, solid fuel propellant, fireworks	15	5	mg/L ua/L		ND ND 0.16 2.25	ND 1.03	116 24	No_ No_	ND ND	ND 4.66	ND 1.90	160 88	No No	ND ND	ND 2.18	ND 0.74	145 56
pH	Measure of water acidity or alkalinity	n/a	n/a	pH Units	No 7	7.1 7.6	7.3	21	No_	6.7	7.6	7.1	33_	No	6.6	7.7	7.1	45
pH, field Phosphate, total	Measure of water acidity or alkalinity Added to keep iron in solution	n/a n/a	n/a n/a	pH Units mg/L		7.0 7.5 ND 0.21	7.3 ND	12 22	No_	6.8 ND	7.5 0.26	7.2 ND	21 35	No No	6.7 ND	7.5 ND	7.3 ND	31 59
Potassium Silicon	Naturally occurring Naturally occurring	n/a n/a	n/a n/a	mg/L mg/L	No (	0.69 2.12 4.6 9.8		22 51	No_ No_	0.66 3.5	1.42 8.2	1.00 6.0	35 56	_No_ No	0.56 3.8	1.99 ( 7.2	0.97 5.1	59 66
Sodium	Naturallý occurring	n/a	n/a	mğ/L_	No S	9.7 21.9	15.9	22	No_	7.8	17.6	11.3	35	No	6.1	48.6	15.1	59
Specific Conductance Strontium-88	Total of naturally occurring minerals  Naturally occurring	n/a n/a	n/a n/a	umho/cm mg/L		188 378 0.051 0.13	287 2 ND	21 51	No_I	<u>99</u> 0.024	331 0.143	199 0.087	33 56	No No	_ <u>85</u> 0.019	445 0.129	224	46 66
Sulfate	Naturally occurring	250	n/a	mg/L	No_1	ND 29.6	3 17.4	116	No_	ND	30.2	13.1	160	No	ND	16.3	7.2	145
<u>Tin</u> Titanium	Solder úsed in plumbing Naturally occurring	n/a n/a	n/a n/a	uğ/L ug/L		ND ND ND ND	ND ND	51 22	No_ No_	ND ND	ND ND	ND ND	<u>56</u> 35	No No	_ND _ND	ND ND	ND ND	66 59
Total Organic Carbon (TOC) Turbidity	Naturallý occurring Silts and clays in aquifer	n/a 5	n/a n/a	mg/L NTU	No 1	ND ND ND 0.60	ND	<u>4</u> 21	No_No_	ND ND	ND 0.43	ND ND	33	No No	ND ND	ND 1.5	ND 0.42	4 46
Vanadiúm	Naturally occurring	n/a	n/a	ug/L	No 1	ND ND	ND	51	No_	ND	ND	ND	56	No	ND	ND	ND	_66
Zinc	Naturally occurring, plumbing	5_	n/a	_mg/L_	O1	ND ND	ND_	51	_No_	ND	0.02	ND	56_	_No_	<u>ND</u>	0.04	ND	66
				_									_					
Synthetic Orga	nic Compounds including	Pes	tici	des ai	nd He	erbicio	es											
Alashian ECA	De and detice was duet of Alexander	50	/	/1				0.5		ND	ND	ND	00	NI-	ND	ND	ND	
Alachlor ESA Alachlor OA	Degradation product of Alachlor Degradation product of Alachlor	50 50	n/a n/a	ug/L ug/L		ND ND ND ND	ND ND	25 25	No_ No_	ND ND	ND ND	ND ND	38 38		ND ND	ND ND	ND ND	55 55
Aldicarb Sulfone Aldicarb Sulfoxide	Pesticide used on row crops Pesticide used on row crops	2	1	ug/L ug/L		ND ND	ND ND	25 25	No_ No_	ND ND	ND ND	ND ND	37 37		ND ND	ND ND	ND ND	55 55
Chlordane, Total	Residue of banned termiticide	2	n/a	ug/L	No I	ND ND	ND	21	No_	ND	ND	ND	37	_No_	_ND	ND	ND	72
1,4-Dioxane Hexazinone	Used in manufacturing processes Used as a herbicide	50 50	n/a n/a	ug/L ug/L		0.50 2.44 ND ND	1.05 ND	41 21	No_ No_	ND ND	1.61 ND	0.52 ND	63 36		0.10 ND	3.36 ND	0.64 ND	93 52
Metalaxyl	Used as a fungicide	50	n/a	ug/L	No 1	ND ND	ND	21	_No_	ND	ND	ND	36	_No_	_ND	ND	ND	52
Metolachlor ESA Metolachlor OA	Degradation product of Metolachlor Degradation product of Metolachlor	50 50	n/a n/a	ug/L ug/L	No1 No1	ND ND ND ND	ND ND	25 25	<u>No_</u> _ No	ND ND	ND ND	ND ND	38 38		ND ND	ND ND	ND ND	55 55
Tetrachloroterephtalic Acid	Used as a herbicide	50	n/a	ug/L	No_l		ND	30	No_	ND	1.16	ND	41_	_No_	ND	1.38	ND	58
Maladila Ossani																		
Volatile Organi	c Compounds																	
Chlorobenzene	From industrial chemical factories	5	n/a	ug/L	No 1	ND ND	ND	147	No_	ND	ND	ND	206			0.15	ND	309
Chlorodifluoromethane Cis-1,2-Dichloroethene	Used as a refrigerant From industrial chemical factories	5 5	n/a n/a	ug/L ug/L	No I		ND ND	147 147	<u>No</u> _ No_	ND ND	ND ND	ND ND	206 206			0.54 2.53	ND 0.29	309 309
1,3-Dichlorobenzene	Used as a fumigant and insecticide	5	n/a	uğ/L	O/_1	ND ND	ND	147	_No_	ND	ND	ND	206	No	_ND	ND	ND	309
1,4-Dichlorobenzene Dichlorodifluoromethane	Used as a fumigant and insecticide Refrigerant, aerosol propellan	5 5	n/a n/a	ug/L ug/L	No I		ND ND	147 147	<u>No_</u> _ No	ND ND	ND ND	ND ND	206 206		ND ND	ND 0.93	ND ND	309 309
1,1-Dichloroethane 1.2-Dichloroethane	Degreaser, gasoline, manufacturing	5	n/a	ug/L	O/_1	ND 1.96	0.64	147	No_	ND	2.15	0.59	206	No	_ND	3.88	0.61	309
1.1-Dichloroethene	From industrial chemical factories From industrial chemical factories	5	n/a n/a	ug/L ug/L	No I		ND ND	147 147	No_ No_	ND ND	ND 0.51	ND ND	206 206	No		ND 0.86	ND ND	309 309
1,2-Dichloropropane Ethyl Benzene	From industrial chemical factories From paint on inside of water storage tank	5 5	n/a	ug/L ug/L	No 1	ND ND	ND ND	147 147	No No	ND ND	0.29 ND	ND ND	206 206		ND ND	ND ND	ND ND	309 309
4-Methyl-2-Pentanone	From manufacturing facilities	50	n/a	ug/L	O/_1	ND ND	ND	147	No_	ND	ND	ND	206	No	_ND	ND	ND	309
Methylethylketone (MEK) Methyl-Tert-Butyl Ether	Used in the coatings industry Gasoline	50 10	n/a n/a	ug/L ug/L	No 1		ND ND	147 147	No_ No_	ND ND	ND 1.03	ND 0.39	206 206		ND ND	ND 1.36	ND 0.26	309 309
o-Xylene	From paint on inside of water storage tank From paint on inside of water storage tank	5	n/a n/a	ug/L	O/_1	ND ND	ND	147	No_	ND	ND	ND ND	206 206	No	ND ND	ND ND	ND ND	309 309
p,m-Xylene Tetrachloroethene	Factories, dry cleaners, spills	5	0	ug/L ug/L	O/1 O/1	ND 1.28		147 147	No	ND ND	ND 2.18	ND	206	_No_	ND	1.25	ND	309
Tetrahydrofuran Toluene	Solvent for natural and synthetic resins From paint on inside of water storage tank	50 5	n/a n/a	ug/L ug/L	No_l	ND ND ND ND	ND ND	147 147	<u>No</u> _ No_	ND ND	ND ND	ND ND	206 206		ND ND	ND ND	ND ND	309 309
1 2 4-Trichlorobenzene	Discharge from textile-finishing factories	5	n/a	ug/L	No_!	ND ND	ND	147	No_	ND	ND	ND	206	No	_ND	ND	ND	309
1,1,1-Trichloroethane Trichloroethene	Metal degreasing sites, factories  Metal degreasing sites, factories	5 5	n/a 0	ug/L ug/L		ND 0.61 ND 0.40	ND ND	147 147	<u>No</u> _ No_	ND ND	0.74 0.31	ND ND	206 206			0.86 0.89	ND ND	309 309
Trichlorofluoromethane	Metal degreasing sites, factories  Dry cleaning, propellant, fire extinguishers  Degreesing agent manufacturing	5	n/a n/a	uğ/L	_No	ND ND	ND	147	No_	ND	ND	ND	206			1.37 ND	ND ND	309
1,2,3-Trichloropropane 1,1,2-Trichlorotrifluoroethane	Degreasing agent, manufacturing Solvent in paints and varnishes	5	n/a n/a	ug/L ug/L		ND ND ND ND	ND ND	147 147	No_ No_	ND ND	0.36 ND	ND ND	206 206			0.60	ND	309 309

Naturally Occuring Con	npounds as well as Contaminants				1	Distribution			istribution A	rea 14	Distribution Area 15					
Detected Compound	Likely Source	MCL	MCLG		Vi - I - 4i	Range of F		Vi - I - 4i	Range of R		V6-1-4	Range of Re				
				Measure	Violation Yes/No		Avg. No. of Value Tests	Violation Yes/No	Value Value	Avg. No. of Value Tests		Low High /alue Value '				
Inorganics																
Alkalinity to pH 4.5 mg CaCO3/L		n/a	n/a	mg/L			55.4 236		ND 42.0	21.7 16	No NI		7.8 154			
Ammonia, free	Naturally occurring Some fertilizers, septic systems	n/a n/a	n/a n/a	mg/L mg/L	No 1	ND ND	0.03 458 ND 320	No_	ND 0.12 ND ND	0.02 19 ND 17	No NI	0.07 N	03 229 ID 184			
Arsenic Barium	Erosion of natural deposits  Erosion of natural deposits	10	2	ug/L mg/L	No 1		ND 458 ND 458		ND ND ND 0.03	ND 19 ND 19	No NI No NI		D 229 02 229			
Boron	Naturally occurring Naturally occurring	n/a n/a	n/a n/a	mg/L ug/L	No 1	ND ND	ND 444	No	ND ND ND ND	ND 18 ND 13	No NI	O ND N	ID 252 ID 322			
Cadmium	Natural deposits, galvanized pipe	5	5	ug/L	No I	ND ND	ND 458	No	ND ND	ND 19	No N	0.7 N	ID 229			
	Naturally occurring, pH control  Naturally occurring, salt water intrusion, road salt	n/a 250	n/a n/a	mg/L mg/L			22.2 444 37.5 452		2.7 15.7 4.8 17.7	6.7 18 7.0 18	No 2.0 No 4.2		1.5 252 4.0 484			
Chromium, total	Natural deposits	100 n/a	100	uğ/L	No I	ND 3.7	0.5 458	No	ND 1.2	ND 19	No NI No 0.3	0 6.4 1	.1 229			
Cobalt-59	Naturally occurring Naturally occurring	n/a	n/a n/a	mg/L ug/L	No I	ND 3.8	9.1 234 ND 458	No	ND ND	6.8 15 ND 19	No N	) 1.2 N	D 229			
	Naturally occurring metals or minerals Household plumbing	15 AL=1.3	n/a 13	Color Units ma/L			ND 236 ND 458		ND 5 ND 0.09	ND 15 ND 19	Yes NI No NI		D 153 D 229			
Dissolved Solids, total	Naturally occurring minerals and metals	n/a 2.2	n/a	mğ/L	No	32 326	146 130	No	37 103	59 7	No 38	301 13	36 82 ID 484			
Hardness, total	Erosion of natural deposits  Measure of the calcium and magnesium	n/a	n/a n/a	mg/L mg/L	No	7.3 193.8	ND 452 73.5 444	No	ND ND 9.7 52.9	ND 18 21.6 18	No 10	.6 170.0 7	3.5 252			
	Erosion of natural deposits  Naturally occurring	n/a 300	n/a n/a	ug/L ug/L			0.53 268 68 444		0.07 0.91 ND 153	0.46 18 ND 18	No NI Yes NI		.02 188 .00 252			
Lead	Household plumbing, lead solder Naturally occurring	AL=15 n/a	0 n/a	ug/L ug/L	No I	ND 1.1	ND 458 ND 458	No	ND ND ND ND	ND 19 ND 19	No NI	) 1.2 N	D 229 D 229			
Magnesium	Naturally occurring	n/a	n/a	mğ/L	No (	0.29 20.20	4.42 444	No C	0.64 3.35	1.17 18	No 0.0	59 12.39 4	.79 252			
	Naturally occurring Naturally occurring	300 n/a	n/a n/a	ug/L ug/L			14 444 ND 458		ND ND ND ND	ND 18 ND 19	No NI	O ND N	0 252 ID 229			
Nickel	Alloys, cóatings manufacturing, batteries Natural deposits, fertilizer, septic tanks	100 10	n/a 10	uğ/L mg/L	No_l	ND 7.6	0.7 458 3.79 452	No	ND ND 0.04 3.28	ND 19 0.72 18	No NI No 0.0	0 3.5 0 05 8.70 4.	.5 229 22 484			
Nitrite	Natural deposits, fertilizer, septic tanks	1 15	1 5	mg/L	No I	ND ND	ND 452	No	ND ND	ND 18	No NI	0.006 N	D 484			
	Fertilizers, solid fuel propellant, fireworks Measure of water acidity or alkalinity	n/a	n/a	ug/L pH Units		6.5 8.4	0.50 280 7.1 236	No	ND 1.18 6.6 7.4	0.22 17 7.0 15	No NI No 6.0	8.5 7				
	Measure of water acidity or alkalinity  Added to keep iron in solution	n/a n/a	n/a n/a	pH Units mg/L			7.3 151 0.33 444		7.0 7.6 ND ND	7.3 13 ND 18	No 6.9		.2 84 34 252			
Potassium	Naturally occurring	n/a	n/a	mg/L	No (	0.21 3.12 1	1.10 444	No C	0.29 0.87	0.41 18	No 0.3	32 3.01 1.	19 252			
	Naturally occurring Naturally occurring	n/a n/a	n/a n/a	mg/L mg/L			6.6 458 18.8 444		4.3 6.8 3.6 10.7	5.2 19 5.2 18	No 4.	4 82.4 19	.9 252			
	Total of naturally occurring minerals  Naturally occurring	n/a n/a	n/a n/a	umho/cm mg/L			244 236 0.056 458		47 163 ND 0.048	80 15 0.013 19	No 52 No NI		23 153 064 229			
	Naturally occurring	250	n/a	mg/L	No I	ND 28.9 1	12.6 452	No	ND 8.4	ND 18	No N	34.5 10	).8 484			
Titanium	Solder used in plumbing Naturally occurring	n/a n/a	n/a n/a	ug/L ug/L		ND 13.9	ND 458 ND 444	No	ND ND ND 10.6	ND 19 ND 18	No NI	0 6.4 N	D 229 D 252			
Total Organic Carbon (TOC) Turbidity	Naturally occurring Silts and clays in aguifer	n/a 5	n/a n/a	mg/L NTU			ND 29 0.42 235		ND ND ND 2.6	ND 4 ND 15	No NI No NI		ID 12 41 155			
Vanadiúm	Naturally occurring Naturally occurring, plumbing	n/a 5	n/a n/a	ug/L mg/L	No I	ND 5.1	ND 458 ND 458	No	ND ND ND ND	ND 19 ND 19	No NI	5.6 N	D 229 D 229			
ZIIIC	reactively occurring, plantoning		II/a	mg/L	_INO_I	ND 0.04	ND 430		ND ND	ND 19	INO INI	0.00	D 225			
Synthetic Organ	nic Compounds including	Pes	tici	des ar	nd H	erbicide	s									
						31.310.00										
Alachlor ESA Alachlor OA	Degradation product of Alachlor	50 50	n/a n/a	ug/L			ND 283		ND ND	ND 16	No NI		ND 192 ND 192			
Aldicarb Sulfone	Degradation product of Alachlor Pesticide used on row crops	2	1	ug/L ug/L	No I	ND ND	ND 283 ND 293	No	ND ND ND ND	ND 16 ND 16	No NI	O ND N	ID 183			
Aldicarb Sulfoxide Chlordane, Total	Pesticide used on row crops Residue of banned termiticide	2	n/a	ug/L ug/L			ND 293 ND 294		ND ND ND ND	ND 16 ND 16	No NI No NI		ND 183 ND 177			
1,4-Dioxane Hexazinone	Used in manufacturing processes Used as a herbicide	50 50	n/a n/a	ug/L ug/L	No I	ND 2.31	0.22 421	No	ND 0.26 ND ND	0.09 18 ND 16	No NI	1.21 0.	23 260 ID 173			
Metalaxyl	Used as a fungicide	50	n/a	ug/L	No I	ND ND	ND 272	No	ND ND	ND 16	No N	O ND N	ID 173			
Metolachlor ESA Metolachlor OA	Degradation product of Metolachlor Degradation product of Metolachlor	50 50	n/a n/a	ug/L ug/L			ND 283 ND 283		ND ND ND ND	ND 16 ND 16	No NI	0.51 N	ID 192 ID 192			
Tetrachloroterephtalic Acid	Used as a herbicide	50	n/a	ug/L	No I		ND 308		ND ND	ND 16	No NI	0 1.64 N	ND 180			
Volatile Organi	c Compounds															
voiatile Organi	Compounds															
Chlorobenzene Chlorodifluoromethane	From industrial chemical factories Used as a refrigerant	5 5	n/a n/a	ug/L ug/L	No 1	ND 0.21 ND 0.73	ND 683 ND 683		ND ND ND ND	ND 24 ND 24	No NI No NI		D 457 D 457			
Cis-1,2-Dichloroethene	From industrial chemical factories	5	n/a	ug/L	No I	ND 0.33	ND 683	No	ND ND	ND 24	No NI	2.25 N	D 457			
1,3-Dichlorobenzene 1,4-Dichlorobenzene	Used as a fumigant and insecticide Used as a fumigant and insecticide	5	n/a n/a	ug/L ug/L	No 1	ND ND	ND 683 ND 683		ND ND ND ND	ND 24 ND 24	No NI No NI	O ND N	D 457 D 457			
Dichlorodifluoromethane 1.1-Dichloroethane	Refrigerant, aerosol propellan  Degreaser, gasoline, manufacturing	<u>5</u> 5	n/a n/a	ug/L ug/L	No 1	ND 1.14 ND 3.10	ND 683 ND 683		ND ND ND 0.26	ND 24 ND 24	No NI		D 457 26 457			
1,1-Dichloroethane 1,2-Dichloroethane 1,1-Dichloroethene	Degreaser, gasoline, manufacturing From industrial chemical factories From industrial chemical factories	5 5	n/a n/a	ug/L ug/L	No I	ND ND	ND 683 ND 683	No	ND ND ND ND	ND 24 ND 24	No NI	0.30 N	ID 457 ID 457			
1,2-Dichloropropane	From industrial chemical factories	5	0	ug/L	No1	<u>ND ND</u>	ND 683	No	ND ND	ND 24	No N	0.39 N	D 457			
Ethyl Benzene 4-Methyl-2-Pentanone	From paint on inside of water storage tank. From manufacturing facilities	50	n/a n/a	ug/L ug/L	No 1	ND ND	ND 683 ND 683	No	ND ND ND ND	ND 24 ND 24	_No_N[ _No_N[	O ND N	D 457 D 457			
Methylethylketone (MEK) Methyl-Tert-Butyl Ether	Used in the coatings industry	50 10	n/a n/a	ug/L ug/L	No I	ND 24.2	ND 683 0.27 683	No_	ND ND ND ND	ND 24 ND 24	No NI	O ND N	D 457 D 457			
o-Xylene	From paint on inside of water storage tank	5	n/a	ua/L	No_1	ND 0.41	ND 683	No	ND ND	ND 24	No NI	O ND N	D 457			
p,m-Xylene Tetrachloroethene	From paint on inside of water storage tank Factories, dry cleaners, spills	5	n/a 0	ug/L ug/L	No 1	ND 3.58	ND 683 ND 683	_No	ND ND ND ND	ND 24 ND 24	No NI No NI	0.82 N	D 457 D 457			
Tetrahydrofuran Toluene	Solvent for natural and synthetic resins From paint on inside of water storage tank	50 5	n/a n/a	ug/L ug/L	No_l		ND 683 ND 683	No	ND ND ND ND	ND 24 ND 24	No NI No NI		D 457 D 457			
1,2,4-Trichlorobenzene 1,1,1-Trichloroethane	Discharge from textile-finishing factories	5 5	n/a	ug/L	No_l	ND ND	ND 683	_No	ND ND	ND 24	No NI	O ND N	D 457			
Trichloroethene	Metal degreasing sites, factories  Metal degreasing sites, factories	5	n/a 0	ug/L ug/L	No_l		ND 683 ND 683	No	ND ND ND ND	ND 24 ND 24	No NI	1.06 N	D 457			
1.2.3-Trichloropropane	Dry cleaning,propellant,fire extinguishers Degreasing agent, manufacturing	5 5	n/a n/a	ug/L ug/L	No I	ND ND ND ND	ND 683 ND 683		ND ND ND ND	ND 24 ND 24	_No_N[ _No_N[	) 1.54 N	D 457 D 457			
1,1,2-Trichlorotrifluoroethane	Solvent in paints and varnishes	5	n/a	ug/L	No		ND 683		ND ND	ND 24			D 457			

	WATER (	QUA	LI	TYI	BY D	ISTRI	BUTI	ON.	ARE	A							
Naturally Occuring Co.	mpounds as well as Contaminants				ı	Distribution A	Area 20		Distribu	tion Area 2	23	Distribution Area 26					
Detected Compound	Likely Source	MCL N	MCLG	Unit of Measure	Violation Yes/No	Range of R Low High Value Value	Avg. No. o		on Low	<u>je of Readin</u> High Avg. Value Value	No. of	Range of Readings  Violation Low High Avg. No. of  Yes/No Value Value Value Tests					
Inorganics						value value	value rest		Value	Value Value	10313	100.110	and Value	Value	TUSTS		
Alkalinity to pH 4.5 mg CaCO3/L		n/a	n/a	mg/L	No N		6.2 63	No.		78.0 46.8				56.7	31 33		
Aluminum Ammonia, free	Naturally occurring Some fertilizers, septic systems	n/a n/a	n/a n/a	mg/L mg/L			.02 140 ND 116	No_ No_		0.08 0.02 ND ND	153 156	No NE		0.03 ND	37		
Arsenic	Erosion of natural deposits	10	0	uğ/L	No N	ID 2.6 I	ND 140	No_		ND ND	153	No NE		ND	33		
Barium Boron	Erosion of natural deposits Naturally occurring	n/a	n/a	mg/L mg/L	No N		ND 140 ND 239	No_ No_		0.08 0.03 ND ND	153 199	No NE		0.06 ND	33 156		
Bromide	Naturally occurring	n/a	n/a	ug/L	No N	ND 90.9 1	ND 86	No_	ND 1	27.0 ND	179	No NE	132.0	ND	34		
<u>Cadmium</u> Calcium	Natural deposits, galvanized pipe Naturally occurring, pH control	5 n/a	n/a	ug/L ma/L			ND 140 0.9 239	No_ No_		0.2 ND 46.1 20.9	153 199	No NE No 5.4		ND 23.0	33 156		
Chloride	Naturally occurring, pri control  Naturally occurring, salt water intrusion, road salt		n/a	mg/L			1.9 99	No		97.7 33.7	263		9 103.0	51.8	43		
Chromium, total CO2, calculated	Natural deposits Naturally occurring	100 n/a	100 n/a	ug/L mg/L			ND 140 5.3 63	No -		1.7 ND 23.7 6.4	153 112	No NE No 1.7		ND 15.4	33		
Cobalt-59	Naturally occurring	n/a	n/a	ug/L			ND 140	No.		4.3 0.5	153	No NE	2.3	ND	33		
Color, Apparent Copper	Naturally occurring metals or minerals  Household plumbing	15 AL=1.3	n/a 1.3	Color Units mg/L			ND 62 .02 140	No -	ND (	10 ND 0.04 ND	112 153	No NE		ND 0.09	31		
Dissolved Solids, total	Naturally occurring minerals and metals	n/a	n/a	mg/L			79 35	No.		305 149	57	No 11		175	14		
Fluoride	Erosion of natural deposits  Measure of the calcium and magnesium	2.2 n/a	n/a n/a	mg/L	No_L		VD 99	No_		ND ND	263	No NE No 26		ND 85.7	43 156		
Hardness, total Hexavalent Chromium	Erosion of natural deposits	n/a	n/a	mg/L ug/L	No N	ND 0.96 0	4.2 239 .22 78	No_ No_	ND :	43.0 71.0 3.63 0.39	119	No NE	1.20	0.25	33		
Iron Lead	Naturally occurring Household plumbing, lead solder	300 AL=15	n/a 0	uğ/L	Yes N	ND 885 2	276 239	Yes	ND	424 86 ND ND	199 153	Yes NE		166 ND	156 33		
Lithium	Naturally occurring	n/a	n/a	ug/L ug/L		ND 7.4 2	ND 140 2.9 140	No_ No_	ND	4.8 1.1	153	No NE	2.1	1.2	33		
Magnesium Manganese	Naturally occurring	n/a 300	n/a n/a	mğ/L ug/L	No 0	.46 4.64 1	.67 239	No_	1.48	9.35 4.54 146 17	199 199	No 3.1	8 13.00 205		156 156		
Manganese Molybdenum	Naturally occurring Naturally occurring	n/a	n/a	uğ/L	No N	1 DN DI	ND 140	No_ No_	ND	ND ND	153	No NE	) ND	ND	33		
Nickel Nitrato	Alloys, coatings manufacturing, batteries	100	n/a 10	ug/L	No_L		0.5 140	No_		4.4 0.7	153	No NE No 0.2	2.9 26 4.73	0.7 2.07	33 43		
Nitrate Nitrite	Natural deposits, fertilizer, septic tanks Natural deposits, fertilizer, septic tanks	1	1	mg/L mg/L			.90 99 ND 99	No _		9.92 3.68 ND ND	263 263	No NE		ND	43		
Perchlorate	Fertilizers, solid fuel propellant, fireworks	15 n/a	5	uğ/L	No_L		.41 145	No_		1.25 0.24	149	No NE No 6.0		0.20 7.3	35 29		
pH pH, field	Measure of water acidity or alkalinity Measure of water acidity or alkalinity	n/a		pH Units pH Units			7.2 64 7.2 36	No _		8.5 7.2 8.1 7.3	111	No 7.0		7.4	16		
Phosphate, total	Added to keep iron in solution	n/a	n/a	mg/L	No N	ID 3.56 0	.77 239	No.	ND ·	1.65 0.33	199	No NE			156		
Potassium Silicon	Naturally occurring Naturally occurring	n/a n/a	n/a n/a	mg/L mg/L			.71 239 5.6 140	No _		3.88 1.23 10.2 7.6	199 153	No 0.9 No 7.9		1.57 9.5	156 33		
Sodium	Naturally occurring	n/a	n/a	mğ/L	No 3	.5 60.9	7.5 239	No.		55.3 16.3			3 55.4		156		
Specific Conductance Strontium-88	Total of naturally occurring minerals  Naturally occurring	n/a n/a	n/a n/a	umho/cm mg/L	No 5		29 63 0.039 140	No _		545 225 .148 0.06	112 9 153		3 524 149 0.14	306 0 0.086	31 33		
Sulfate Tin	Naturally occurring	250	n/a	mğ/L	No N	ND 29.0 8	3.4 99	No.		58.0 20.8		No 7.5		14.1	43		
Titanium	Solder used in plumbing Naturally occurring	n/a n/a	n/a n/a	ug/L ug/L			ND 140 ND 239	No _		ND ND ND ND	153 199	No NE		ND ND	33 156		
Total Organic Carbon (TOC)	Naturallý occurring	n/a	n/a	mg/L	No N	1 DN DI	ND 11	No.		ND ND	11	No NE		ND 1.0	6		
Turbidity Vanadium	Silts and clays in aquifer Naturally occurring	5 n/a	n/a n/a	NTU ug/L			ND 62 ND 140	No _		1.9 ND 5.2 ND	113 153	No NE		1.0 ND	31		
Zinc	Naturallý occurring, plumbing	5	n/a	mğ/L			ND 140	No		0.02 ND	153	No NE	) ND	ND	33		
Synthetic Orga	nic Compounds including	Pas	tici	des a	nd He	rhicide	8										
Cynthetic Orga					iu iie	FIDICIUC	_										
Alachlor ESA Alachlor OA	Degradation product of Alachlor Degradation product of Alachlor	50	n/a n/a		No N		ND 102 ND 102			ND ND	205 205	No NE		ND ND	37 37		
Aldicarb Sulfone	Pesticide used on row crops	2	1	ug/L	No N	ID ND	ND 102 ND 119	No -		ND ND	206	No NE	) ND	ND	36		
Aldicarb Sulfoxide Chlordane, Total	Pesticide used on row crops Residue of banned termiticide	2	n/a	uğ/L ug/L			ND 119 ND 86	No No		0.59 ND ND ND	206 137	No NE		ND ND	36 35		
1.4-Dioxane	Used in manufacturing processes	50	n/a	ug/L		ID 0.18	ND 84	No.	ND (	0.22 ND	153	No NE	1.33	0.19	48		
Hexazinone Metalaxvl	Used as a herbicide Used as a fungicide	50 50	n/a n/a	ug/L ug/L			ND 81 ND 81	No_ No_		ND ND ND ND	161 161	No NE		ND ND	35 35		
Metolachlor ESA	Degradation product of Metolachlor	50	n/a	ug/L	No N	ID ND	ND 102	No_	ND :	3 20 ND	205	No NE	ND (	ND	37		
Metolachlor OA Tetrachloroterephtalic Acid	Degradation product of Metolachlor Used as a herbicide	50 50	n/a n/a	uğ/L ug/L			ND 102 ND 96	No_ No_	ND 1	1.18 ND 2.33 ND	205 150	No NE		ND ND	37 35		
Total do lilor otor opritalio 7 tota	OVA AV A HOISING		TI/G	ug/L	_INOI	ND ND	<b>11</b> D 30	140	IVD	2.00 ND	100	140 142	1,10	110			
Volatile Organi	c Compounds																
Chlorobenzene	From industrial chemical factories	5	n/a	ug/L	No N			No_		ND ND	239	No NE		ND	69		
Chlorodifluoromethane	Used as a refrigerant From industrial chemical factories	5	n/a	ug/L	No N	ID ND	ND 136	_Yes_	ND	6.30 ND	239 239	No NE	1.09	ND ND	69 69		
Cis-1,2-Dichloroethene 1.3-Dichlorobenzene	Used as a fumigant and insecticide	5	n/a n/a	ug/L ug/L	No N		ND 136 ND 136	No_ No_	ND ND	ND ND	239	No NE		ND ND	69		
1,4-Dichlorobenzene	Used as a fumigant and insecticide Refrigerant, aerosol propellan	5	n/a	ug/L	No N	ND 0.31	ND 136	No_	ND	ND ND	239 239	No NE	ND ND	ND ND	69 69		
1,1-Dichloroethane	Degreaser, gasoline, manufacturing	5	n/a n/a	ug/L ug/L	No N		ND 136 ND 136	No_ No_	ND	ND ND ND ND	239	No NE	ND ND	ND	69		
1,2-Dichloroethane	From industrial chemical factories From industrial chemical factories	5	n/a	ug/L	No_N	ID ND	ND 136	No_	ND	ND ND	239 239	No NE	ND ND	ND ND	69 69		
1,1-Dichloroethene 1,2-Dichloropropane	From industrial chemical factories	5	_n/a 0	ug/L ug/L	No N	ID ND	ND 136 ND 136	No_ No_	ND	ND ND	239	No NE	ND ND	ND	69		
Ethyl Benzene	From paint on inside of water storage tank From manufacturing facilities		n/a	ug/L ug/L	No_N	ID ND	ND 136	No_	ND	ND ND	239 239	No NE	ND ND	ND ND	69 69		
Methylethylketone (MEK)	Used in the coatings industry	50	n/a n/a	ug/L	No N	ID ND	ND 136	No_ No_	ND	ND ND ND ND	239	No NE	ND ND	ND	69		
	Gasoline From paint on inside of water storage tank	10	n/a n/a	ug/L ug/L	No_N	ID ND	ND 136	No_	ND	0.38 ND 0.21 ND	239 239	No NE		ND ND	69 69		
p,m-Xylene	From paint on inside of water storage tank	5	n/a	ug/L	No N	ID 0.35	ND 136 ND 136	No_ No_	ND	ND ND	239	No NE	ND ND	ND	69		
Tetrachloroethene Tetrahydrofuran	Factories, dry cleaners, spills Solvent for natural and synthetic resins	5 50	0 n/a	ug/L ug/L	No_N	ID ND	ND 136	_No_	ND	ND ND	239 239	No NE		0.25 1.27	69 69		
Toluene	From paint on inside of water storage tank	5	n/a	ug/L	No_1	ND 0.15	ND 136 ND 136	No_ No_	ND	ND ND	239	No NE	ND ND	ND	69		
1,2,4-Trichlorobenzene	Discharge from textile-finishing factories		n/a	ug/L	_No_N	ND 0.27	ND 136	No_	ND	ND ND	239 239	No NE	) ND	ND ND	69 69		
1,1,1-Trichloroethane Trichloroethene	Metal degreasing sites, factories  Metal degreasing sites, factories	5	_n/a 0	ug/L ug/L	<u>No</u> N		ND 136 ND 136	No_ No_	ND ND	ND ND ND ND	239	No NE		ND ND	69		
Trichlorofluoromethane	Dry cleaning,propellant,fire extinguishers		n/a	uğ/L	_No_1	ND ND	ND 136	No_	ND	ND ND	239 239	No NE	ND ND	ND	69		
1,2,3-Trichloropropane 1,1,2-Trichlorotrifluoroethane	Degreasing agent, manufacturing Solvent in paints and varnishes	5	n/a n/a	ug/L ug/L	No N		ND 136 ND 136	No_ No_	ND ND	0.25 ND ND ND	239	No NE		ND ND	69 69		

	WATER (	<b>)</b> UA	L	TY I	BY L	DISTR	IBU	TI(	ON A	ARE	ZA							
	mpounds as well as Contaminants	MOL	MOL O	11-24 -5		Distribution				Distrib						ution A		
Detected Compound	Likely Source	MCL	MCLG	Unit of Measure	Violation Yes/No			No. of			ge of Re High Value	Avg. N		Violation Yes/No	Low	ge of Re High Value	Avg.	No. of Tests
Inorganics																		
Alkalinity to pH 4.5 mg CaCO3/L Aluminum	Naturally occurring Naturally occurring	n/a n/a	n/a n/a	mg/L mg/L	No 1	ND 172.0 ND 0.21	68.0 0.04	99 123	No_		61.0 0.07	35.4 0.02				39.2 0.03	31.2 0.01	<u>6</u> 6
Ammonia, free Arsenic	Some fertilizers, septic systems Erosion of natural deposits	n/a 10	n/a 0	mg/L ug/L		ND ND	ND ND	155 123	No		ND ND	ND ND	6	No N	ND	ND	ND ND	6
Barium Boron	Erosion of natural deposits Naturally occurring	n/a	n/a	mg/L mg/L	No N	ND 0.08 ND ND	0.03 ND	123 135	No_ No_	ND	0.03 ND	0.02 ND	6	No N	1D	ND ND	ND ND	6
Cadmium	Naturally occurring Natural deposits, galvanized pipe Naturally occurring, pH control	n/a 5 n/a	n/a 5 n/a	ug/L ug/L mg/L	No I	ND 236.0 ND ND 8.4 53.2	ND ND 32.1	216 123 135	No No No	ND ND 9.3	ND ND 20.6	ND ND 13.2	6	No_N	1D	ND ND 14.8	ND ND 10.5	<u>2</u> 6 6
Chloride	Naturally occurring, salt water intrusion, road salt Natural deposits	250 100	n/a 100	mg/L ug/L	No 1	10.8 118.0 ND 1.8	51.7 ND	435 123	No No		95.4 0.9	77.3 0.6	6	No_1	2.4 1	17.8	13.8 ND	6
CO2, calculated Cobalt-59	Naturally occurring Naturally occurring	n/a n/a	n/a n/a	mg/L ug/L	No (	0.3 26.1 ND 0.5	8.2 ND	97 123	No_ No_	2.0 ND	7.4 ND	4.9 ND	6	No N	1D	ND	8.4 ND	6
Copper	Naturally occurring metals or minerals Household plumbing Naturally occurring minerals and metals	15 AL=1.3 n/a	n/a 1.3 n/a	Color Units mg/L mg/L	No 1	ND 5 ND 0.09 72 362	ND ND 221	99 123 47	<u>No</u> <u>No</u> No	ND ND 143	5 ND 209	ND ND 185	6	No N	1D (	ND 0.29 NA	ND 0.11 NA	6 6 0
Fluoride Hardness, total	Erosion of natural deposits  Measure of the calcium and magnesium	2.2 n/a	n/a n/a	mg/L mg/L	No 1	ND ND 29.0 180.0	ND	435 135	No_ No_	ND	ND 62.0	ND 44.1	6	No 1 No 2	ND 19.4	ND 57.7	ND 38.2	6
Iron	Erosion of natural deposits  Naturally occurring  Household plumbing, lead solder	n/a 300	n/a n/a 0	uğ/L uğ/L	No I	ND 1.74 ND 263		105 135	No_ No_	ND	1.15 50	0.57 ND	6	No N	ND	0.52 ND ND	0.28 ND ND	6 6 6
Lithium	Household plumbing, lead solder Naturally occurring Naturally occurring	n/a n/a	n/a n/a	ug/L ug/L mg/L	No 1	ND ND ND 2.5 1.94 12.10	ND ND 7.09	123 123 135	No No No	ND ND 2.54	ND ND 2.93	ND ND 2.68	6	No N	1D	ND	ND ND 2.92	6
Manganese Molybdenum	Naturally occurring Naturally occurring	300 n/a	n/a n/a	ug/L ug/L	No I	ND 99 ND ND	13 ND	135 123	No_ No_	ND ND	ND ND	ND ND	6	No N	1D 1D	ND ND	ND ND	6
	Alloys, coatings manufacturing, batteries Natural deposits, fertilizer, septic tanks Natural deposits, fertilizer, septic tanks	100 10 1	n/a 10 1	mg/L mg/L mg/L	No (	ND 1.5 0.10 8.57 ND ND		123 435 435	No No No	ND 0.34 ND	0.7 0.75 ND	ND 0.50 ND	6	No_0	).13 1		ND 0.48 ND	6 6 6
Perchlorate pH	Fertilizers, solid fuel propellant, fireworks Measure of water acidity or alkalinity	15 n/a	5 n/a	ug/L pH Units	No I	ND 9.02 6.7 8.7	2.05 7.3	244 100	No No		0.20 7.5	0.11 7.2	6	No_N	1D (	0.47	0.13 6.9	6
Phosphate, total	Measure of water acidity or alkalinity  Added to keep iron in solution	n/a n/a	n/a n/a	pH Units mg/L	No I	7.0 8.1 ND 1.41	7.3 ND	57 135	No _No	7.0 ND	7.6 ND	7.3 ND	6	No N	ND	ND	7.2 ND	6
Silicon	Naturally occurring Naturally occurring Naturally occurring	n/a n/a n/a	n/a n/a n/a	mg/L mg/L mg/L	No 4	0.47 6.33 4.1 8.6 7.4 98.9	2.26 6.5 30.5	135 123 135	<u>No</u> <u>No</u> No	3.8	0.93 5.2 61.4	0.76 4.3 47.6	6	No 5	5.9	7.4	0.63 6.3 9.0	6 6 6
Specific Conductance	Total of naturally occurring minerals  Naturally occurring	n/a n/a	n/a n/a	umho/cm mg/L	No 6	7.4 96.9 66 611 0.027 0.187	366	99	No_	241	397 0.063	344 0.056	6	No 1	11 1	172	129 0.036	6
Tin	Naturallý occurring Solder used in plumbing	250 n/a	n/a n/a	mğ/L ug/L	No 3	3.2 58.2 ND ND	34.3 ND	435 123	No_ No_	5.8 ND	7.1 ND	6.6 ND	6	No N	ND	ND	10.3 ND	6
_Titanium _Total Organic Carbon (TOC) _Turbiditv	Naturally occurring Naturally occurring Silts and clays in aquifer	n/a n/a 5	n/a n/a n/a	ug/L mg/L NTU	No 1	ND 5.8 ND ND ND 4.0	ND ND 0.45	135 6 99	No No No	ND ND ND	ND ND 0.50	ND ND ND	2	No N	ND	ND ND 0.90	ND ND ND	6 2 6
<u>V</u> anadiúm	Naturally occurring Naturally occurring, plumbing	n/a 5	n/a n/a	ug/L mg/L	No 1	ND 1.4 ND 0.10	ND	123 123	No_ No_	ND ND	ND ND	ND ND	6	No N	1D 2	2.5 ND	ND ND	6
					L													
Synthetic Orga	nic Compounds including	Pes	tici	des ai	nd He	erbicid	es											
Alachlor ESA Alachlor OA	Degradation product of Alachlor Degradation product of Alachlor	50 50	n/a n/a	ug/L ug/L		ND 0.86 ND 0.55	ND ND	237 237	No_	ND ND	ND ND	ND ND		No No	ND ND	ND ND	ND ND	<u>6</u> 6
Aldicarb Sulfone Aldicarb Sulfoxide	Pesticide used on row crops Pesticide used on row crops	4	1	ug/L ug/L	No 1	ND 0.63 ND 0.78	ND ND	311	No_ No_	ND ND	ND ND	ND ND	6 6	No No	ND ND	ND ND	ND ND	6
Chlordane, Total 1,4-Dioxane Hexazinone	Residue of banned termiticide Used in manufacturing processes Used as a herbicide	50 50	n/a n/a n/a	ug/L ug/L ug/L	No I	ND ND ND 0.10 ND 0.65	ND ND ND	124 129 155	<u>No</u> <u>No</u> No	ND ND ND	ND ND ND	ND ND ND	6	No	ND ND ND	ND ND ND	ND ND ND	6 6 6
Metalaxvl	Used as a fungicide Degradation product of Metolachlor Degradation product of Metolachlor	50 50	n/a n/a	ug/L ug/L	No 1	ND 0.03 ND 0.70 ND 2.45	ND 0.56	155 237	No No	ND	ND ND	ND ND	6	No No	ND ND	ND ND	ND ND	6 6
Metolachlor OA Tetrachloroterephtalic Acid	Degradation product of Metolachlor Used as a herbicide	50 50	n/a n/a	ug/L ug/L	1 oN	ND 2.62 ND 10.17	ND 1.66	237 205	No_ No_	ND ND	ND ND	ND ND			ND ND	ND ND	ND ND	6 6
Volatile Organi	c Compounds																	
Chlorobenzene Chlorodifluoromethane	From industrial chemical factories	5 5	n/a	ug/L	No N		ND	213	No_		ND	ND				ND ND	ND	8
	Used as a refrigerant From industrial chemical factories Used as a fumigant and insecticide	5 5	n/a n/a n/a	ug/L ug/L ug/L	No 1 No 1 No 1	ND ND	ND ND ND	213 213 213	No No No	ND	ND ND ND	ND ND ND	9	No	ND	ND ND ND	ND ND ND	8 8 8
1,4-Dichlorobenzene Dichlorodifluoromethane	Used as a fumigant and insecticide Refrigerant, aerosol propellan	5 5	n/a n/a	ug/L ug/L	No N	ND ND ND ND	ND ND	213 213	No_ No_	ND ND	ND ND	ND ND	9 _	No No	ND ND	ND ND	ND ND	<u>8</u> 8
1,1-Dichloroethane 1,2-Dichloroethane 1,1-Dichloroethene	Degreaser, gasoline, manufacturing From industrial chemical factories From industrial chemical factories	5 5 5	n/a n/a n/a	ug/L ug/L ug/L	No N	ND ND	ND ND ND	213 213 213	No No No	ND ND ND	ND ND ND	ND ND ND	9	No	ND	ND ND ND	ND ND ND	8 8 8
1,1-Dichloroethene 1,2-Dichloropropane Ethyl Benzene	From industrial chemical factories From paint on inside of water storage tank	5	n/a	ug/L ug/L	No N	ND 0.54 ND ND	ND ND	213 213	No No No	ND	ND ND	ND ND	9 _	No No	ND ND	ND ND	ND ND	8
4-Methyl-2-Pentanone Methylethylketone (MEK)	From manufacturing facilities Used in the coatings industry	50 50	n/a n/a	ug/L ug/L	No N	ND ND	ND ND	213 213	No_ No_	ND ND	ND ND	ND ND	9	No	ND ND	ND ND	ND ND	8 8
Methyl-Tert-Butyl Ether o-Xylene p,m-Xylene	Gasoline From paint on inside of water storage tank From paint on inside of water storage tank	10 5 5	n/a n/a n/a	ug/L ug/L ug/L	No 1 No 1 No 1		ND ND ND	213 213 213	No No No	ND ND ND	ND ND ND	ND ND ND	9	No	ND	ND ND ND	ND ND ND	8 8 8
Tetrachloroethene Tetrahydrofuran	Factories, dry cleaners, spills Solvent for natural and synthetic resins	5 50	0 n/a	ug/L ug/L		ND ND ND ND	ND ND	213 213	No No	ND ND	ND ND	ND ND	9 _	No No	ND ND	ND ND	ND ND	8 8
Toluene 1,2,4-Trichlorobenzene	From paint on inside of water storage tank Discharge from textile-finishing factories	5 5	n/a n/a	ug/L ug/L	_No_! _No_!	ND ND ND ND	ND ND	213 213	No_ No_	ND ND	ND ND	ND ND	9 _	No	ND ND	ND ND	ND ND	8
1,1,1-Trichloroethane Trichloroethene Trichlorofluoromethane	Metal degreasing sites, factories Metal degreasing sites, factories Dry cleaning,propellant,fire extinguishers	5 5 5	n/a 0 n/a	ug/L ug/L ug/L	No I	ND ND ND ND ND ND	ND ND ND	213 213 213	<u>No</u> No No		ND ND ND	ND ND ND	9	No	ND	ND ND ND	ND ND ND	8 8 8
1.2.3-Trichloropropane	Degreasing agent, manufacturing Solvent in paints and varnishes	5 5	n/a n/a	ug/L ug/L	_No_I	ND ND ND ND	ND ND	213 213	No No	ND ND	ND ND	ND ND	9	No	ND	ND ND	ND ND	8 8
				-														

WATER QUALITY BY DISTRIBUTION AREA								
Naturally Occuring Co.	mpounds as well as Contaminants				Distribution Area 35 Distribution Area 39 Distribution Area	ea 44		
<b>Detected Compound</b>	Likely Source	MCL	MCLG	Unit of Measure	Range of Readings ation Low High Avg. No. of Violation Low Hig	Avg. No. of		
Inorganics					Value Value Value lests losino Value Value Value lests losino Value Valu	aide lests		
	Naturally occurring	n/a n/a	n/a n/a	mg/L mg/L	ND ND ND 10 No ND 0.04 0.02 8 No ND 0.03 0.	0.7 5 .02 5		
Ammonia, free Arsenic	Some fertilizers, septic systems  Erosion of natural deposits	n/a 10 2	n/a 0 2	mg/L ug/L	ND ND ND 10 No ND ND ND 8 No ND ND N	ID 5 ID 5		
Barium Boron Bromide	Erosion of natural deposits  Naturally occurring  Naturally occurring	n/a n/a	n/a n/a	mg/L mg/L ug/L		ID 5 ID 5 ID 5		
Cadmium	Natural deposits, galvanized pipe Naturally occurring, pH control	5 n/a	5 n/a	ug/L mg/L	ND ND ND 10 No ND ND ND 8 No ND ND N	ID 5 2.7 5		
Chloride	Naturally occurring, salt water intrusion,road sal Natural deposits		n/a 100		ND 38.3 22.5 105 No 7.7 13.7 9.4 8 No 14.2 19.5 16	6.5 5 ID 5		
CO2, calculated	Naturally occurring Naturally occurring	n/a n/a	n/a n/a	mg/L ug/L	0.6 14.1 7.7 10 No 1.3 4.8 3.3 6 No 3.5 12.8 8	3.0 5 ID 5		
	Naturally occurring metals or minerals Household plumbing	15 AL=1.3	n/a		ND ND ND 10 No ND ND ND 6 No ND 14 5			
	Naturally occurring minerals and metals  Erosion of natural deposits	n/a 2.2	n/a n/a	mğ/L mg/L	269 307 291 5 No 60 85 73 6 No 101 109 10 ND ND ND 105 No ND ND ND 8 No ND ND N	ID 5		
	Measure of the calcium and magnesium  Erosion of natural deposits	n/a n/a	n/a n/a	mg/L ug/L	ND 0.25 0.08 10 No 0.18 0.81 0.52 8 No 0.23 0.55 0.	5.6 5 .38 5		
Iron Lead Lithium	Naturally occurring Household plumbing, lead solder	300 AL=15		ug/L ug/L	ND ND ND 10 No ND ND ND 8 No ND ND N	34 5 ID 5 ID 5		
	Naturally occurring Naturally occurring Naturally occurring	n/a n/a 300	n/a n/a n/a	ug/L mg/L ug/L	9.73 12.70 11.48 10 No 1.83 3.08 2.27 8 No 3.13 3.71 3.	ID 5 .37 5 ID 5		
Molybdenum Nickel	Naturally occurring Naturally occurring Alloys, coatings manufacturing, batteries	n/a 100	n/a n/a	ug/L ug/L ua/L	ND ND ND 10 No ND ND ND 8 No ND ND N	ID 5 ID 5		
	Natural deposits, fertilizer, septic tanks Natural deposits, fertilizer, septic tanks	10	10	mg/L mg/L	0.67 8.23 5.66 105 No 0.02 0.17 0.10 8 No 0.77 0.87 0.	.81 5 ID 5		
Perchlorate	Fertilizers, solid fuel propellant, fireworks Measure of water acidity or alkalinity	15 n/a	5 n/a	ug/L pH Units		.37 5		
pH, field Phosphate, total	Measure of water acidity or alkalinity Added to keep iron in solution	n/a n/a	n/a n/a	pH Units mg/L	7.2 7.7 7.4 6 No 7.0 7.5 7.2 5 No 7.1 7.3 7.  ND ND ND ND 10 No ND ND ND 8 No ND ND N	ID 5		
Potassium Silicon	Naturally occurring Naturally occurring	n/a n/a	n/a n/a	mg/L mg/L	7.4 8.5 7.9 10 No 5.1 8.0 6.5 8 No 6.5 7.7 6.			
Sodium Specific Conductance	Naturally occurring Total of naturally occurring minerals	n/a n/a	n/a n/a		387 508 450 10 No 86 125 102 6 No 129 169 14			
Strontium-88 Sulfate	Naturally occurring Naturally occurring	250	n/a n/a	mg/L mg/L	0.118 0.140 0.133 10 No 0.024 0.037 0.031 8 No 0.037 0.050 0. ND 70.8 38.1 105 No 5.6 7.8 6.6 8 No 9.6 11.9 10	).7 5		
Tin Titanium Total Organia Carbon (TOC)	Solder used in plumbing Naturally occurring	n/a n/a n/a	n/a n/a n/a	ug/L ug/L	ND ND ND 10	D 5		
Total Organic Carbon (TOC) _Turbidity _Vanadium	Silts and clays in aquifer Naturally occurring	5 n/a	n/a n/a	mg/L NTU ug/L	ND ND ND 2 No ND ND ND 1 No ND	D 5		
Zinc	Naturally occurring, plumbing	5		mg/L	ND 0.09 0.04 10 No ND ND ND 8 No ND ND NI			
Synthetic Orga	nic Compounds including	Pes	tici	des a	Herbicides			
Alachlor ESA Alachlor OA	Degradation product of Alachlor Degradation product of Alachlor	50 50	n/a	ug/L	ND ND ND 17 No ND ND ND 6 No ND			
Aldicarb Sulfone Aldicarb Sulfoxide	Pesticide used on row crops Pesticide used on row crops	2	1	ug/L ug/L	ND   ND   ND   10	0 6		
Chlordane, Total 1,4-Dioxane	Residue of banned termiticide Used in manufacturing processes	50	n/a n/a	ug/L	ND ND ND 10 No ND ND ND 6 No ND	0 6 0 5		
Hexazinone Metalaxyl	Used as a herbicide Used as a fungicide	50 50	n/a n/a	ug/L	ND ND ND 16 No ND ND ND 6 No ND	5		
Metolachlor ESA Metolachlor OA	Degradation product of Metolachlor  Degradation product of Metolachlor	50 50 50	n/a n/a	uğ/L	ND 2.12 ND 17 No ND ND ND 6 NO ND	5		
Tetrachloroterephtalic Acid	Used as a herbicide	50	n/a	ug/L	ND 17.10 1.56 38 No ND ND ND 6 No ND ND ND	D 5		
Volatile Organi			,					
Chlorobenzene Chlorodifluoromethane	From industrial chemical factories Used as a refrigerant	5 5 5	n/a n/a	uă/L	ND ND ND 41 No ND ND ND 16 No ND	D 9		
Cis-1,2-Dichloroethene 1,3-Dichlorobenzene 1,4-Dichlorobenzene	From industrial chemical factories Used as a fumigant and insecticide Used as a fumigant and insecticide	5 5	n/a n/a n/a	uğ/L	ND ND ND 41	D 9		
Dichlorodifluoromethane 1,1-Dichloroethane	Refrigerant, aerosol propellan  Degreaser, gasoline, manufacturing	5 5	n/a n/a	uğ/L	ND ND ND 41 NO ND ND ND 16 NO ND	D 9		
1.2-Dichloroethane	From industrial chemical factories From industrial chemical factories	5 5	n/a n/a	uğ/L	ND ND ND 41 No ND ND ND 16 No ND	D 9 D 9		
1,1-Dichloroethene 1,2-Dichloropropane Ethyl Benzene	From industrial chemical factories From paint on inside of water storage tank	5 5	n/a	uğ/L ug/L	ND 1.95 ND 41 NO ND ND ND 16 NO ND	D 9 D 9		
4-Methyl-2-Pentanone Methylethylketone (MEK)	From manufacturing facilities Used in the coatings industry	50 50	n/a n/a	ug/L	ND ND ND 41 No ND ND 16 No ND	D 9		
Methyl-Tert-Butyl Ether o-Xylene	From paint on inside of water storage tank	10	n/a n/a	ug/L	ND ND ND 41 No ND ND 16 No ND	D 9		
p,m-Xylene Tetrachloroethene Tetrahydrofuran	From paint on inside of water storage tank Factories, dry cleaners, spills Solvent for natural and synthetic resins	5 5 50	n/a 0 n/a	ug/L ug/L ug/L	ND ND ND 41 No ND ND 16 No ND	D 9		
Toluene 1.2.4-Trichlorobenzene	From paint on inside of water storage tank Discharge from textile-finishing factories	5_	n/a n/a n/a	ug/L	ND ND ND 41 No ND ND ND 16 NO ND	D 9		
1,1,1-Trichloroethane Trichloroethene	Metal degreasing sites, factories  Metal degreasing sites, factories	5	n/a 0		ND ND ND 41 No ND ND ND 16 No ND	D 9		
Trichlorofluoromethane 1.2.3-Trichloropropane	Dry cleaning,propellant,fire extinguishers Degreasing agent, manufacturing	5 5	n/a n/a	uğ/L ug/L	ND ND ND 41 No ND ND ND 16 No ND	D 9 D 9		
_1,1,2-1 richlorotritluoroethane	Solvent in paints and varnishes	5	n/a	uğ/L	NO ND ND ND 16 NO ND	D 9		

	WATER (	<b>QU</b> A	LI	TY	_				1								
Naturally Occuring Co Detected Compound	mpounds as well as Contaminants  Likely Source	MCL	MCLG	Unit of Measure		-	Reading	<u>IS</u> No. of	Violatio	Rang n Low		adings Avg. No.		<u>Ra</u>		eadings Avg. I	No. of
Inorganics					Yes/No	Value Valu	ie Value	Tests	Yes/No	Value	Value \	Value Tes	ts Yes/	No Value	e Value	Value	Tests
Huoride Hardness, total Hexavalent Chromium Iron Lead Lithium Magnesium Manganese Molybdenum Nickel Nitrate Nitrate Perchlorate pH ph hild Phosphate, total Potassium Specific Conductance Strontium-88 Sulfate Tin Titanium Total Organic Carbon (TOC) Turbidity Vanadium Zinc	Naturally occurring Some fértilizers, septic systems Erosion of natural deposits Erosion of natural deposits Naturally occurring Naturally occurring Naturally occurring, pH control Naturally occurring, pH control Naturally occurring, pH control Naturally occurring, pH control Naturally occurring Naturally occurring Naturally occurring Naturally occurring Naturally occurring Naturally occurring metals or minerals Household plumbing Naturally occurring minerals and metals Erosion of natural deposits Measure of the calcium and magnesium Erosion of natural deposits Naturally occurring Household plumbing, lead solder Naturally occurring Natural deposits, fertilizer, septic tanks Natural deposits, fertilizer, septic tanks Natural deposits, fertilizer, septic tanks Measure of water acidity or alkalinity Naturally occurring	100 n/a n/a 15 AL=1.3 n/a 2.2 n/a 300 AL=15 n/a 100 10 15 n/a 100 10 15 n/a	1.3 n/a	mg/L mg/L ug/L ug/L ug/L ug/L ug/L ug/L ug/L u	No   No   No   No   No   No   No   No	.04 0.89 ID ND	32.1 0.37 ND ND ND ND ND 0.7 5.0 ND 10.8 ND 9 0.02 64 ND 2.4 0.09 307 ND 0.16 ND ND 0.7 2.4 0.09 307 ND 0.16 ND ND 0.7 ND 0.0 ND 0 ND	25 35 35 26 35 35 66 30 31 35 25 35 25 35 31 66 66 35 35 35 66 66 66 35 35 35 66 66 35 35 66 66 35 35 66 66 35 35 66 35 35 66 66 37 66 66 37 66 66 37 66 66 66 37 66 66 66 66 66 66 66 66 66 66 66 66 66	No	ND 0.11 ND	0.61 ND ND ND ND ND ND ND 1.0 8.1 0.9 25.5 ND 15 0.04 74 6 0.2 2.7 0.44 0 8873 ND	28.4 34 340 ND 39 ND 40 ND 70 ND 70 ND 70 Solution 38 ND 40 Solution 40 Solution 35 ND 40 Solution 36 Solution 36 ND 40 Solution 36 Solution 36	No	ND ND ND ND ND ND 7.6 23.9 ND 1.5 ND ND 106 ND ND 106 ND ND ND ND ND ND ND ND ND ND ND ND ND	139 ND 69.4 0.54 ND ND 2.3 4.95 ND ND ND 1.18 ND 0.18 7.8 7.5 ND 1.15 10.0 22.2 256 0.071 9.0 ND ND	46.9 0.01 ND 14.9 29.0 ND 1.5 ND ND 1.5 4.55 ND	7 7 8 7 7 7 5 7 7 7 7 7 7 7 7 7 7 7 7 7
Alachlor ESA Alachlor OA Aldicarb Sulfone Aldicarb Sulfoxide Chlordane, Total 1,4-Dioxane Hexazinone		50 50 2 4 2 50 50 50 50 50	n/a n/a 1 1 n/a n/a n/a n/a	ug/L ug/L ug/L ug/L ug/L ug/L ug/L ug/L	No N	ND ND ND ND ND ND ND ND	ND ND ND ND ND ND ND ND ND ND ND ND ND N	27 27 25 25 25 26 26 26 27 27 27	No	ND ND ND ND ND ND ND ND ND ND	ND ND ND ND ND ND ND ND ND	ND 37 ND 35 ND 37 ND 37 ND 36 ND 34 ND 34 ND 34 ND 35 ND 35 ND 35	No N	ND ND ND ND ND ND ND ND ND ND ND	ND	ND ND ND ND ND ND ND ND ND ND ND	6 6 6 6 6 6 6 6
Chlorobenzene Chlorodifluoromethane Cis-1,2-Dichloroethene 1,3-Dichlorobenzene 1,4-Dichlorobenzene 1,1-Dichloroethane 1,1-Dichloroethane 1,2-Dichloroethane 1,2-Dichloroethane 1,2-Dichloroethene 1,2-Dichloropropane Ethyl Benzene 4-Methyl-2-Pentanone Methylethylketone (MEK; Methyl-Tert-Butyl Ether 0-Xylene p.m-Xylene Tetrachloroethene Tetrahydrofuran Toluene 1,2,4-Trichloroethane Trichloroethene Trichloroethene Trichloroethene Trichloroethene	From industrial chemical factories Used as a refrigerant From industrial chemical factories Used as a fumigant and insecticide Refrigerant, aerosol propellan Degreaser, gasoline, manufacturing From industrial chemical factories From industrial chemical factories From paint on inside of water storage tank From manufacturing facilities Used in the coatings industry Gasoline From paint on inside of water storage tank Factories, dry cleaners, spills Solvent for natural and synthetic resins. From paint on inside of water storage tank Discharge from textile-finishing factories Metal degreasing sites, factories Metal degreasing sites, factories Dry cleaning, propellant, fire extinguishers Degreasing agent, manufacturing Solvent in paints and varnishes	50 50 10 5 5 5 5 5 5 5 5 5 5 5	n/a	ug/L ug/L	No N	ID	ND N	36 36 36 36 36 36 36 36 36 36 36 36 36 3	No	ND N	ND N	ND 38	No   No   No   No   No   No   No   No	ND N	ND N	ND N	18 18 18 18 18 18 18 18 18 18 18 18 18 1

WATER QUALITY BY DISTRIBUTION AREA																			
Naturally Occuring Co.	mpounds as well as Contaminants					Distrib	oution A	rea 64		Di	stribut	ion Are	a EFWD		Distribution Area RSWD				
Detected Compound	Likely Source	MCL	MCLG	Unit of Measure	Violati		nge of Re		o. of	Violatio		ge of Re		of V	Ri liolation Lo	ange of F			
					Yes/N		Value		ests				Value T		Yes/No Valu			Tests	
Inorganics																			
Alkalinity to pH 4.5 mg CaCO3/L		n/a	n/a	mg/L			109.6		6	No_	ND	49.8	26.9		No 30.8	33.4	32.1	2	
Aluminum Ammonia, free	Naturally occurring Some fertilizers, septic systems	n/a n/a	n/a n/a	mg/L mg/L	No No	ND ND	ND ND		16 9	No_ No_	ND ND	0.06 ND	ND	8	No ND No ND	0.04 ND	0.02 ND	3 2	
Arsenic Barium	Erosion of natural deposits Erosion of natural deposits	10	2	uğ/L mg/L	No No	ND	ND ND		16 16	No_ No_	ND ND	ND ND			No ND No ND	ND ND	ND ND	3	
Boron Bromide	Naturally occurring Naturally occurring	n/a n/a	n/a n/a	mg/L ug/L	No	ND	ND 130.0	ND 2	26 5	No No	ND ND	ND 51.6	ND	8	No ND No ND	ND ND	ND ND	2	
Cadmium Calcium	Natural deposits, galvanized pipe Naturally occurring, pH control	5 n/a	5 n/a	ug/L mg/L	_No_	ND	ND 12.7	ND 1	16 26	No No	ND ND	ND 19.5		17 🗆	No ND No 9.7	ND 10.8	ND 10.3	3	
Chloride	Naturally occurring, salt water intrusion, road salt		n/a 100	mğ/L_		49.6	120.0	76.2	6	No_	4.7	16.3	8.4	8	No 8.5	12.7	10.6	2	
CO2, calculated	Natural deposits Naturally occurring	n/a	n/a	ug/L mg/L	No No	4.7	2.7 17.0	9.6	16 6	No_ No_	ND 3.3	ND 8.0	5.2	7 📙	No 1.5	0.8 2.2	0.7 1.9	3	
Cobalt-59 Color, Apparent	Naturally occurring metals or minerals	n/a 15	n/a n/a	ug/L Color Units	No No	ND ND	ND	ND	16 6	No_ No_	ND ND	2.4 5	ND	7 🗆	No ND No ND	ND ND	ND ND	3	
Copper Dissolved Solids, total	Household plumbing Naturally occurring minerals and metals	n/a	1.3 n/a	mg/L mg/L	No No	243	290	263	16 3	No_ No_	ND 41	0.03 87	59	4	No ND No 72	ND 72	ND 72	<u>3</u> 1	
Fluoride Hardness, total	Erosion of natural deposits  Measure of the calcium and magnesium	2.2 n/a	n/a n/a	mg/L mg/L	_No_ No	_ND _28.4	ND 72.7		6 26	No_ No_	ND ND	ND 54.0	ND 25.2	8	No <u>ND</u> No 33.3	ND 37.6	ND 35.4	2	
Hexavalent Chromium Iron	Erosion of natural deposits  Naturally occurring	n/a 300	n/a n/a	ug/L ug/L	No No				7 26	No_ No_	ND ND	0.50 95	0.19 39		No 0.60 No ND	0.82 100	0.71 58	2	
Lead Lithium	Household plumbing, lead solder Naturally occurring	AL=18		ug/L ug/L	No	ND	ND	ND 1	16 16	No_	ND ND	ND 1.1	ND ·	17 _	No ND No ND	ND ND	ND ND	3	
Magnesium Manganese	Naturally occurring Naturally occurring	n/a 300	n/a n/a	mg/L ug/L	No No		9.96	5.07 2	26 26	No No	0.23 ND	1.39 ND		8 🗆	No 2.19 No ND	2.60 ND	2.39 ND	2	
Molybdenum Nickel	Naturally occurring Alloys, coatings manufacturing, batteries	n/a 100	n/a n/a	ug/L ug/L	No No	ND	ND	ND 1	16 16	No_ No_	ND 1.1	ND 4.4	ND '	17	No ND No ND	ND ND	ND ND	3	
Nitrate Nitrite	Natural deposits, fertilizer, septic tanks  Natural deposits, fertilizer, septic tanks	10	10	mg/L mg/L	No	0.67	3.35	1.98	6	No	0.01 ND	1.54 ND		8	No 0.09 No ND	0.09 ND	0.09 ND	2	
Perchlorate	Fertilizers, solid fuel propellant, fireworks	15	5	uğ/L	No No	0.20	0.32	0.23	6	No_ No_	ND	0.17	ND	9	No ND	ND	ND	2	
pH pH, field	Measure of water acidity or alkalinity  Measure of water acidity or alkalinity	n/a n/a	n/a n/a	pH Units	No No	7.3	7.6	7.4	6	No_ No_	6.6	7.3	7.1	5	No 7.4 No 7.1	7.6 7.5	7.5 7.3	2	
Phosphate, total Potassium	Added to keep iron in solution Naturally occurring	n/a n/a	n/a n/a	mg/L mg/L	No No	0.93	2.18	1.31 2	26 26	No_ No_	ND 0.34	0.29 0.68	ND 0.44	8	No ND No 0.52	ND 0.55	ND 0.53	2	
Silicon Sodium	Naturally occurring Naturally occurring	n/a n/a	n/a n/a	mg/L mg/L	No No				16 26	No_ No_	3.1 4.2	4.2 11.4	3.6 ´ 7.6		No <u>6.4</u> No <u>6.4</u>	7.3 7.4	6.8 6.9	3	
Specific Conductance Strontium-88	Total of naturally occurring minerals  Naturally occurring	n/a n/a	n/a n/a	umho/cm mg/L	_No_	281 0.038			6 16	No_ No_	49 ND	142 0.039	83 0.028		No 106 No 0.033	113 3 0.037	109 0.035	3	
Sulfate Tin	Naturally occurring Solder used in plumbing	250 n/a	n/a n/a	mg/L ug/L	No No	12.9	24.4	18.6	6	No No	ND ND	4.4 ND	ND	8	No 6.4 No ND	7.8 ND	7.1 ND	2	
Titanium Total Organic Carbon (TOC)	Naturally occurring	n/a n/a	n/a n/a	ug/L mg/L	No No		ND I	ND 2	26 2	No_	ND ND	ND ND	ND ND	8	No ND No ND	ND ND	ND ND	2	
Turbidity Vanadium	Silts and clays in aquifer Naturally occurring	5 n/a	n/a n/a	NTU ug/L	_No_	ND	1.4	0.47	6	No No	ND ND	ND ND	ND	7 🗆	No ND No ND	ND ND	ND ND	2	
Zinc	Naturally occurring, plumbing	5		mg/L	No No				6	No	ND	ND			No ND	ND	ND	3	
					٠.				_										
Synthetic Orga	nic Compounds including	Pes	stici	des a	nd F	lerbi	cides	5											
Alachlor ESA	Degradation product of Alachlor	50		ug/L	No	ND	ND I	ND	6	No_	ND	ND	ND	1_8	No ND	ND	ND	2	
Alachlor OA Aldicarb Sulfone	Degradation product of Alachlor Pesticide used on row crops	50	1	ug/L ug/L	No No				6	No_ No_	ND ND	ND ND	ND	18	No ND No ND	ND ND	ND ND	2	
Aldicarb Sulfoxide Chlordane, Total	Pesticide used on row crops Residue of banned termiticide	4 2	n/a	ug/L ug/L		_ND	ND I	ND	6 5	No_ No_	ND ND	ND ND			No ND No ND	ND ND	ND ND	2	
1,4-Dioxane Hexazinone	Used in manufacturing processes Used as a herbicide	50 50	n/a n/a	ug/L ug/L	No No	ND	ND I	ND	5 5	No No	ND ND	3.94 ND	0.76 1		No ND No ND	ND ND	ND ND	2 2 2	
Metalaxyl Metolachlor ESA	Used as a fungicide Degradation product of Metolachlor	50 50	n/a	ug/L ug/L	No No	ND	ND I	ND	5	No No	ND ND	ND ND	ND	18	No ND	ND ND	ND ND	2	
Metolachlor OA Tetrachloroterephtalic Acid	Degradation product of Metolachlor	50 50	n/a	ug/L ug/L	No No	_ND	ND	ND	6	No_ No_	ND ND	ND ND	ND	18	No ND No ND	ND ND	ND ND	2	
<u>Tetraoriioroterepritailo 7 ola</u>	OSCI do a Horbicido	- 00	11/0	ug/L	INO		IND	ND	<b>5</b>	INO_	IVD	IND	IVD		NO NO	ND	TVD		
Volatile Organi	c Compounds																		
Chlorobenzene	From industrial chemical factories	5	n/a	ug/L	No	ND	ND	ND 1	11	No.	ND	ND	ND 4	2	No ND	ND	ND	10	
Chlorodifluoromethane Cis-1,2-Dichloroethene	Used as a refrigerant From industrial chemical factories	5 5	n/a n/a	ug/L ug/L	No No				11 11	No_ No_	ND ND	2.40 ND			No ND No ND	ND ND	ND ND	10 10	
1,3-Dichlorobenzene 1.4-Dichlorobenzene	Used as a fumigant and insecticide Used as a fumigant and insecticide	5	n/a n/a	uğ/L	No No	ND	ND	ND 1	11	No No	ND ND	ND ND	ND 4	2	No ND No ND	ND ND	ND ND	10 10	
	Refrigerant, aerosol propellan Degreaser, gasoline, manufacturing	5 5	n/a n/a	ug/L	No No	ND	ND	ND 1	11	No_ No_	ND ND	ND ND	ND 4	2 🗆	No ND No ND	ND ND	ND ND	10 10	
1,2-Dichloroethane 1,1-Dichloroethene	From industrial chemical factories From industrial chemical factories	5 5	n/a n/a	ug/L ug/L	No No	_ND	ND	ND 1	11	No_ No_	ND ND	ND ND	ND 4	2 _	No ND No ND	ND ND	ND	10 10	
1.2-Dichloropropane	From industrial chemical factories From paint on inside of water storage tank	5	0 n/a	ug/L ug/L	No	ND	ND	ND 1	11 11	No_ No_ No_	ND ND	ND	ND 4	2	No ND No ND	ND ND	ND ND	10 10 10	
Ethyl Benzene 4-Methyl-2-Pentanone Methylethylkotopa (MEK)	From manufacturing facilities	50	n/a	ug/L	No No	_ND	ND	ND 1	11	No_	ND	ND ND	ND 4	2 _	No ND	ND	ND	10	
Methyl-Tert-Butyl Ether		50 10	n/a	ug/L ug/L	No No	_ND	ND	ND 1	11 11	No_ No_	ND ND	ND ND	ND 4	2 _	No ND	ND ND	ND ND	10 10	
o-Xylene p,m-Xylene	From paint on inside of water storage tank From paint on inside of water storage tank	5	n/a n/a	ug/L ug/L	No No	ND	ND	ND 1	11 11	No_	ND ND	ND ND	ND 4	2 _	No ND No ND	ND ND	ND	10	
Tetrachloroethene Tetrahydrofuran	Factories, dry cleaners, spills Solvent for natural and synthetic resins	5 50		ug/L ug/L	No No	_ND	ND	ND 1	11 11	No_ No_	ND ND	ND ND	ND 4	2 🗆	No ND No ND	ND ND	ND ND	10 10	
Toluene 1,2,4-Trichlorobenzene	From paint on inside of water storage tank Discharge from textile-finishing factories	5	n/a n/a	ug/L ug/L	No No		ND	ND 1	11 11	No_ No_	ND ND	ND ND	ND 4	2 _	No ND No ND	ND ND	ND ND	10 10	
1,1,1-Trichloroethane Trichloroethene	Metal degreasing sites, factories  Metal degreasing sites, factories	5 5	n/a 0	ug/L ug/L	No No	_ND	ND	ND 1	11	No No	ND ND	ND 0.40	ND 4	2 🗆	No ND No ND	ND ND	ND	10 10	
Trichlorofluoromethane 1,2,3-Trichloropropane	Dry cleaning,propellant,fire extinguishers Degreasing agent, manufacturing	5	n/a n/a	ug/L ug/L	No No		ND	ND 1	11	No No	ND ND	ND ND	ND 4	2	No ND No ND	ND ND	ND ND	10 10	
	Solvent in paints and varnishes	5	n/a	ug/L	No				11	No_	ND	ND			No ND	ND		10	

aturally Occuring Con etected Compound		MCL	MCLG	Unit of		D.	ango of	Reading	ND ns
etected Compound	Likely Source	VICE	WICLG	Measure	Violatio Yes/N	n Lo	w Hig	h Avg. le Value	N
norganics									
kalinity to pH 4.5 mg CaCO3/l		n/a	n/a	mg/L	No		61.6	42.3	
luminum mmonia, free	Naturally occurring Some fertilizers, septic systems	n/a n/a	n/a n/a	mg/L mg/L	No.	_ND _ND	0.04 ND	0.01 ND	
rsenic	Erosion of natural deposits	10	0	ug/L		ND	ND	ND	
arium	Erosion of natural deposits	2	2	mg/L		ND	ND	ND	
oron romide	Naturally occurring Naturally occurring	n/a n/a	n/a n/a	mg/L ug/L		ND ND	ND ND	ND ND	-
admium	Natural deposits, galvanized pipe	5	5	ug/L	No	ND	ND	ND	
alcium hloride	Naturally occurring, pH control   Naturally occurring,salt water intrusion,road salt	n/a 250	n/a n/a	mg/L mg/L		7.6 5.2	22.6 33.2	14.8 20.3	
hromium, total	Natural deposits	100	100	ug/L		0.6	1.1	0.9	-
O2, calculated	Naturally occurring	n/a	n/a	mg/L	No	_1.8_	6.7	4.2	
obalt-59 olor, Apparent	Naturally occurring Naturally occurring metals or minerals	n/a 15	n/a n/a	ug/L Color Units		ND ND	ND ND	ND ND	
opper	Household plumbing	AL=1.3		mg/L		ND	ND	ND	
issolved Solids, total uoride	Naturally occurring minerals and metals  Erosion of natural deposits	n/a	n/a	mg/L	No_		149	118	_
ardness, total	Measure of the calcium and magnesium	2.2 n/a	n/a n/a	mg/L mg/L	No	ND 22.5	ND 78.1	ND 48.5	
exavalent Chromium	Erosion of natural deposits	n/a	n/a	uğ/L	_No_	0.41	1.12	0.77	-
on ead	Naturally occurring Household plumbing, lead solder	300 AL=15		ug/L ua/L		_ND _ND	39 ND	ND ND	
thium	Naturally occurring	n/a	n/a	ug/L ug/L		_ND	ND ND	ND ND	
agnesium	Naturally occurring	n/a	n/a	mğ/L	_No_	0.85	5.30	2.81	
anganese olybdenum	Naturally occurring Naturally occurring	300 n/a	n/a n/a	ug/L ug/L		ND ND	ND ND	ND ND	-
ckel	Alloys, coatings manufacturing, batteries	100	n/a n/a	ug/L ug/L		ND ND	ND	ND ND	
trate	Natural deposits, fertilizer, septic tanks	10	10	mg/L	No	0.04	2.34	1.50	
trite erchlorate	Natural deposits, fertilizer, septic tanks   Fertilizers, solid fuel propellant, fireworks	15	5	mg/L ug/L	_No_ No	ND ND	ND 0.32	ND 0.19	
H	Measure of water acidity or alkalinity	n/a		pH Units	No		7.5	7.3	
H, field	Measure of water acidity or alkalinity	n/a		pH Units		7.0	7.4	7.2	
nosphate, total otassium	Added to keep iron in solution Naturally occurring	n/a n/a	n/a n/a	mg/L mg/L		ND 36	ND 1.03	ND 0.64	_
licon	Naturally occurring	n/a	n/a	mg/L		4.8		5.7	
odium	Naturally occurring	n/a	n/a	mg/L_		4.2	17.1	11.0	_
pecific Conductance rontium-88	Total of naturally occurring minerals  Naturally occurring	n/a n/a	n/a n/a	umho/cm mg/L	No No	_67 _ND	0.052	160 0.034	-
ulfate	Naturally occurring	250	n/a	mg/L	No	ND	7.6	4.5	
n tanium	Solder úsed in plumbing	n/a	n/a	ug/L		ND	ND	ND	_
tanium otal Organic Carbon (TOC	Naturally occurring	n/a n/a	n/a n/a	ug/L mg/L		ND ND	ND ND	ND ND	-
ırbidity	Silts and clays in aquifer	5	n/a	NIU	No	_ND	ND	ND	
anadiúm nc	Naturally occurring Naturally occurring, plumbing	n/a 5	n/a n/a	ug/L mg/L		ND ND	ND ND	ND ND	
	nic Compounds including								
							71010.		
lachlor ESA	Degradation product of Alachlor	50	n/a					ND	_ 4
lachlor OA Idicarb Sulfone	Degradation product of Alachlor Pesticide used on row crops	50	n/a 1	ug/L ug/L	_No_ No	_ND _ND	ND ND	ND ND	
Idicarb Sulfoxide	Pesticide used on row crops	4	1	ug/L ug/L	No	_ND	ND	ND	
hlordane, Total	Residue of banned termiticide	2	n/a	ug/L	_No_	_ND	ND	ND	
4-Dioxane	Used in manufacturing processes	50	n/a	ug/L	No No	_ND_	0.29	0.17	
exazinone letalaxyl	Used as a herbicide Used as a fungicide	50 50	n/a n/a	ug/L ug/L	No No	_ND _ND	ND ND	ND ND	
letolachlor ESA	Degradation product of Metolachlor	50	n/a	uğ/L	No	_ND	ND	ND	
etolachlor OA trachloroterephtalic Acid	Degradation product of Metolachlor	50 50	n/a n/a	ug/L ug/L	No No	_ND _ND	ND ND	ND ND	
redition of Elephanic Acid	COOR GO O HOLDIOIGE	- 50	li/a	ug/L	140	טאי	עאי	, ND	
olatile Organi	c Compounds								
nlorobenzene	From industrial chemical factories	5	n/a	ug/L	_No	_ND	ND	ND	1
nlorobenzene nlorodifluoromethane	From industrial chemical factories Used as a refrigerant	5	n/a	ug/L	No	_ND	ND	ND	1
nlorobenzene nlorodifluoromethane s-1,2-Dichloroethene	From industrial chemical factories Used as a refrigerant From industrial chemical factories	5 5	n/a n/a	ug/L ug/L	No No	_ND _ND	ND ND	ND ND	1
nlorobenzene nlorodifluoromethane s-1,2-Dichloroethene s-Dichlorobenzene d-Dichlorobenzene	From industrial chemical factories Used as a refrigerant From industrial chemical factories Used as a fumigant and insecticide Used as a fumigant and insecticide	5 5 5 5	n/a n/a n/a n/a	ug/L ug/L ug/L	No No No No	ND ND ND ND	ND ND ND ND	ND ND ND	1
nlorobenzene nlorodifluoromethane s-1,2-Dichloroethene B-Dichlorobenzene t-Dichlorobenzene chlorodifluoromethane	From industrial chemical factories Used as a refrigerant From industrial chemical factories Used as a fumigant and insecticide Used as a fumigant and insecticide Refrigerant, aerosol propellan	5 5 5 5 5	n/a n/a n/a n/a n/a	ug/L ug/L ug/L ug/L ug/L	No No No No No	ND ND ND ND ND	ND ND ND ND	ND ND ND ND	1
nlorobenzene nlorodifluoromethane s-1,2-Dichloroethene B-Dichlorobenzene t-Dichlorobenzene chlorodifluoromethane	From industrial chemical factories Used as a refrigerant From industrial chemical factories Used as a fumigant and insecticide Used as a fumigant and insecticide Refrigerant, aerosol propellan Degreaser, gasoline, manufacturing	5 5 5 5	n/a n/a n/a n/a	ug/L ug/L ug/L ug/L ug/L ug/L	No No No No No No	ND ND ND ND ND	ND ND ND ND ND ND	ND ND ND ND ND	1
nlorobenzene nlorodifluoromethane s-1,2-Dichloroethene s-Dichlorobenzene 4-Dichlorobenzene chlorodifluoromethane 1-Dichloroethane 1-Dichloroethene	From industrial chemical factories Used as a refrigerant Used as a fumigant and insecticide Used as a fumigant and insecticide Used as a fumigant and insecticide Refrigerant, aerosol propellan Degreaser, gasoline, manufacturing From industrial chemical factories From industrial chemical factories	5 5 5 5 5 5 5	n/a n/a n/a n/a n/a n/a n/a n/a	ug/L ug/L ug/L ug/L ug/L ug/L ug/L ug/L	No No No No No No No	ND ND ND ND ND ND ND ND	ND ND ND ND ND O.37 ND ND	ND ND ND ND ND ND ND ND	1 1 1
nlorobenzene nlorodifluoromethane s-1,2-Dichloroethene B-Dichlorobenzene t-Dichlorobenzene chlorodifluoromethane t-Dichloroethane t-Dichloroethene c-Dichloropropane	From industrial chemical factories Used as a refrigerant From industrial chemical factories Used as a fumigant and insecticide Used as a fumigant and insecticide Used as a fumigant industrial Refrigerant, aerosol propellan Degreaser, gasoline, manufacturing From industrial chemical factories From industrial chemical factories From industrial chemical factories	5 5 5 5 5 5 5 5	n/a n/a n/a n/a n/a n/a n/a n/a	ug/L ug/L ug/L ug/L ug/L ug/L ug/L ug/L	No No No No No No No No	ND ND ND ND ND ND ND ND ND	ND ND ND ND ND ND 0.37 ND ND ND	ND ND ND ND ND ND ND ND	1 1 1
nlorobenzene nlorodifluoromethane s-1,2-Dichloroethene 3-Dichlorobenzene 4-Dichlorobenzene chlorodifluoromethane 1-Dichloroethane 2-Dichloroethene 2-Dichloroethene hyl Benzene	From industrial chemical factories Used as a refrigerant From industrial chemical factories Used as a fumigant and insecticide Used as a fumigant and insecticide Refrigerant, aerosol propellan Degreaser, gasoline, manufacturing From industrial chemical factories From industrial chemical factories From industrial chemical factories From paint on inside of water storage tank	5 5 5 5 5 5 5	n/a n/a n/a n/a n/a n/a n/a n/a n/a	ug/L ug/L ug/L ug/L ug/L ug/L ug/L ug/L ug/L ug/L	No No No No No No No No No	ND ND ND ND ND ND ND ND ND	ND ND ND ND ND ND ND ND ND ND	ND ND ND ND ND ND ND ND ND	1 1 1
nlorobenzene nlorodifluoromethane s-1,2-Dichloroethene 3-Dichlorobenzene t-Dichlorobenzene chlorodifluoromethane 1-Dichloroethane 2-Dichloroethane 2-Dichloropethane 2-Dichloropethane hyl Benzene Methyl-2-Pentanone	From industrial chemical factories Used as a refrigerant From industrial chemical factories Used as a fumigant and insecticide Used as a fumigant and insecticide Used as a fumigant and insecticide Refrigerant, aerosol propellan Degreaser, gasoline, manufacturing From industrial chemical factories From industrial chemical factories From paint on inside of water storage tank From manufacturing facilities Used in the coatings industry	5 5 5 5 5 5 5 5 5 5 5 5 5 5 5 5 5 5 5	n/a	ug/L ug/L ug/L ug/L ug/L ug/L ug/L ug/L ug/L ug/L ug/L ug/L ug/L	No No No No No No No No No No No	ND ND ND ND ND ND ND ND ND ND	ND ND ND ND ND O.37 ND ND ND ND	ND N	
nlorobenzene nlorodifluoromethane s-1,2-Dichloroethene 3-Dichlorobenzene 4-Dichlorobenzene chlorodifluoromethane 1-Dichloroethane 2-Dichloroethane 1-Dichloropethane 1-Dichloropethane 1-Dichloropethane Methyl-2-Pentanone ethylethylketone (MEK ethyl-Itert-Butyl Ether	From industrial chemical factories Used as a refrigerant From industrial chemical factories Used as a fumigant and insecticide Used as a fumigant and insecticide Refrigerant, aerosol propellan Degreaser, gasoline, manufacturing From industrial chemical factories From industrial chemical factories From paint on inside of water storage tank From manufacturing facilities Used in the coatings industry Gasoline	5 5 5 5 5 5 5 5 5 5 5 5 5 5 5 5 5 5 5	n/a	ug/L ug/L ug/L ug/L ug/L ug/L ug/L ug/L ug/L ug/L ug/L ug/L ug/L	No N	ND ND ND ND ND ND ND ND ND ND ND	ND N	ND N	1 1 1 1 1 1 1
nlorobenzene nlorodifluoromethane s-1,2-Dichloroethene s-Dichlorobenzene t-Dichlorobenzene t-Dichloroethane 1-Dichloroethane 1-Dichloroethane 1-Dichloroethene 2-Dichloropropane hyl Benzene Methyl-2-Pentanone sthylethylketone (MEK sthyl-Tert-Butyl Ether Xylene m-Xylene	From industrial chemical factories Used as a refrigerant From industrial chemical factories Used as a fumigant and insecticide Used as a fumigant and insecticide Used as a fumigant and insecticide Used as a fumigant in insecticide Refrigerant, aerosol propellan Degreaser, gasoline, manufacturing From industrial chemical factories From industrial chemical factories From industrial chemical factories From paint on inside of water storage tank From manufacturing facilities Used in the coatings industry Gasoline From paint on inside of water storage tank From paint on inside of water storage tank	5 5 5 5 5 5 5 5 5 5 5 5 5 5 5 5 5 5 5	n/a	ug/L ug/L ug/L ug/L ug/L ug/L ug/L ug/L ug/L ug/L ug/L ug/L ug/L ug/L	No No No No No No No No No No No	ND ND ND ND ND ND ND ND ND ND	ND ND ND ND ND O.37 ND ND ND ND	ND N	1 1 1 1 1 1 1 1 1 1
nlorobenzene nlorodifluoromethane s-1,2-Dichloroethene s-Dichlorobenzene t-Dichlorobenzene t-Dichloroethane 1-Dichloroethane 1-Dichloroethane 2-Dichloroethene 2-Dichloropropane hyl Benzene Methyl-2-Pentanone ethylethylketone (MEK ethyl-Tert-Butyl Ether Kylene m-Xylene trachloroethene	From industrial chemical factories Used as a refrigerant From industrial chemical factories Used as a fumigant and insecticide Used as a fumigant and insecticide Used as a fumigant and insecticide Refrigerant, aerosol propellan Degreaser, gasoline, manufacturing From industrial chemical factories From industrial chemical factories From industrial chemical factories From paint on inside of water storage tank From manufacturing facilities Used in the coatings industry Gasoline From paint on inside of water storage tank	5 5 5 5 5 5 5 5 5 5 5 5 5 5 5 5 5 5 5	n/a	ug/L ug/L ug/L ug/L ug/L ug/L ug/L ug/L ug/L ug/L ug/L ug/L ug/L ug/L ug/L	No N	ND N	ND N	ND N	
nlorobenzene nlorodifluoromethane s-1,2-Dichloroethene 3-Dichlorobenzene 4-Dichlorobenzene 6-Dichloroethane 1-Dichloroethane 1-Dichloroethane 1-Dichloroethane 1-Dichloroethane 1-Dichloropropane hyl Benzene Methyl-2-Pentanone ethylethylketone (MEK thyl-Tert-Butyl Ether Xylene m-Xylene trachloroethene trachloroethene	From industrial chemical factories Used as a refrigerant From industrial chemical factories Used as a fumigant and insecticide Used as a fumigant and insecticide Refrigerant, aerosol propellan Degreaser, gasoline, manufacturing From industrial chemical factories From industrial chemical factories From paint on inside of water storage tank From manufacturing facilities Used in the coatings industry Gasoline From paint on inside of water storage tank From paint on inside of sylls Solvent for natural and synthetic resins	5 5 5 5 5 5 5 5 5 5 5 5 5 5 5 5 5 5 5	n/a	ug/L ug/L ug/L ug/L ug/L ug/L ug/L ug/L ug/L ug/L ug/L ug/L ug/L ug/L ug/L ug/L	No N	ND ND ND ND ND ND ND ND ND ND ND ND ND N	ND N	ND N	1 1 1 1 1 1 1 1 1
nlorobenzene nlorodifluoromethane s-1,2-Dichloroethene s-Dichlorobenzene t-Dichlorobenzene t-Dichloroethane 1-Dichloroethane 1-Dichloroethane 1-Dichloroethane 2-Dichloroethene 2-Dichloropropane hyl Benzene Methyl-2-Pentanone ethylethylketone (MEK ethyl-Tert-Butyl Ether Xylene m-Xylene trachloroethene trachloroethene trahydrofuran luene 2.4-Trichlorobenzene	From industrial chemical factories Used as a refrigerant From industrial chemical factories Used as a fumigant and insecticide Used as a fumigant and insecticide Used as a fumigant and insecticide Refrigerant, aerosol propellan Degreaser, gasoline, manufacturing From industrial chemical factories From industrial chemical factories From paint on inside of water storage tank From manufacturing facilities Used in the coatings industry Gasoline From paint on inside of water storage tank	5 5 5 5 5 5 5 5 5 5 5 5 5 5 5 5 5 5 5	n/a	ug/L ug/L ug/L ug/L ug/L ug/L ug/L ug/L ug/L ug/L ug/L ug/L ug/L ug/L ug/L ug/L ug/L ug/L ug/L ug/L	No N	ND ND ND ND ND ND ND ND ND ND ND ND ND N	ND N	ND N	
nlorobenzene nlorodifluoromethane s-1,2-Dichloroethene 3-Dichlorobenzene 4-Dichlorobenzene chlorodifluoromethane 1-Dichloroethane 2-Dichloroethane 2-Dichloroethene 2-Dichloropethane 1-Dichloropethane 1-Dichloropethane 1-Dichloropethane 1-Dichloropethane 1-Dichloropethane 1-Dichloropethane 1-Dichloropethane 1-Tichloropethanone 1-1-Trichloropethane 1-1-Trichloropethane 1-1-Trichloropethane	From industrial chemical factories Used as a refrigerant From industrial chemical factories Used as a fumigant and insecticide Used as a fumigant and insecticide Used as a fumigant and insecticide Refrigerant, aerosol propellan Degreaser, gasoline, manufacturing From industrial chemical factories From industrial chemical factories From paint on inside of water storage tank From manufacturing facilities Used in the coatings industry Gasoline From paint on inside of water storage tank Factories, dry cleaners, spills Solvent for natural and synthetic resins From paint on inside of water storage tank Discharge from textile-finishing factories Metal degreasing sites, factories	5 5 5 5 5 5 5 5 5 5 5 5 5 5 5 5 5 5 5	n/a n/a n/a n/a n/a n/a n/a n/a n/a n/a	uğ/L ug/L ug/L ug/L ug/L ug/L ug/L ug/L ug/L ug/L ug/L ug/L ug/L ug/L ug/L ug/L ug/L ug/L ug/L ug/L	No N	ND ND ND ND ND ND ND ND ND ND ND ND ND N	ND N	ND N	1 1 1 1 1 1 1 1 1 1 1 1 1 1 1 1 1 1 1
nlorobenzene nlorodifluoromethane s-1,2-Dichlorobenzene 4-Dichlorobenzene 4-Dichlorobenzene 6-Dichlorobenzene 1-Dichloroethane 1-Dichloroethane 1-Dichloroethane 2-Dichloroethene 2-Dichloroethene 2-Dichloropropane hyl Benzene Methyl-2-Pentanone ethylethylketone (MEK ethyl-Tert-Butyl Ether Xylene m-Xylene trachloroethene trachloroethene trachylorofuran luene 2,4-Trichlorobenzene 1,1-Trichloroethane chloroethene	From industrial chemical factories Used as a refrigerant From industrial chemical factories Used as a fumigant and insecticide Refrigerant, aerosol propellan Degreaser, gasoline, manufacturing From industrial chemical factories From industrial chemical factories From paint on inside of water storage tank From manufacturing facilities Used in the coatings industry Gasoline From paint on inside of water storage tank Factories, dry cleaners, spills Solvent for natural and synthetic resins From paint on inside of water storage tank Discharge from textile-finishing factories Metal degreasing sites, factories	5 5 5 5 5 5 5 5 5 5 5 5 5 5 5 5 5 5 5	n/a n/a n/a n/a n/a n/a n/a n/a n/a n/a	ug/L ug/L	No N	ND ND ND ND ND ND ND ND ND ND ND ND ND N	ND N	ND N	1 1 1 1 1 1 1 1 1 1 1 1 1 1 1 1 1 1 1
nlorobenzene nlorodifluoromethane s-1,2-Dichloroethene s-1,2-Dichlorobenzene d-Dichlorobenzene chlorodifluoromethane 1-Dichloroethane 1-Dichloroethane 1-Dichloroethene 1-Dichloroethene 1-Dichloropropane hyl Benzene Methyl-2-Pentanone ethylethylketone (MEK ethyl-Tert-Butyl Ether Xylene m-Xylene trachloroethene trachloroethene trahydrofuran iluene 2,4-Trichlorobenzene 1,1-Trichloroethane ichloroethene ichlorofluoromethane ichlorofluoromethane	From industrial chemical factories Used as a refrigerant From industrial chemical factories Used as a fumigant and insecticide Used as a fumigant and insecticide Used as a fumigant and insecticide Refrigerant, aerosol propellan Degreaser, gasoline, manufacturing From industrial chemical factories From industrial chemical factories From paint on inside of water storage tank From manufacturing facilities Used in the coatings industry Gasoline From paint on inside of water storage tank Factories, dry cleaners, spills Solvent for natural and synthetic resins From paint on inside of water storage tank Discharge from textile-finishing factories Metal degreasing sites, factories	5 5 5 5 5 5 5 5 5 5 5 5 5 5 5 5 5 5 5	n/a n/a n/a n/a n/a n/a n/a n/a n/a n/a	uğ/L ug/L ug/L ug/L ug/L ug/L ug/L ug/L ug/L ug/L ug/L ug/L ug/L ug/L ug/L ug/L ug/L ug/L ug/L ug/L	No N	ND ND ND ND ND ND ND ND ND ND ND ND ND N	ND N	ND N	

Thank you for taking the time to read this report. If you have any questions about the information contained in this report, your drinking water, or the Authority in general, please call our Customer Service Center at 631-698-9500. We will be more than happy to answer your questions. This Drinking Water Quality Report is available at www.scwa.com/DWQR.

**Need more information about us?** You may also be interested in attending one of the meetings of the Suffolk County Water Authority Board. Please feel free to attend these meetings, which are generally held at 5:30 p.m. on the last Monday of the month at our headquarters in Oakdale. Additionally, the Suffolk County Department of Health Services Office of Water Resources oversees the SCWA. If you prefer, questions regarding the SCWA and/or this report can be directed to them at 631-852-5810.

### **Federal Public Water Supply ID Numbers**

D 1111 D' 1 1 1 5100 600	Fair Harbor Water District
Brentwood Water District5103692	Riverside Water District 5105655
Dering Harbor Water District 5103700	Stony Brook Water District 5103698
East Farmingdale Water District 5103701	•
Č	Suffolk County Water Authority 5110526

### **SCWA Offices And Contact Information**

Normal business hours, Monday - Friday, 8:30 a.m. - 5:00 p.m.

#### **Administrative Offices**

4060 Sunrise Highway Oakdale, NY 11769

#### **Customer Service Center**

2045 Route 112, Suite 5, Coram, NY 11727 (631) 698-9500

For the **Hearing Impaired** the **TDD Customer Service Number** is **589-5210** 



### MISSION STATEMENT

"We pledge to provide safe, pure and constantly tested drinking water at the lowest possible cost with exemplary customer service."