



Mosquito-borne Illness Weekly Report Jul 23 - Jul 29 (MMWR Week 30)



NYSDOH STATEWIDE MOSQUITO-BORNE DISEASE ACTIVITY REPORT August 02, 2023

The New York State Department of Health (NYSDOH) collects, compiles, and analyzes information on mosquito-borne disease activity in New York State (NYS) and produces this weekly report. Data in this report reflects testing performed by both NYSDOH's Wadsworth Center Laboratories (WC) and the New York City Department of Health and Mental Hygiene's (NYCDOHMH) Public Health Laboratory (PHL).

Weekly Summary (July 23 - July 29)

- West Nile Virus (WNV):
 - 7 WNV-positive mosquito pools¹ have been identified in NYS, outside of NYC². (Nassau 2, Rockland 3, Suffolk 2)
 - WNV-positive mosquito pools have been reported from 4 NYC counties. (Bronx, Kings, Queens, Richmond)
 - 0 human cases of WNV infection have been reported, outside of NYC.
 - 1 equine case of WNV infection has been reported. (Lewis 1)
 - 0 presumptive viremic donors³ have been reported, outside of NYC.
- Eastern Equine Encephalitis Virus (EEEV):
 - 0 EEEV-positive mosquito pools have been identified.
 - 0 human cases of EEEV infection have been reported.
 - 0 equine cases of EEEV infection have been reported.
 - 0 caprine cases of EEEV infection have been reported.
 - 0 ratite cases of EEEV infection have been reported.
- Zika Virus (ZIKV):
 - Aedes albopictus has been identified in 4 counties outside of NYC. Aedes aegypti has not been identified anywhere in the state.
 - 0 mosquito pools have been positive for Zika virus.
 - 0 human cases of ZIKV infection have been reported to NYSDOH. No cases of local mosquito-borne transmission⁴ (LMBT) have been identified.
- Chikungunya Virus (CHIKV), Dengue Virus (DENV), and Malaria⁵:
 - 1 human case of CHIKV infection has been reported to NYSDOH. 0 cases of LMBT have been identified.
 - 1 human case of DENV infection has been reported to NYSDOH. 0 cases of LMBT have been identified.
 - 3 human cases of malaria infection have been reported to NYSDOH. 0 cases of LMBT have been identified.

¹ Mosquito specimens collected by county surveillance staff are grouped into one or more "pools" of specimens according to their collection location, collection date, and species. A positive pool refers to a mosquito pool in which at least one specimen was positive for a given pathogen.

² Data pertaining to New York City municipalities in this report are derived from the NYC Department of Mental Health and Hygiene (NYCDOHMH) website (https://www.nyc.gov/site/doh/health/health-topics/west-nile-virus.page) and only reflect WNV+ mosquito pools. NYCDOHMH does not report the total number of pools collected or tested. Consequently, some fields relating to NYC cannot be calculated and have been omitted from this report.

³ Presumptive viremic donors (PVDs) are people who had no symptoms at the time of donating blood (people with symptoms are deferred from donating) through a blood collection agency, but whose blood tested positive in preliminary tests when screened West Nile virus. Some PVDs develop symptoms after donation, at which point they would be included in the count of human cases by their state.

⁴ Local mosquito-borne transmission is defined by the absence of the following epidemiological risk factors: recent travel to a country or region with known active ZIKV transmission OR sexual contact with a recent traveler from these areas; recent blood transfusion; recent laboratory exposure to ZIKV; or mother-to-child transmission during pregnancy. NYCDOHMH directly reports human cases of ZIKv infection to CDC.

⁵ NYCDOHMH directly reports human cases of CHIKV, DENV and malaria infection to CDC.

Year to Date Summary (01/01/2023 - 07/29/2023)

- West Nile Virus (WNV):
 - 20 WNV-positive mosquito pools¹ have been identified in NYS, outside of NYC².
 - 181 WNV-positive mosquito pools have been reported from 4 NYC counties. (Bronx, Kings, Queens, Richmond)
 - 0 human cases of WNV infection have been reported, outside of NYC.
 - 1 equine case of WNV infection has been reported.
 - 0 presumptive viremic donors³ have been reported, outside of NYC.
- Eastern Equine Encephalitis Virus (EEEV):
 - 0 EEEV-positive mosquito pools have been identified.
 - o 0 human cases of EEEV infection have been reported.
 - 0 equine cases of EEEV infection have been reported.
 - 0 caprine cases of EEEV infection have been reported.
 - 0 ratite cases of EEEV infection have been reported.
- Zika Virus (ZIKV):
 - Aedes albopictus has been identified in 5 counties outside of NYC. Aedes aegypti has not been identified anywhere in the state.
 - 0 mosquito pools have been positive for Zika virus.
 - 0 human cases of ZIKV infection have been reported to NYSDOH. No cases of local mosquito-borne transmission⁶ (LMBT) have been identified.
- Chikungunya Virus (CHIKV), Dengue Virus (DENV), and Malaria⁷:
 - 9 human cases of CHIKV infection have been reported to NYSDOH. 0 cases of LMBT have been identified.
 - 4 human cases of DENV infection have been reported to NYSDOH. 0 cases of LMBT have been identified.
 - 51 human cases of malaria infection have been reported to NYSDOH. 0 cases of LMBT have been identified.

¹ Mosquito specimens collected by county surveillance staff are grouped into one or more "pools" of specimens according to their collection location, collection date, and species. A positive pool refers to a mosquito pool in which at least one specimen was positive for a given pathogen.

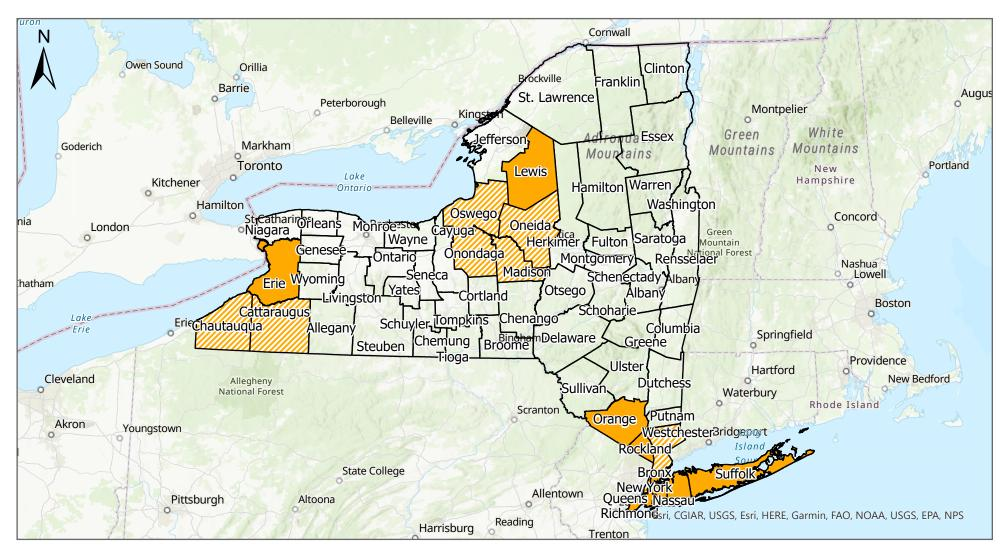
² Data pertaining to New York City municipalities in this report are derived from the NYC Department of Mental Health and Hygiene (NYCDOHMH) website (https://www.nyc.gov/site/doh/health/health-topics/west-nile-virus.page) and only reflect WNV+ mosquito pools. NYCDOHMH does not report the total number of pools collected. Consequently, some fields relating to NYC cannot be calculated and have been omitted from this report.

³ Presumptive viremic donors (PVDs) are people who had no symptoms at the time of donating blood (people with symptoms are deferred from donating) through a blood collection agency, but whose blood tested positive in preliminary tests when screened West Nile virus. Some PVDs develop symptoms after donation, at which point they would be included in the count of human cases by their state.

⁴ Local mosquito-borne transmission is defined by the absence of the following epidemiological risk factors: recent travel to a country or region with known active ZIKV transmission OR sexual contact with a recent traveler from these areas; recent blood transfusion; recent laboratory exposure to ZIKV; or mother-to-child transmission during pregnancy. NYCDOHMH directly reports human cases of ZIKv infection to CDC.

⁵ NYCDOHMH directly reports human cases of CHIKV, DENV and malaria infection to CDC.

2023 West Nile Virus Surveillance Summary



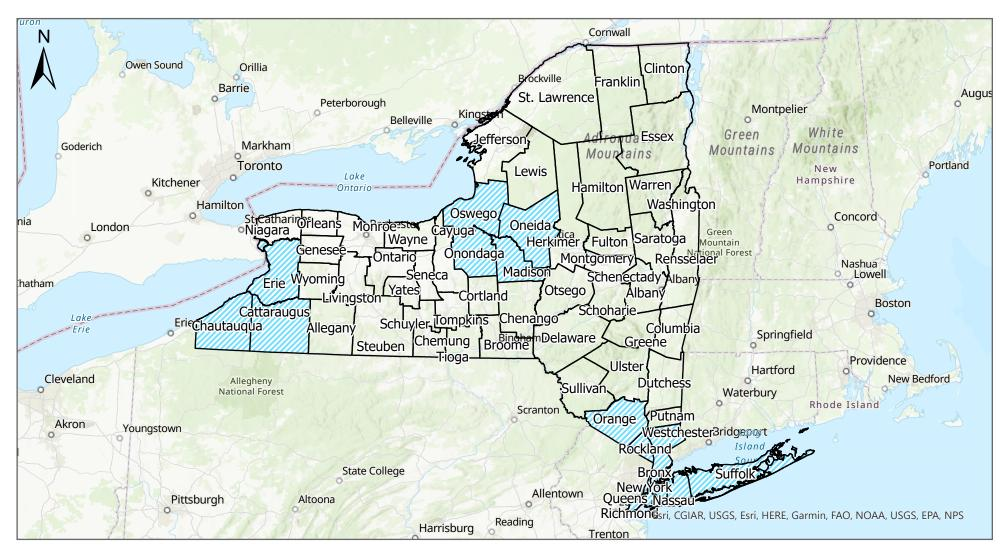
^{*}The number of WNV positive mosquitoes, mammal infections, or human cases depends, in part, on the amount of surveillance and testing performed in each county, and is not necessarily associated with the degree of WNV infection risk.

-- Map shows results reported through date range indicated.

Surveillance Summary (01/01/2023 - 07/29/2023)

Mosquito surveillance being conducted AND no WNV reported No mosquito surveillance being conducted AND no WNV mammals reported which is the conducted and th

2023 Eastern Equine Encephalitis Virus Surveillance Summary



^{*}The number of EEEV positive mosquitoes, mammal infections, or human cases depends, in part, on the amount of surveillance and testing performed in each county, and is not necessarily associated with the degree of EEE infection risk.

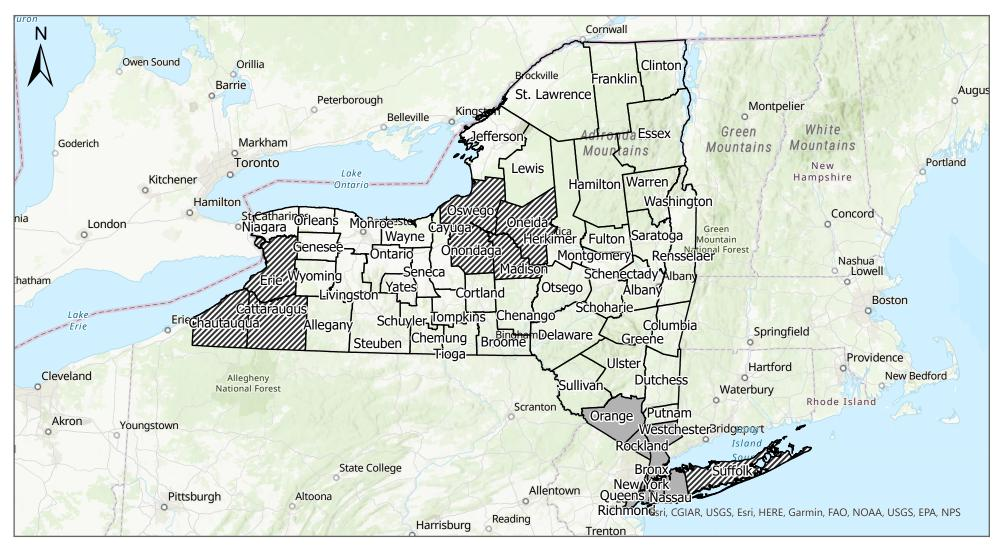
-- Map shows results reported through date range indicated.

Surveillance Summary (01/01/2023 - 07/29/2023)

Mosquito surveillance being conducted AND no EEEV reported Surveillance being conducted AND no EEEV reported

NYSDOH, BCDC - July 29, 2023 Map Scale: 1:4,019,896

2023 Aedes aegypti/albopictus Surveillance Summary



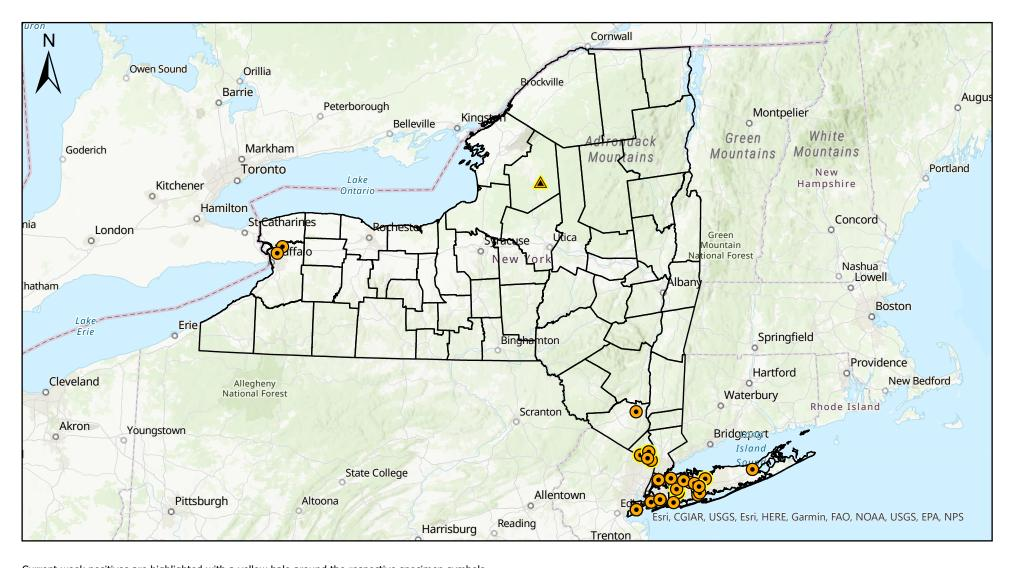
^{*}The total number of Aedes aegypti or albopictus identified within a county depends on the amount of surveillance performed in each county, and is not necessarily associated with degree of Zika risk.

-- Map shows results reported through date range indicated.

Mosquito surveillance being conducted AND Aedes albopictus reported Surveillance Summary (01/01/2023 - 07/29/2023)

Mosquito surveillance being conducted AND no Aedes albopictus or Aedes aegypti reported No mosquito
surveillance being
conducted

2023 Mosquito-borne Illness Surveillance



Current week positives are highlighted with a yellow halo around the respective specimen symbols.

- -- Human cases represent local mosquito-borne transmission (LMBT). Travel associated cases are not included.
- -- NYC positive human cases are placed at the centroid of the patient's county of residence.
- -- Map shows results reported through date range indicated.

Surveillance Summary (01/01/2023 - 07/29/2023)



• WNV Positive Mosquitoes EEE Positive Mosquitoes

WNV Positive Equine

EEE Positive Equine

New York State Arboviral Surveillance Summary (01/01/2023 - 07/29/2023)

	West Nile Virus							
Jurisdiction	Ca	ses	Mosquito Pools					
	Human	Equine	WNV+ Pools	Total Pools	% Positivity			
Albany	0	0						
Allegany	0	0	-					
Bronx *	0	0	10					
Broome	0	0						
Cattaraugus *	0	0	0	54	0.0			
Cayuga	0	0						
Chautauqua *	0	0	0	0	0.0			
Chemung	0	0						
Chenango	0 0	0						
Clinton Columbia	0	0						
Cortland	0	0						
Delaware	0	0						
Dutchess	0	0						
Erie *	0	0	2	65	3.1			
Essex	0	0						
Franklin	0	0						
Fulton	0	0						
Genesee	0	0						
Greene	0	0						
Hamilton	0	0						
Herkimer	0	0						
Jefferson	0	0						
Kings *	0	0	6					
Lewis	0	1						
Livingston	0	0						
Madison *	0	0	0	80	0.0			
Monroe	0	0						
Montgomery	0	0						
Nassau *	0	0	6	175	3.4			
New York *	0	0	0					
Niagara	0	0						
Oneida *	0	0	0	28	0.0			
Onondaga *	0	0	0	226	0.0			
Ontario	0	0						
Orange *	0	0	1	112	0.9			
Orleans	0	0						
Oswego *	0	0	0	200	0.0			
Otsego	0	0						
Putnam	0	0						
Queens *	0	0	59					
Rensselaer Richmond *	0	0			-			
Rockland *	0 0	0	106		 1.6			
Saratoga	0	0	4	244	1.6			
Schenectady	0	0						
Schoharie	0	0						
Schuyler	0	0						
Seneca	0	0	<u> </u>					
St. Lawrence	0	0						
Steuben	0	0						
Suffolk *	0	0	7	592	1.2			
Sullivan	0	0						
Tioga	0	0						
Tompkins	0	0						
Ulster	0	0						
Warren	0	0						
Washington	0	0						
Wayne	0	0						
Westchester *	0	0	0	50	0.0			
Wyoming	0	0						
Yates	0	0						
NYS (excluding NYC) TOTAL	0	1	20	1826	1.1			
NYC*† TOTAL	0	-	181					

^{*} Jurisdiction conducting mosquito surveillance
† NYCDOHMH mosquito pools represent positive totals only; number of total pools collected and tested not available

New York State Arboviral Surveillance Summary (01/01/2023 - 07/29/2023)

	Eastern Equine Encephalitis									
Jurisdiction			ses			Mosquito Pools				
	Human	Equine	Caprine**	Ratite***	EEEV+ Pools	Total Pools	% Positivity			
Albany	0	0	0	0						
Allegany	0	0	0	0						
Bronx *	0	0	0	0	0					
Broome	0	0	0	0						
Cattaraugus *	0	0	0	0	0	54	0.0			
Cayuga	0	0	0	0						
Chautauqua *	0	0	0	0	0	0	0.0			
Chemung										
Chenango Clinton	0	0	0	0						
Columbia	0	0	0	0						
Cortland	0	0	0	0						
Delaware	0	0	0	0						
Dutchess	0	0	0	0	 1					
Erie *	0	0	0	0	0	65	0.0			
Essex	0	0	0	0	<u> </u>					
Franklin	0	0	0	0						
Fulton	0	0	0	0	 1	 				
Genesee	0	0	0	0	 1					
Greene	0	0	0	0	 1					
Hamilton	0	0	0	0	 1	 				
Herkimer	0	0	0	0						
Jefferson	0	0	0	0						
Kings *	0	0	0	0	0					
Lewis	0	0	0	0						
Livingston	0	0	0	0						
Madison *	0	0	0	0	0	80	0.0			
Monroe	0	0	0	0						
Montgomery	0	0	0	0						
Nassau *	0	0	0	0	0	175	0.0			
New York *	0	0	0	0	0					
Niagara	0	0	0	0						
Oneida *	0	0	0	0	0	28	0.0			
Onondaga *	0	0	0	0	0	226	0.0			
Ontario	0	0	0	0			_			
Orange *	0	0	0	0	0	112	0.0			
Orleans	0	0	0	0						
Oswego *	0	0	0	0	0	200	0.0			
Otsego	0	0	0	0						
Putnam	0	0	0	0						
Queens *	0	0	0	0	0					
Rensselaer	0	0	0	0						
Richmond *	0	0	0	0	0					
Rockland *	0	0	0	0	0	244	0.0			
Saratoga	0	0	0	0						
Schenectady	0	0	0	0						
Schoharie	0	0	0	0						
Schuyler	0	0	0	0						
Seneca	0	0	0	0						
St. Lawrence	0	0	0	0						
Steuben	0	0	0	0						
Suffolk *	0	0	0	0	0	592	0.0			
Sullivan	0	0	0	0						
Tioga	0	0	0	0						
Tompkins	0	0	0	0						
Ulster	0	0	0	0						
Warren	0	0	0	0						
Washington	0	0	0	0						
Wayne	0	0	0	0						
Westchester *	0	0	0	0	0	50	0.0			
Wyoming	0	0	0	0						
Yates	0	0	0	0						
NYS (excluding NYC) TOTAL	0	0	0	0	0	1826	0.0			
NYC*† TOTAL					0					
NYS TOTAL	0	0	0	0	0	1826	_			

^{*} Jurisdiction conducting mosquito surveillance

^{**} Caprine - of, relating to, or being a goat

*** Ratite - (of a bird) having a flat breastbone without a keel, and so unable to fly

[†] NYCDOHMH mosquito pools represent positive totals only; number of total pools collected and tested not available

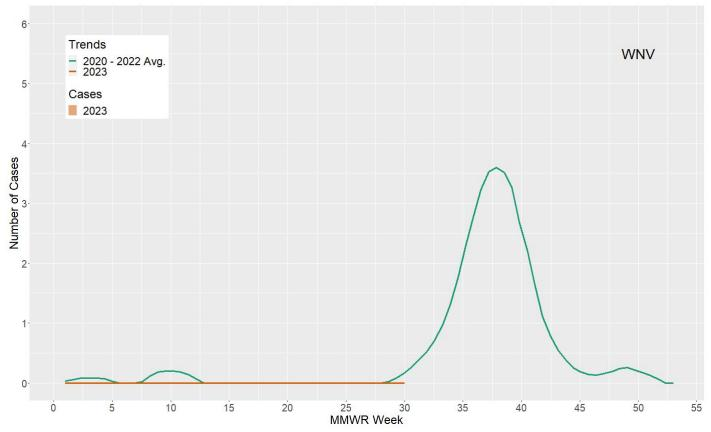


Fig 1. Current year and trend data for human WNV cases (excluding NYC)

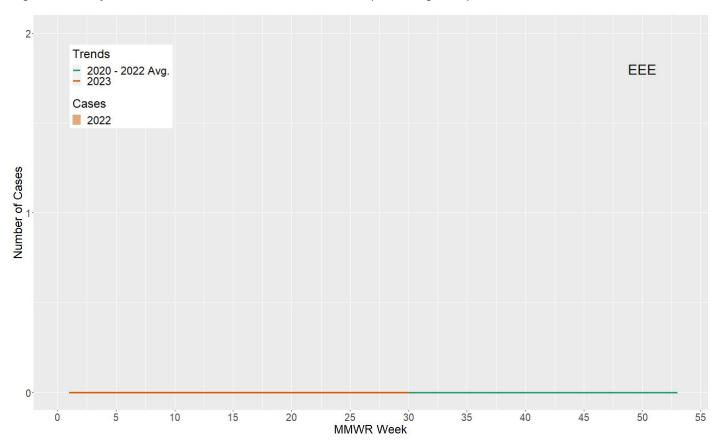


Fig 2. Current year and trend data for human EEE cases (excluding NYC)

New York State Arboviral Surveillance Summary (01/01/2023 - 07/29/2023)

	Chikungunya		Dengue		Malaria			Zika				
Jurisdiction	Human Cases		Positive Mosquito	Human Case		Positive Mosquito	Human Case	s	Positive Mosquito	Human Case	es	Positive Mosquito
	Travel Associated	LMBT	Pools	Travel Associated	LMBT	Pools	Travel Associated	LMBT	Pools	Travel Associated	LMBT	Pools
Albany	0	0		0	0		3	0		0	0	
Allegany	0	0		0	0		0	0		0	0	
Bronx *	0	0	0	0	0	0	0	0	0	0	0	0
Broome	1	0		0	0		1	0		0	0	
Cattaraugus *	0	0	0	0	0	0	0	0	0	0	0	0
Cayuga	0	0		0	0		0	0		0	0	
Chautauqua *	0	0	0	0	0	0	0	0	0	0	0	0
Chemung	0	0		0	0		0	0		0	0	
Chenango	0	0		0	0		0	0		0	0	
Clinton	0	0		0	0		0	0		0	0	
Columbia	0	0		0	0		0	0		0	0	
Cortland	0	0		0	0		0	0		0	0	
Delaware	0	0		0	0		0	0		0	0	
Dutchess	0	0		0	0		4	0		0	0	
Erie *	0	0	0	1	0	0	6	0	0	0	0	0
Essex	0	0		0	0		0	0		0	0	
Franklin	0	0		0	0		0	0		0	0	
Fulton	0	0		0	0		0	0		0	0	
Genesee	0	0		0	0		0	0		0	0	
Greene Hamilton	0	0		0	0		0	0		0	0	
Herkimer	0	0		0	0		0	0		0	0	
Jefferson	0	0		0	0		2	0		0		
	0	0	0	0	0	0	0	0	0	0	0	0
Kings * Lewis	0	0		0	0		0	0		0	0	
	0	0		0	0		0	0		0		
Livingston Madison *	0	0	0	0	0	0	0	0	0	0	0	0
Monroe	0	0		0	0		4	0		0	0	-
Montgomery	0	0	 	0	0		0	0		0	0	
Nassau *	2	0	0	0	0	0	7	0	0	0	0	0
New York *	0	0	0	0	0	0	0	0	0	0	0	0
Niagara	0	0		0	0		1	0		0	0	- 1
Oneida *	0	0	0	0	0	0	2	0	0	0	0	0
Oneida Onondaga *	0	0	0	0	0	0	8	0	0	0	0	0
Ontario	0	0		0	0		0	0		0	0	
Orange *	0	0	0	0	0	0	3	0	0	0	0	0
Orleans	0	0		0	0		0	0	<u> </u>	0	0	
Oswego *	0	0	0	0	0	0	0	0	0	0	0	0
Otsego	0	0		0	0		0	0		0	0	
Putnam	0	0		0	0		0	0		0	0	
Queens *	0	0	0	0	0	0	0	0	0	0	0	0
Rensselaer	0	0		0	0		1	0		0	0	
Richmond *	0	0	0	0	0	0	0	0	0	0	0	0
Rockland *	0	0	0	0	0	0	0	0	0	0	0	0
Saratoga	1	0		0	0		0	0		0	0	
Schenectady	0	0		0	0		0	0		0	0	
Schoharie	0	0		0	0		0	0	-	0	0	-
Schuyler	0	0		0	0		0	0		0	0	i
Seneca	0	0		0	0		0	0		0	0	i
St. Lawrence	0	0		0	0		0	0		0	0	i
Steuben	0	0		0	0		0	0		0	0	i
Suffolk *	0	0	0	1	0	0	2	0	0	0	0	0
Sullivan	0	0		0	0		0	0		0	0	
Tioga	0	0		0	0		0	0		0	0	
Tompkins	1	0		0	0		3	0		0	0	
Ulster	0	0		0	0		0	0		0	0	
Warren	0	0		0	0		0	0		0	0	i
Washington	0	0		0	0		0	0		0	0	i
Wayne	0	0		0	0		0	0		0	0	j
Westchester *	4	0	0	2	0	0	4	0	0	0	0	0
Wyoming	0	0		0	0		0	0		0	0	
Yates	0	0		0	0		0	0		0	0	i
NYS (excluding NYC) TOTAL	9	0	0	4	0	0	51	0	0	0	0	0
NYC*† TOTAL		_	0			0		_	0		_	0
NYS TOTAL	9	0	0	4	0	0	51	0	0	0	0	0

LMBT - Local Mosquito-borne Transmission

^{*} Jurisdiction conducting mosquito surveillance

[†] NYCDOHMH directly reports human cases of ZIKv infection to CDC

West Nile Virus Mosquito Pool Positivity by Species

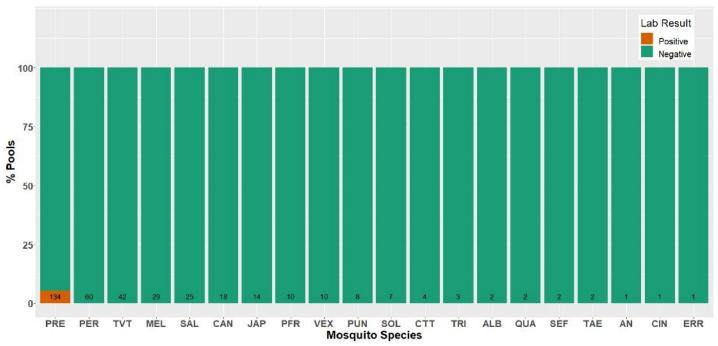


Fig 3. Weekly summary of West Nile virus positivity by mosquito species. Numbers within each bar represent the number of total pools tested.

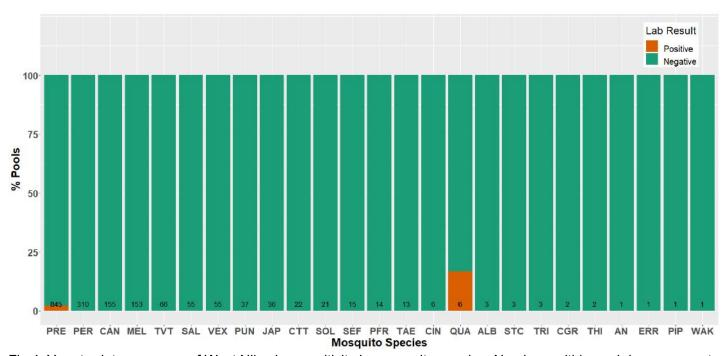


Fig 4. Year-to-date summary of West Nile virus positivity by mosquito species. Numbers within each bar represent the number of total pools tested.

Abbreviation	Species	Abbreviation	Species	Abbreviation	Species
ALB	Ae. albopictus	PIP	Cx. pipiens	TAE	Ae. taeniorhynchus
CIN	Ae. cinereus	PRE	Cx. pipiens-restuans	TRI	Ae. triseriatus
VEX	Ae. vexans	SAL	Cx. salinarius	TVT	Ae. trivittatus
PUN	An. punctipennis	CAN	Ae. canadensis	PFR	Ps. ferox
QUA	An. quadrimaculatus	CTT	Ae. cantator	THI	Ae. thibaulti
AN	An. species	CGR	Ae. communis gr.		
WAK	An. walkeri	JAP	Ae. japonicus		
PER	Cq. perturbans	SOL	Ae. sollicitans		
MEL	Cs. melanura	STC	Ae. sticticus		
ERR	Cx. erraticus	SEF	Ae. stimulans gr.		

Eastern Equine Encephalitis Mosquito Pool Positivity by Species

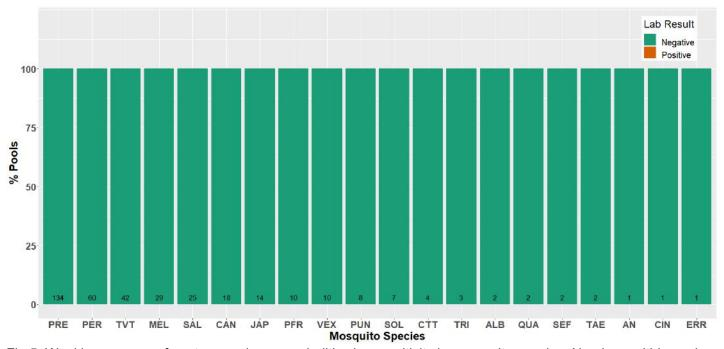


Fig 5. Weekly summary of eastern equine encephalitis virus positivity by mosquito species. Numbers within each bar represent the number of total pools tested.

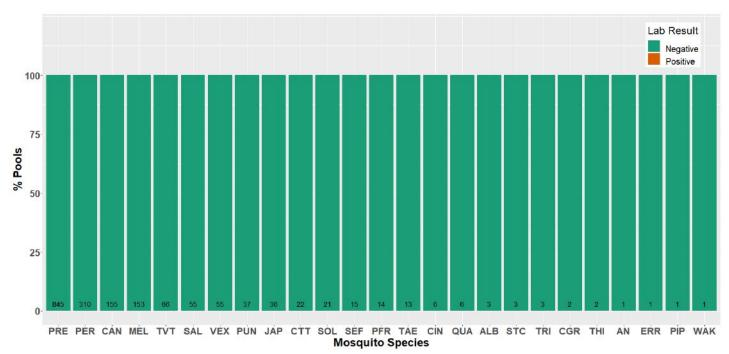


Fig 6. Year-to-date summary of eastern equine encephalitis virus positivity by mosquito species. Numbers within each bar represent the number of total pools tested.

Abbreviation	Species	Abbreviation	Species	Abbreviation	Species
ALB	Ae. albopictus	PIP	Cx. pipiens	TAE	Ae. taeniorhynchus
CIN	Ae. cinereus	PRE	Cx. pipiens-restuans	TRI	Ae. triseriatus
VEX	Ae. vexans	SAL	Cx. salinarius	TVT	Ae. trivittatus
PUN	An. punctipennis	CAN	Ae. canadensis	PFR	Ps. ferox
QUA	An. quadrimaculatus	CTT	Ae. cantator	THI	Ae. thibaulti
AN	An. species	CGR	Ae. communis gr.		
WAK	An. walkeri	JAP	Ae. japonicus		
PER	Cq. perturbans	SOL	Ae. sollicitans		
MEL	Cs. melanura	STC	Ae. sticticus		
ERR	Cx. erraticus	SEF	Ae. stimulans gr.		

Seasonality of Human Cases

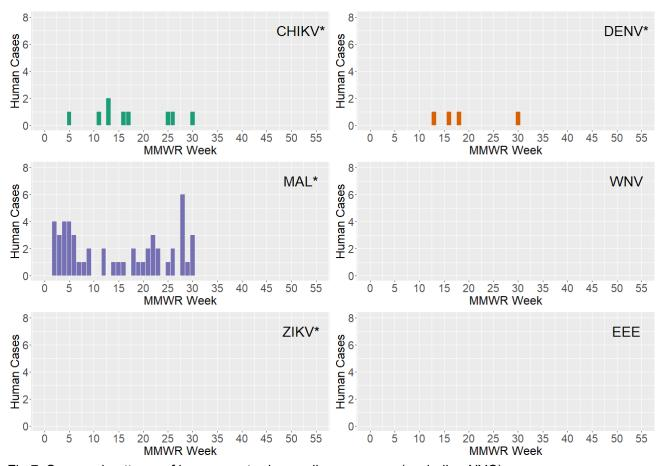


Fig 7. Seasonal patterns of human vector-borne disease cases (excluding NYC)

 $^{^{\}star}$ No cases of local mosquito-borne transmission; all cases to date are travel-related.

United States Mosquito-borne Disease Surveillance and Other Information

Current and historic nationwide surveillance information on mosquito-borne illnesses in the United States can be found at: (https://www.cdc.gov/fight-the-bite/at-risk/index.html)

- Specific information about WNV, including statistics and maps, can be found at: (http://www.cdc.gov/westnile/)
- Specific information about EEEv, including statistics and maps, can be found at: (http://www.cdc.gov/EasternEquineEncephalitis)
- Specific information about Zika virus, including statistics and maps of areas with active mosquito-borne transmission of Zika virus can be found at: (http://www.cdc.gov/zika/)
- Specific information about chikungunya virus, including statistics and maps, can be found at: (http://www.cdc.gov/chikungunya/)
- Specific information about dengue fever, including statistics and maps, can be found at can be at: (http://www.cdc.gov/dengue/)
- Specific information about malaria, including statistics and maps, can be found here at: (http://www.cdc.gov/malaria/)