

New York State Influenza Surveillance Report

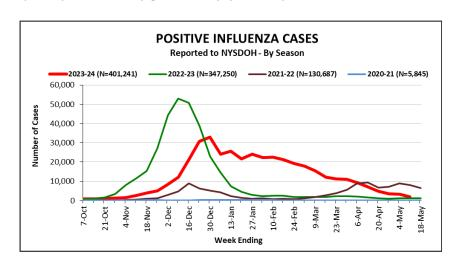
The New York State Department of Health (NYSDOH) collects, compiles, and analyzes information on influenza activity year-round in New York State (NYS) and produces this weekly report during the influenza season (October through the following May).¹

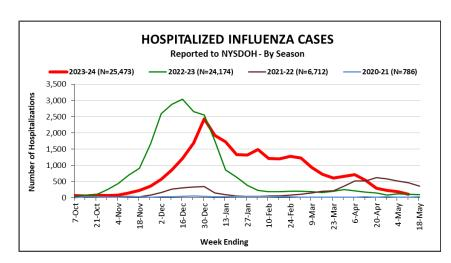
During the week ending May 11, 2024

- Influenza activity was categorized as geographically regional². This is the 3rd nonconsecutive week of regional activity after 24 consecutive weeks of widespread activity reported this season.
- Laboratories tested 17,940 specimens for influenza, of which 1,957 (11%)³ were positive, a 38% decrease in positive cases compared with the previous week.
- The number of patients hospitalized with laboratory-confirmed influenza was 102, a 44% decrease in hospitalized cases compared with the previous week.
- Of the 3,909 specimens submitted to WHO/NREVSS laboratories, 140 (4%) were positive. 89 were positive for influenza A and 51 for influenza B.
- The percent of patient visits for influenza-like illness (ILI4) from ILINet providers was 1.03%, below the regional baseline of 4.20%.
- There were three outbreaks reported in hospitals and two outbreaks reported in nursing homes. Season to date, a total of 867 outbreaks have been reported from hospitals and nursing homes in NYS.
- There were no influenza-associated pediatric deaths reported this week. There have been 19 influenza-associated pediatric deaths reported this season.

Laboratory-confirmed Influenza Reports and Influenza Hospitalizations (including NYC)

Clinical laboratories report weekly the number of lab-confirmed test results. Hospitals report weekly the number of hospitalized patients with laboratory-confirmed influenza. County, regional, age group, and multi-season comparison graphs are available on the NYS Flu Tracker dashboard at https://nyshc.health.ny.gov/web/nyapd/new-york-state-flu-tracker.





¹ Information about influenza monitoring in New York City (NYC) is available from the NYC Department of Health and Mental Hygiene website at: http://www.nyc.gov/html/doh/. National influenza surveillance data is available on CDC's FluView website at http://www.cdc.gov/flu/weekly/.

² No Activity: No laboratory-confirmed cases of influenza reported to the NYSDOH. Sporadic: Small numbers of lab-confirmed cases of influenza reported.

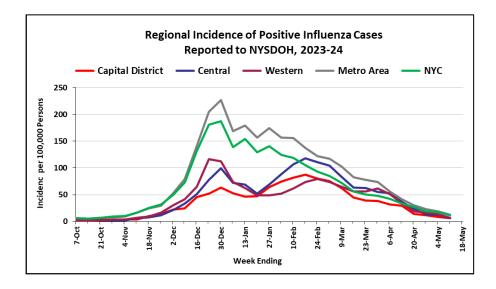
Local: Increased or sustained numbers of lab-confirmed cases of influenza reported in a single region of New York State; sporadic in rest of state. **Regional**: Increased or sustained numbers of lab-confirmed cases of influenza reported in at least two regions but in fewer than 31 of the 62 counties. **Widespread**: Increased or sustained numbers of lab-confirmed cases of influenza reported is greater than 31 of the 62 counties. Increased or sustained is defined as 8 or more cases of laboratory-confirmed influenza per 100,000 population.

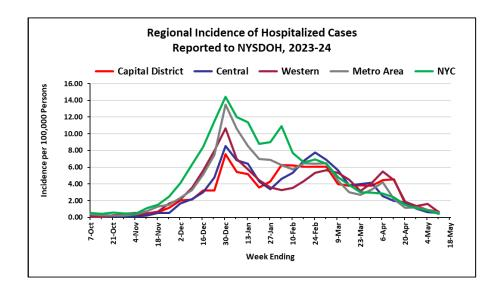
³ There is no systemic reporting of negative influenza lab results to the NYSDOH, which may result in an elevated percent positivity.

⁴ ILI = influenza-like illness, defined as temperature 100° F with cough and/or sore throat in the absence of a known cause other than influenza.

Regional Incidence for Lab-confirmed Cases and Hospitalizations

Regional incidence rates are calculated for both lab-confirmed cases and hospitalizations.





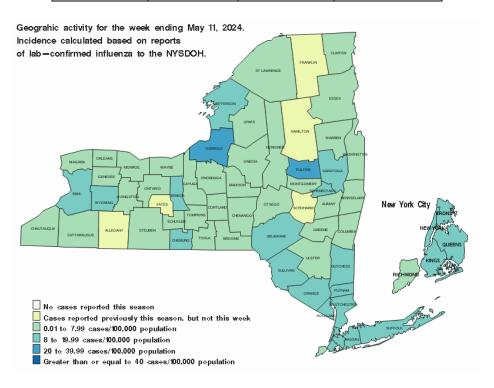
Geographic Activity and Incidence Rate

Laboratories that perform testing on NYS residents report all positive influenza test results to NYSDOH. County and regional incidence rates are calculated statewide to determine geographic activity.

- 57 counties reported influenza cases this week.
- Incidence ranged from 0-27.50 cases/100,000 population.

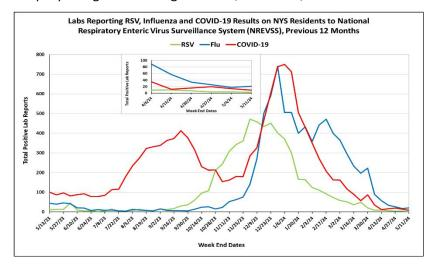
Note: Counties with smaller populations are likely to have an incidence rate greater than 10 cases/100,000 population when fewer (less than 10) lab-confirmed cases have been reported.

NYS Geographic Activity Level This Season										
Total Weeks	Total Weeks	Total Weeks	Total Weeks							
at Sporadic	at Local	at Regional	at Widespread							
5	0	3	24							



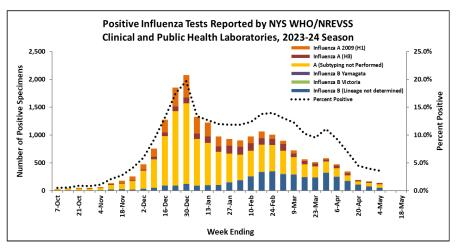
National Respiratory & Enteric Virus Surveillance System (NREVSS)

NREVSS surveillance consists of a subset of clinical and public health laboratories in NYS that voluntarily report weekly aggregate data to the CDC for multiple pathogens including influenza, COVID-19, and RSV.



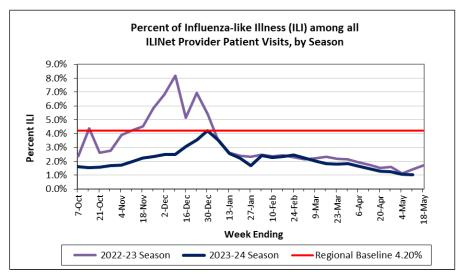
World Health Organization (WHO) and National Respiratory & Enteric Virus Surveillance System (NREVSS)

The WHO and NREVSS surveillance system consists of a subset of clinical and public health collaborating laboratories that report aggregate data for influenza-positive specimens by type/subtype to CDC.



Outpatient Influenza-like Illness Surveillance Network (ILINet)

The ILINet Program consists of healthcare providers in NYS (excluding NYC) that voluntarily report aggregate data for the total number of visits and the total number of visits of ILI in an outpatient setting.



Healthcare-associated Influenza Activity (including NYC)

NYS Hospitals and nursing homes statewide report outbreaks of influenza to NYSDOH. For additional information about the influenza mask regulation and the status of the Commissioner's declaration, please visit www.health.ny.gov/FluMaskReg.

Number of Outbreaks*	Capital Region		Central Region		Metro Region		Western Region			Statewide (Total)					
Lab-confirmed Influenza (any type)	HOSP	NH	Total	HOSP	NH	Total	HOSP	ИН	Total	HOSP	ИН	Total	HOSP	ИН	Total
Week-to-Date 05/05/2024 - 05/11/2024	0	0	0	0	0	0	3	1	4	0	1	1	3	2	5
Season-to-Date 10/01/2023 - 05/11/2024	27	33	60	27	58	85	321	265	586	29	107	136	404	463	867

Hosp - Article 28 Hospitals

NH - Article 28 Nursing Homes

*Outbreaks are reported based on the onset date of symptoms in the first case