#### <u>STATE OF NEW YORK</u> <u>PUBLIC HEALTH AND HEALTH PLANNING COUNCIL</u>

#### **COMMITTEE DAY**

#### AGENDA

November 19, 2015 10:00 a.m.

#### Empire State Plaza, Concourse Level Meeting Room 6, Albany

#### I. <u>COMMITTEE ON CODES, REGULATIONS AND LEGISLATION</u>

Angel Gutiérrez, M.D., Chair

Exhibit #1

#### **For Emergency Adoption**

15-14 Addition of Part 4 to Title 10 NYCRR (Protection Against Legionella)

#### **For Information**

15-13 Addition of Part 300 to Title 10 NYCRR (Statewide Health Information Network for New York (SHIN-NY)

#### **For Adoption**

15-12 Amendment of Section 9.1 of Title 10 NYCRR (Prohibit Additional Synthetic Cannabinoids)

#### **For Discussion**

13-08 Amendment of Subpart 7-2 of Title 10 NYCRR – (Children's Camps)

#### **Department Update to Codes Committee**

Department Timeline and Process for Consideration Regarding Laboratory Test Result Access

#### II. COMMITTEE ON ESTABLISHMENT AND PROJECT REVIEW

Peter Robinson, Chair

#### A. <u>Applications for Construction of Health Care Facilities/Agencies</u>

#### **Acute Care Services – Construction**

#### Exhibit # 2

	<u>Number</u>	Applicant/Facility	
1.	151302 C	Crouse Hospital (Onondaga County)	
2.	152035 C	NYU Hospitals Center (Kings County)	
3.	152083 C	University Hospital (Suffolk County)	
4.	152093 C	Adirondack Medical Center – Saranac Lake Site (Franklin County)	
Res	idential Health Care	Facilities Ventilator Beds – Construction	Exhibit # 3
	<u>Number</u>	Applicant/Facility	
1.	132127 C	Four Seasons Nursing and Rehabilitation Center (Kings County)	
B.	Applications for	Establishment and Construction of Health Care Facil	ities/Agencies
Acu	te Care Services- Est	ablish/Construct	Exhibit # 4
	<u>Number</u>	Applicant/Facility	
1.	152099 E	Westfield Memorial Hospital (Chautauqua County)	
2.	152116 E	Winifred Masterson Burke Rehabilitation Hospital (Westchester County)	
Am	bulatory Surgery Cer	nters - Establish/Construct	Exhibit # 5
	Number	Applicant/Facility	
1.	151227 E	SurgiCare of Manhattan (New York County)	

2.	151309 E	The Rye ASC (Westchester County)	
Diag	gnostic and Treatmen	t Centers - Establish/Construct	Exhibit # 6
	<u>Number</u>	Applicant/Facility	
1.	152029 E	FedCare (New York County)	
2.	152075 E	First Medcare Primary Care Center (Kings County)	
Dial	ysis Services - Establi	sh/Construct	Exhibit # 7
	<u>Number</u>	Applicant/Facility	
1.	151070 E	USRC Pelham, LLC d/b/a U.S. Renal Care Pelham Parkway Dialysis (Bronx County)	
2.	151072 E	USRC South Flushing, LLC d/b/a U.S. Renal Care South Flushing Dialysis (Queens County)	
3.	152058 B	Associates of Fulton County, LLC d/b/a Gloversville Dialysis Center (Fulton County)	
4.	152118 E	DSI Dutchess Dialysis, Inc. (Dutchess County)	
5.	152172 E	Harriman Partners, LLC d/b/a Premier Dialysis Center (Orange County)	
Resi	dential Health Care I	Facilities - Establish/Construct	Exhibit # 8
	<u>Number</u>	Applicant/Facility	
1.	151046 E	Diamond Hill Operator, LLC d/b/a Diamond Hill Nursing and Rehabilitation Center (Rensselaer County)	
2.	151284 E	Regeis Care Center (Bronx County)	
3.	152011 E	Maximus 909 Operations, LLC d/b/a Briody Health Car (Niagara County)	e Facility

#### C. <u>Home Health Agency Licensures</u>

#### Home Health Agency Licensures

#### New LHCSA

<u>Number</u>	Applicant/Facility
2093 L	Communicare Group, Inc. (Kings, Queens, Bronx, New York and Westchester Counties)
2291 L	Trusted Care at Home, LLC (Monroe, Ontario, Wayne and Orleans County)
2337 L	CarePro of NY, Inc. (Kings, Queens, Bronx, New York, Richmond and Westchester Counties)
2403 L	Rockland Independent Seniors, Inc. d/b/a Home Instead Senior Care (Rockland County)
2404 L	Buffalo Home Health Care Services, Inc. (Erie, Nassau, Chautauqua, Cattaraugus, Allegany, Wyoming, Genesee, Orleans and Livingston Counties)
2413 L	Change A Life Time Companies, Inc. (Bronx, Kings, Queens and New York Counties)
2419 L	Home Sweet Home Care Services, Inc. (Kings, Queens, Bronx, New York and Richmond Counties)
2427 L	Advance Elite Solution LLC (Queens, Kings, New York, Bronx, Richmond and Westchester Counties)
2429 L	Bena Home Care Agency Inc. (Queens, Bronx, Kings, New York, Richmond and Nassau Counties)
2460 L	Best Companion Homecare Services, Inc. (Suffolk, Nassau and Queens Counties)

Exhibit # 9

2466 L	NYJ Gentle Touch, LLC (Richmond, New York, Kings, Queens, Bronx and Nassau Counties)
2479 L	Crocus Home Care LLC (Richmond, Bronx, New York, Kings, Queens and Nassau Counties)
2497 L	Matthews Homecare, Inc. d/b/a Right at Home Northern Westchester (Westchester, Dutchess and Putnam Counties)
2510 L	LJNY Home Health Agency, Inc. (Kings, Queens, Bronx, New York, Richmond and Nassau Counties)
2514 L	Lower Manhattan In-Home Care, Inc. d/b/a Right at Home Lower Manhattan (New York County)
2527 L	Devoted Home Care LLC (Kings, Queens, Richmond, New York, Bronx and Nassau Counties)
2531 L	Empire Care Agency, LLC (New York, Bronx, Kings, Queens, Richmond and Westchester Counties)
2545 L	LifeWorx, Inc. (New York, Kings, Queens, Richmond, Bronx and Westchester Counties)
2572 L	ADC Holdings, Inc. (Kings, Bronx, Queens, New York, Richmond and Nassau Counties)
2582 L	Allborogh Personal Care Inc. (Kings, Queens, New York, Bronx and Richmond Counties)
2583 L	Reliable Care Home Infusion Services, Inc. (Rockland, Orange, Putnam and Westchester Counties)

2586 L	Eagle Eye FV, Inc. (Bronx, Kings, Nassau, New York, Queens and Richmond Counties)
2587 L	Stacey Ball d/b/a Changing Seasons Home Care (Onondaga, Cayuga, Madison, Oswego, Oneida, Cortland, Tomkins and Seneca Counties)

#### New LHCSA's Associated with Assisted Living Programs (ALPs)

<u>Number</u>	Applicant/Facility
2638 L	Brooklyn Boulevard ALP LHCSA, LLC (Kings, Bronx, New York, Queens, Richmond and Nassau Counties)
152001 E	Brooklyn Terrace LLC d/b/a Surf Manor Home Care (Kings, Bronx, New York, Queens, Richmond and Nassau Counties)

#### **Changes of Ownership**

<u>Number</u>	Applicant/Facility
2235 L	Human Care, LLC (Bronx, Kings, New York, Queens, Richmond and Nassau Counties)
2468 L	Your Choice Homecare Agency of NY, Inc. (Kings, Queens, Bronx, New York, Richmond and Nassau Counties)
2558 L	Infinicare, Inc. (New York, Bronx, Kings, Queens, Richmond and Nassau Counties)
2621 L	Steps In Home Care, Inc. (Westchester and Nassau Counties)
2644 L	EOM Management, LLC (Bronx, Kings, Queens, New York, Richmond and Nassau Counties)
151282 E	South Shore Home Health Services, Inc. (Nassau, Queens, Suffolk, and Westchester Counties)

#### D. <u>Certificates</u>

#### **Certificate of Incorporation**

#### **Applicant**

- 1. Jones Memorial Hospital Foundation
- 2. The Foundation of New York-Presbyterian/Lawrence Hospital

#### **Restated Certificate of Incorporation**

Applicant [Variable]

1. Metropolitan Jewish Health System Foundation

#### **Certificate of Amendment of the Certificate of Incorporation**

Applicant **Applicant** 

- 1. ECMC Lifeline Foundation, Inc.
- 2. North Shore-LIJ Stern Family Center for Rehabilitation
- 3. North Shore-Long Island Jewish Health System Foundation
- 4. North Shore-Long Island Jewish Health System, Inc.
- 5. North Shore-Long Island Jewish Health Care, Inc.
- 6. The Foundation of Hudson Valley Hospital Center, Inc.

#### **Certificate of Dissolution**

#### Applicant

1. Baptist Health Family Medical Care, Inc.

.

#### CROUSE HEALTH SYSTEM, INC. AND AFFILIATES CONSOLIDATED BALANCE SHEETS December 31, 2014 and 2013

ASSETS	2014	2013
Current assets:		
Cash and cash equivalents	\$ 27,719,241	\$ 19,768,383
Patient accounts receivable, net of estimated uncollectibles of		
approximately \$21,092,000 and \$19,758,000, respectively	47,157,679	41,921,054
Inventories	8,146,934	6,877,723
Prepaid expenses and other current assets	7,703,824	8,458,685
Investments	865,549	5,665,572
Current portion of assets limited as to use	3,999,380	3,906,070
Total current assets	95,592,607	86,597,487
Noncurrent assets:		
Assets limited as to use	37,263,709	31,688,976
Funds held in trust by others	1,532,940	1,555,875
Property, plant and equipment, net	128,340,729	119,360,876
Interest in net assets of Crouse Health Foundation, Inc.	25,081,798	25,198,036
Other long-term assets	9,022,604	9,069,804
Total assets	\$296,834,387	\$ 273,471,054
LIABILITIES AND NET ASSETS		
Current liabilities:		
	6 7 179 922	C E E 2 2 4 2 4
Current portion of long-term obligations	\$ 7,178,833	\$ 5,533,131
Accrued interest payable	325,243	347,373
Accounts payable and accrued expenses	13,829,849	11,291,656
Accrued vacation payable	4,625,475	4,341,866
Accrued salaries and wages payable	10,637,651	9,688,218
Current portion of liabilities to third-party payors	5,916,759	6,323,759
Current portion of estimated self insurance costs	4,968,027	4,496,537
Current portion of accrued postretirement liability	649,935	588,673
Total current liabilities	48,131,772	42,611,213
Noncurrent liabilities:		
Long-term obligations, net of current portion	72,030,257	72,802,365
Third-party payors, net of current portion	14,071,990	9,505,188
Estimated self insurance costs, net of current portion	13,091,781	13,491,738
Accrued pension liability	101,940,296	60,999,473
Asset retirement obligation	2,587,286	2,510,030
Accrued postretirement liability, net of current portion	13,597,603	11,716,942
Other liabilities	451,392	607,322
Total liabilities	265,902,377	214,244,271
Net assets:		
Unrestricted	4,317,272	32,472,872
Temporarily restricted	13,776,257	14,538,670
Permanently restricted	12,838,481	12,215,241
Total net assets	30,932,010	59,226,783

The accompanying notes are an integral part of these consolidated financial statements.

#### CROUSE HEALTH SYSTEM, INC. AND AFFILIATES CONSOLIDATED STATEMENTS OF OPERATIONS AND CHANGES IN NET ASSETS (DEFICIT) For the Years Ended December 31, 2014 and 2013

	2014	2013
Operating revenues:		
Net patient service revenue	\$ 402,617,621	\$ 377,260,980
Provision for uncollectible accounts	(12,401,127)	(12,631,012)
Net patient service revenue, less provision for uncollectible accounts	390,216,494	364,629,968
Other operating revenue	16,258,203	18,077,412
Total operating revenues	406,474,697	382,707,380
Operating expenses:		
Salaries and wages	170,650,365	162,389,043
Employee benefits	47,214,783	52,114,218
Professional and physician fees	18,820,172	17,098,410
Medical supplies and pharmaceuticals	72,809,172	64,560,987
Purchased services	24,580,595	22,304,349
Depreciation and amortization	16,869,885	18,288,377
Interest expense	2,605,197	2,789,058
Insurance	2,979,277	3,681,326
Repairs and maintenance	7,928,776	7,264,261
Utilities	4,295,753	4,450,131
Other expenses	22,355,921	17,951,560
Cash receipts assessment tax	1,820,941	1,717,995
Total operating expenses	392,930,837	374,609,715
Income from operations	13,543,860	8,097,665
Other income:		
Net gain from equity investments	1,590,721	1,659,299
Other income	1,286,430	639,230
Total other income	2,877,151	2,298,529
Excess of revenues over expenses	\$ 16,421,011	\$ 10,396,194

The accompanying notes are an integral part of these consolidated financial statements.

4

#### CROUSE HOSPITAL BALANCE SHEET As of July 31, 2015

ASSETS	(Unaudited) JULY	
CURRENT ASSETS		
Demand Deposits & Petty Cash	\$ 20,605,523	
Total Cash		20,605,523
Patient Accounts Receivable	95,586,902	
Less: Contractual Allowances and Bad Debt Reserves	(49,228,180)	
Net Accounts Receivable		46,358,722
Accounts Receivable - Other	3,363,947	
Inventory Supplies	8,554,247	
Prepaid Assets	4,998,282	
Other Current Assets		16,916,475
Designated Funds (Pension)		23,862,439
Designated Funds (Self-Insured)		16,182,750
Assets Whose Use is Limited	-	201,241
Total Current Assets		124,127,151
FIXED ASSETS		
Land	285,832	
Building	51,291,923	
Building Improvements	117,782,171	
Movable Equipment	129,140,685	
Construction-in-progress	19,130,984	
Total Fixed Assets	317,631,595	
Accumulated Depreciation	(188,131,295)	
Net Fixed assets		129,500,300
OTHER ASSETS		
Investments in Related Parties	4,621,492	
Debt Issuance Costs	2,033,082	
Assets Whose Use is Limited	2,586,535	
Advance to Related Parties	3,477,080	
Total Assets	_	\$ 266,345,640

#### CROUSE HOSPITAL BALANCE SHEET As of July 31, 2015

LIABILITIES, CAPITAL AND RESERVES	(Unaudited) JULY	× .
CURRENT LIABILITIES		
	40.007.000	
Accounts Payable/Accrued Expenses	12,337,333	
Accrued Payroll	11,601,426	
Accrued Vacation	4,997,736	
Bond Interest Payable	236,608	
Third Party Liabilities	4,253,105	54 - S
Estimated Self-Insurance Costs (Malpractice)	1,912,000	
Estimated Self-Insurance Costs (Workers Comp)	1,912,000	
Estimated Self-Insurance Costs (Health Ins)	844,127	
Current Postretirement Liabilities	649,891	
Capital Leases -Current	751,226	
Note Payable to Bank - Current	793,302	
Deferred Rent - Current	38,717	
Long Term Debt - Current	3,860,000	
Total Current Liabilities		44,187,470
LONG TERM LIABILITIES		
Capital Leases - Long Term	2,470,692	
Asset Retirement Obligation	2,628,185	
Deferred Rent - Long Term	135,510	
Long Term Debt	54,349,901	
Estimated Self-Insurance Costs (Malpractice)	6,855,609	
Estimated Self-Insurance Costs (Workers Comp)	6,090,536	
Third Party Payables	13,955,260	
Provision for Post Retirement Benefits	13,925,457	
Minimum Pension Liability	104,760,357	
Due to Crouse Health Systems	6,662,593	
Due to orouse richtin Systems	0,002,000	
Total Long Term Liabilities		211,834,100
TOTAL LIABILITIES		256,021,569
NET ASSETS		
Crouse Hospital Unrestricted Net Assets	7,128,440	
Excess Income Over Expenses - Current Year	1,480,439	
Net Assets: Unrestricted		8,608,879
Temporarily Restricted	-	201,241
Permanently Restricted		1,513,951
Total Liabilities and Net Assets	9	266,345,640

(Unaudited)

#### CROUSE HOSPITAL INCOME AND EXPENSE STATEMENT

#### Year to Date July 31, 2015

	(Unaudited)
	ACTUAL
OPERATING REVENUE	
Net Inpatient Revenue	157,496,991
Net Outpatient Revenue	83,456,318
Net Patient Revenue	240,953,310
Provision for Bad Debts	(6,357,535)
Charity Care Adjustments	(2,245,224)
Total Bad Debt & Charity Care	(8,602,758)
Total Patient Revenue	232,350,551
Other Operating Income	9,625,546
Total Operating Revenue	241,976,097
OPERATING EXPENSES	
Salaries & Wages	99,169,246
Employee Benefits	31,588,366
Physician Fees	8,374,169
Professional Fees	2,281,822
Medical/Surgical Supplies	37,835,144
Drugs	8,102,169
Rent	3,852,018
Insurance	1,806,025
Purchased Services	13,656,279
Cash Receipts Assessment Tax	1,136,361
Other Expenses	18,566,707
Total Operating Expenses	226,368,306
Earnings Before Interest, Depreciation,	
& Amortization (EBIDA)	15,607,791
Depreciation	(9,823,685)
Interest	(1,394,546)
Affiliate Support	(6,769,528)
Investment Income (Loss)	36,000
Unrealized Gain (Loss)	(129,186)
Gain (Loss) Disposal	41,447
Gain (Loss) - Equity Investments	3,912,146
	1,480,439

#### NYU Hospitals Center Consolidated Balance Sheets December 31, 2014 and 2013

(in (housands)	2014	2013
Assets		
Current assets		
Cash and cash equivalents	\$ 257,673	\$ 87,566
Marketable securities	3.675	3,438
Assets limited as to use	35,708	55,510
Assets limited as to use - board designated	100.074	
Patient accounts receivable, less allowances for		
uncollectibles (2014 - \$82,258 and 2013 - \$77,196)	297,182	270.577
Contributions receivable	32,624	
Insurance receivables - biled	28.614	
Due from related organizations, net		541
Inventories	32,108	
Disaster recovery receivable	24,398	
Commercial insurance recoveries receivable	24,000	2,618
Other current assets	49,609	
Total current assets	661,663	682,923
Marketable securities, less current portion	23,493	23,285
Assets limited as to use, less current portion	368,982	297,697
Assets limited as to use - board designated, less current portion	574,257	496,137
Contributions receivable, less current portion	135.327	97,786
Other assets	18,274	
Disaster recovery receivable, less current portion	106,336	
Deferred financing costs	10,466	
Property, plant and equipment, net	2,076,750	
Total assets	\$ 4,175,548	
	3 4,113,340	3 3,209,043
Liabilities and Net Assets		
Current liabilities	2000	5) 
Current portion of long-term debt	\$ 38,995	
Accounts payable and accrued expenses	144,353	
Accounts payable and accrued expenses - disaster-related	36,294	
Accrued salaries and related liabilities	66,104	
Accrued interest payable	26,473	
Current portion of accrued postretirement liabilities	1,990	1,798
Deferred revenue - disaster recovery	45,751	•
Deferred revenue - other	1,180	1,377
Due to related organizations, net	32,220	18,413
Other current liabilities	58.61	5 70,758
Total current flabitities	449,97	355,470
Long-term debt, less current portion	1,528.010	1,150,888
Outstanding losses and loss adjustment expenses	252.84	ALL
Accrued pension liabilities	147,56	
Accrued postrellrement liabilities, less current portion	82.81	
Other flabilities	182.00	Real Provide State of Control of
Total liabilities	2.643.21	
	6107916 H	
Net assets	4 000 00	
Unrestricted	1,030,80	
Towns would be an talabad	488,48	
Temporarily restricted		
Permanently restricted	13.04	anap and a second second second
	13.04 1,532,33	anap and a second second second

#### NYU Hospitals Center Consolidated Statements of Operations Years Ended December 31, 2014 and 2013

(in thousands)		2014		2013
Operating revenue				
Net patient service revenue, less provision				
for bad debts (2014 - \$12 134 2013 - \$18,479)	S	2,180,668	\$	1.821.487
Premiums earned		40,045		35,053
Contributions		6.249		3,592
Endowment distribution and return on short-term investments		22,742		5,799
Commercial insurance recoveries		5,382		3,850
Disaster recovery reimbursement		69,381		96,021
Other revenue		103,781		99,692
Net assets released from restrictions for operating purposes		10,875		15,867
Total operating revenue		2,439,123		2.081,361
Operating expenses				
Salaries and wages		754,633		698,641
Employee benefits		264,288		250,446
Supplies and other		1,033,147		827,781
Depreciation and amortization		104,063		87,051
Interest		46,819		35,572
Disaster-related expenses		19,452		81,530
Total operating expenses		2.222.402		1,981.021
Gain from operations		216,721		100,340
Other items				
Gain (loss) on impairments or disposals of property plant and equipment		2,005		(1,418)
Loss on extinguishment		(13,689)		
Disaster recovery reimbursement for capital		93,277		
Grant for capital assets		151		104
Investment return less than endowment distribution, net		(827)		(3,866)
Mission based payment to NYUSoM	_	(50.000)		(30,000)
Excess of revenue over expenses		247,638		65,160
Other changes in unrestricted net assets				
Changes in pension and postretirement obligations		(105,395)		108,389
Net assets released from restrictions for capital purposes		15,760		73,123
Net assets released from restrictions for hazard miligation	_	50,071	-	
Net increase in unrestricted net assets	S	208,074	\$	246,672

#### Project 152035 BFA Attachment B

#### NYU Hospitals Center

#### Statement of Financial Position

#### May 31, 2015 and August 31, 2014

(Amounts in Thousands)

(Amounts In Thousands)		
	(Unsudite	Con Contraction
	Alay 2015	August 2014
Assets	2015	2014
Current assets		
Cash and cash equivalents	169	637 S 323,459
Marketable securities		.554 . 3.731
Assets whose use is limited	32	216 40,796
Assets whose use is limited Board designated	100	.178 55.512
Patient accounts receivable, less of allowances		onner c
for uncollectibles	330	839 303,479
Due from related organizations		726
Contributions receivable current	45	.967 67,904
Inventories	27.	.734 32,193
Disaster recovery receivable		.597 23,402
Other current assets		.934 58,772
Tutal current assets	Contraction (Contraction (Contr	382 909,248
Marketable securities		.990 24.087
Assets whose use is limited	44	.901 104,441
Assets whose use is limited Board designated	588	.990 456,501
Contributions receivable long term	126	,319 106,171
Other assets	89	,969 82.380
Disaster recovery receivable, less current portion	106	.336 106.336
Deferred financing costs	8	.732 10.519
Property, plant and equipment net	2.201	.460 1,958.347
Total assets	\$ 3.964	.079 \$ 3,758.030
Liabilities and net assets		
Current liabilities:		
Current portion of long-term debt	4(	.184 S 36,363
Accounts payable and accrued expenses	143	117 176,220
Accounts payable and accrued expenses- disaster related	13	42,166
Accrued salaries and related ltabilities	67	1.804 46.840
Accrued interest payable	21	9.754
Current ponion of accrued postretirement liabilities		1,932 1,916
Deferred revenue - disaster recovery	25	5,023 64,886
Deferred revenue - other	1	1,200 1,861
Due to related organizations		1,070 2.269
Other current liabilities	5	3,738 44.841
Total current liabilities	Comment of the local division of the local d	427,116
Long-term debt, less current portion	1.50	7.857 1.401.199
Accrued pension liabilities	110	5,660 96,594
Accrued postretirement liabilities		7,635 72,646
Other liabilities		1,907 199.640
Total liabilities	2.26	2,197,195
Net assets:		
Unrestricted	1,210	1,031,365
Temporarily restricted		9,780 516,425
Permanently restricted		3,045 13,045
Total net assets		1.560.835
	And and a second	1,079 5 3,758,030

#### Project 152035 BFA Attachment B (cont.)

#### NY I Morphole Cealer Statement Of Operations

For The Mine Maasha Ended Miley 30, 2019

(Amounts fo Thestands)

				(Unsur Alenab I	12.2.2							(Uas Flacal Ve	udites	22.0		
	70.00	Actual		Budget	Statistics of	'artance	Pr	nor Year		Actual	_	Budget		Varfante	P	elor Yest
Operating covenue					100										1	
Englasiens	5	108.333	\$	99.632	5	6.481	8	95.243	\$	867.850	\$	870,581	\$	(2.703)	5	735.192
Ospatient		114.002		96.532		17,470		80.717		942.378		030,150		104.222		748.680
Finance and sportsonul programs		59		49		10		35		422		445		(23)		383
Atlanom		1,244		1,252		(0)		1 324		11.805		12,048		(243)		12.204
Cuminitations		68		354		(288)		769		4,331		3.011		(680)		4,089
Endowment damibutine and return on short term investments.		1,145		868		280		1.003		10,698		7,794		2.904		5,174
Other revenue		11,813		7,019		4,794		18,161		71.538		65.738		5,300		97.534
Net uses released from restrictors for spersong purposes		684		615	-	46	_	8,461	_	5.420	_	5.114		306	-	22.188
Total operating revenue	-	235.329	_	206.542	_	26.787	_	212.213	_	1.914.450	_	1.805.387	_	109.083		1.628.030
iperading expanses																
Salaries and wagets		T1.547		67,300		(4.267)		03.594		593.812		588.540		(5.272)		550,85
Employee benefas		28.321		28.929		599		25,603		213.642		210,701		3,149		191,10
Pharmarcuncals		15.563		13.535		(2,028)		17.027		126.793		114,992		(9.801)		103.04
Aledical supplies		15,407		17.056		1.589		16.310		156,905		142.734		(14,171)		137,89
Supplies and other		28.387		20.356		(2.031)		28,232		285,700		738.992		(28.708)		244.30
FGP perchased services and programmatic support		20.995		17.054		(3.941)		13,643		152,983		149.631		(13.352)		120.05
NYUSAN GNE and administrative support		9,279		7,969		(1.310)		8 282		80.237		71,723		(8.514)		54.00
Malpractice		2.090		2.117		27		2,085		18,992		10.050		58		19.00
Depreciation and am utation		10.086	63	9.007		(1.081)		8261		81.643		81.063		(580)		70.04
(Interest	-	4.163	line .	3,145		(1.010)	i	4,443		48.112		46.509		397	-	37.24
Facal operating expension	_	205.900		192.469	_	(13.441)	_	170.686	_	1,744.819		1 870 025	_	(74.704)	-	1.526.2
tain from operations before classies activities		29,429	6	14.083		15.346		32.327		169,631		135.342		34.209		99,81
Desarter recovery enaburacement		709				109		(1,620)		7,610				7.610		29.4
Constructed superator came arise		•														8.6
Distance related as present		(851	1_		_	(051)	_	425	_	19.645	_			(9.649)		(13.6
Sain from operations		29,257		14,083		15,204		31,124		167,598		135,342		32,254		124,3
Index literate .		1000		10000						22.222						
Desser merrory merrorum for capital		3,360	k)	6,509		(3,139)		•		37,778		30,030		(1.254)		•
Grants for capital asset accommissions				76		(78)	e.			47		688		(641)		
thats gain on impairment or disparal of property, plan and equipment		•						3.981		(2)	t,	•		(2)		4.3
Support to NY1156M		•		•		•				(\$0.000)	1	(\$0.000	1			(30.0
Loss on extinguistaness of debt		•				•				(27.074)	1			(27.074)		
Return on long serm investment		(89)	73			(892)		1,797		(1.119)	)			(1.115)		7.4
Investment resum less endry ment destribution, net	-	25	<u> </u>	412		(377)	L	40	_	323		3.715		13 3921	-	1.0
Esters of coverage over expension		31,79		21,078		10,720		30.902		127,551		120,775		(1.224)		107.2
1 e changes la unrestricted net asters																
Changes in pension & pass remement obligations		25.38	2			25.302		(12 372)	1	18,409	>		8	(8.409)		(11,4
Her asses released from restrictions for capital purposes				798		(798)	1			3.027		7,175	6	(4,148)		12.0
Not saves released from represent for basard mingation	10-	1.79	1	8 622	-	(6.821	1		_	58.742		51,738		5.004		
Net change in unrearriered net assets	-	\$ \$8.97	2 1	30,498	. 3	28,403	1	24.530	1	178,911	. 5	187.638	\$	(8.777)	8	108.0

Project #152083 BFA Attachment A

#### STONY BROOK UNIVERSITY HOSPITAL, STONY BROOK UNIVERSITY

#### **Balance Sheets**

#### December 31, 2014 and 2013

(in thousands of dollars)

Assets and Deferred Outflows of Resources		2014		2013
Current assets:				
Cash and cash held by the State	\$	46,818	\$	36,985
Patient accounts receivable, net of allowance for uncollectible accounts of approximately \$105,386 and \$102,653 in				
2014 and 2013, respectively		155,423		163,169
Inventories		7,890		8,163
Prepaid expenses and other current assets		27,700		24,117
Due from third-party payors		50,421		40,923
Current portion of appropriations receivable - malpractice		6,700		6,600
Due from Clinical Practice Management Plan ("CPMP")		981		7,914
Total current assets	_	295,933		287,871
Assets whose use is limited:				
Internally designated		67,244	8 8	56,180
Unexpended bond proceeds		25,237		10,723
Appropriations receivable - malpractice, net of current portion		135,951		120,668
Long-term patient accounts receivable, net		4,100		6,700
Due from third-party payors, net of current portion		40,463		-
Capital assets, net		427,703		426,795
Other assets		19,620		15,899
Total assets		1,016,251		924,836
Deferred outflows of resources		1,335		•

Total assets and deferred outflows of resources

\$ 1,017,586 \$ 924,836

Project #152083 BFA Attachment A (cont.)

Liabilities, Deferred Inflows of Resources and Net Position		2014		2013
Current liabilities:				
Current maturities of long-term debt obligations	S	12,783	\$	7,162
Accounts payable, accrued expenses and other	-	46,107	-	49,848
Accrued salaries and wages		31,713		25,750
Accrued employee benefits		33,429		33,117
Accrued interest payable		2,237		2,013
Current portion of estimated malpractice and general		2,231		2,015
liability claims		6,700		6,600
Due to State of New York		28,134		20,880
Due to third-party payors		23,208		24,691
Due to Clinical Practice Management Plan ("CPMP")	-	7,191		891
Total current liabilities	_	191,502	_	170,952
Long-term debt:				
Obligation to Dormitory Authority of the State of New York		190,935		179,628
Capital lease obligations		14,496		
Suburn terro conBartono		205,431	-	179,628
	-	200,101	-	117,020
Accrued employee benefits, net of current portion		34,836		33,911
Estimated malpractice and general liability claims, net of		34,030		55,711
current portion		135,951		120,668
Due to third-party payors, net of current portion		16,284		17,300
Due to State of New York, net of current portion	-	40,374		23,052
Total liabilities	-	624,378	_	545,511
Deferred inflows of resources	-	6,030	_	2,048
Total liabilities and deferred inflows of resources	_	630,408		547,559
Net position:				
Net investment in capital assets		301,970		309,562
Unrestricted				
Offestificied	-	85,208		67,715
Total net position		387,178		377,277
Commitments and contingencies (note 11)				
Total liabilities, deferred inflows of resources				
and net position	S	1,017,586	\$	924,836
	-	1	-	

## STONY BROOK UNIVERSITY HOSPITAL, BFA Attachment A STONY BROOK UNIVERSITY (cont.)

#### Statements of Revenues, Expenses and Changes in Net Position

#### Years ended December 31, 2014 and 2013

#### (in thousands of dollars)

0	2014	2013
Operating revenues:		
	\$ 895,453 \$	. 867,988
Federal Social Security Act Disproportionate Share Hospital		
Revenue	124,067	84,755
Other operating revenues	40,440	31,096
Total operating revenues	1,059,960	983,839
Operating expenses:		
Salaries and wages	466,946	439,284
Employee health and welfare benefits	184,712	169,694
Supplies and other expenses	385,986	346,197
Malpractice	19,170	5,783
Depreciation and amortization	46,694	47,147
Total operating expenses	1,103,508	1,008,105
Operating loss	(43,548)	(24,266)
Non-operating revenues (expenses):		
State of New York appropriations, net	36,458	31,282
State of New York malpractice appropriation	19,170	5,783
Interest expense on capital-related debt	(6,070)	(5,872)
Interest income	1,487	1,720
Total non-operating revenues, net	51,045	32,913
Excess of revenues over expenses	7,497	8,647
Capital contributions	2,404	550
Increase in net position	9,901	9,197
Net position:		
Beginning of year	377,277	368,080
End of year	\$387,178_\$	377,277

#### Project #152083 BFA Attachment B

#### The Southampton Hospital Association and Affiliates

#### Consolidated Balance Sheet (with comparative totals for 2013)

December 31,	2014	2013
Assets		
Current:		
Cash and cash equivalents (Note 3)	\$ 9,257,300	\$ 11,780,439
Investments, at fair value (Notes 3 and 5)	9,856,296	9,824,402
Accounts receivable, less estimated allowance for		
uncollectible accounts of \$7,113,157 and \$5,976,270 for		
2014 and 2013, respectively (Notes 3 and 4)	16,399,781	15,493,026
Other receivables, net (Notes 3 and 6)	1,551,137	4,268,072
Inventories (Note 3)	2,178,901	1,786,889
Prepaid expenses and other current assets	565,178	487,341
Assets limited or restricted as to use, current portion (Notes 3		
and 5)	1,707,583	3,833,153
Total Current Assets	41,516,176	47,473,322
Assets Limited or Restricted as to Use, Net of Current	41,510,170	41,413,366
Portion (Notes 3 and 5)	10,000,516	15,006,880
Bond Issuance Costs, Net (Notes 3 and 8)		865,773
Other Assets (Note 3)	866,353	260,744
Property and Equipment, Net (Notes 3 and 7)	155,318 57,460,673	46,709,970
roperty and additioner, net (notes 5 and 7)	and the second	in the second second second
	\$109,999,036	\$110,316,689
Liabilities and Net Assets		
Current Liabilities:		
Current installments of long-term debt (Notes 3 and 8)	\$ 1,267,960	\$ 2,229,103
Accounts payable and accrued expenses (Note 3)	14,502,431	14,053,730
Accrued payroll and related withholdings (Note 3)	3,516,878	3,163,181
Accrued pension liability - current portion (Notes 3 and 10)	947,207	1,719,216
Accrued compensated absences	3,549,106	3,230,107
Due to third-party payors, net (Notes 3 and 4)	7,847,838	6,942,296
Malpractice self-insurance liability - current portion (Notes 3		
and 5)	1,553,000	1,553,000
Bond interest payable (Notes 3 and 8)	104,222	1,240,153
Line of credit (Notes 3 and 9)	1,321,457	8,502,372
Total Current Liabilities	34,610,099	42,633,158
Long-term Debt, Net of Current Portion (Notes 3 and 8)	37,705,187	35,115,510
Malpractice Self-Insurance Liability, Net of Current Portion		
(Notes 3 and 5)	5,221,000	3,652,000
Accrued Pension Liability, Net of Current Portion (Notes 3	14. 1775 - 123 1975 - 123 1975 -	
and 10)	5,416,081	2,812,641
Total Liabilities	82,952,367	84,213,309
Commitments and Contingencies (Notes 3, 4, 6 and 17)		
Net Assets (Notes 3, 12 and 14):	Carran agreed an exercise	
Unrestricted	21,767,153	16,773,625
Temporarily restricted	2,445,499	6,495,738
Decementation and sint and	2,834,017	2,834,017
Permanently restricted		
Total Net Assets	27,046,669	26,103,380

# Project #152083 The Southampton Hospital Association BFA Attachment B (cont.) and Affiliates

## Consolidated Statement of Operations (with comparative totals for 2013)

Year ended December 31,	2014	2013
Unrestricted Revenues, Gains and Other Support:		contract an encourant
Net patient service revenue (Notes 3 and 4)	\$144,036,909	\$130,118,736
Less: Provision for uncollectibles, net	(5,456,070)	(4,600,000)
	138,580,839	125,518,736
Other revenue	6,392,499	8,139,559
Gain on sale of fixed assets		3,673,643
Investment income, net (Note 5)	987,244	828,554
Contributions	3,931,993	3,396,587
Net assets released from restrictions (Note 13)	1,050,349	5,802,166
Total Unrestricted Revenues, Gains and		
Other Support	150,942,924	147,359,245
Expenses (Note 15):		
Salaries and fees	67,851,734	64,227,333
Employees' health and welfare	22,647,763	23,737,281
Supplies and other	46,626,488	41,876,439
Depreciation and amortization	6,444,071	5,794,111
Interest expense	2,469,641	2,748,276
Total Expenses	146,039,697	138,383,440
Revenues, Gains and Other Support Over Expenses Other Changes in Unrestricted Net Assets:	4,903,227	8,975,805
Change in unfunded pension obligation (Note 10)	(2,940,069)	7,435,564
Loss on bond extinguishment (Note 8)	(1,222,344)	
Net change in unrealized gains on investments (Note 5) Net assets released from restrictions used for capital	136,645	1,231,907
acquisitions (Note 13)	4,116,069	483,384
Increase in Unrestricted Net Assets	\$ 4,993,528	\$ 18,126,660

#### Stony Brook University Hospital Statement of Revenue & Expenses (In Thousands)

υ					Statement of Revenue & Expenses (In Thousands)			±	
m		FORT	HE MONTH EN	DED	(in mousanos)		FISCA	L YEAR TO D	ATE
#15208 achment	Jun-14		6/30/2015			<u>Jun-14</u>		6/30/2015	
25 E	Actual	Budget	Actual	Variance		Actual	Budget	Actual	Variance
다 다 다					<b>Operating</b> Revenues:				
ល	54,436	54,259	56,691	2,432	Inpatient	641,935	657,715	653,522	(4.193)
ect	21,184	21,336	22,654	1,319	Outpatient	237,997	259,582	274,053	14,471
e a	9,050	7,234	7,750	516	· DSH	97,537	86,808	116,265	29,457
OA	2,000	*	0	0	DSRIP IAAF	2,000	0	6,583	6,583
Proj BFA	1,954	2,345	3.697	1,352	Other Operating Revenue	32,447	28,135	38,223	10,088
	88,624	85,173	90,792	<u>5,619</u>	Total Operating Revenue	1.011,915	1,032,240	1,088,646	56,406
					<b>Operating Expenses:</b>			Sec. 2 11	
	38,029	37,864	37,381	484	Salaries	446,339	460,685	478,248	(17,563)
	14,850	14,776	14,774	3	Fringe Benefits	170,637	177,317	188,907	(11,591)
	23,268	22,758	26,275	(3,516)	Supplies & Other	265,434	276,869	297,628	(20,759)
	7,574	6,099	10,076	(3 977)	Academic & Faculty Support	75,676	73,188	89,609	(16,421)
	1,271	1,461	1,384	, <u>76</u>	Ulilities	16.649	17,530	15,675	1,855
	84,992	82,959	<u>89,890</u>	(6,930)	Total Operating Expenses	974,736	1,005,588	1,070,067	(64,478)
	3.632	2,214	902	(1,311)	Operating Income(Loss)	37,179	26,652	18,579	(8,072)
					Non-Operating Expenses:				
	4,529	4,000	3,386	614	Depreciation & Amortization	49,934	48,000	49,001	(1,001)
	470	450	528	(78)	Interest Expense	4,921	5,400	5,988	(588)
	1,000	1,083	1,000	83	Malpractice	5,002	13,000	<u>19,170</u>	(6,170)
	5,999	5,533	4,913	(620)	Total Non-Operating expenses	59,857	66,400	74,159	(7,759)
	(2.367)	(3.320)	(4011)	( <u>691</u> )	Excess of revenue over expenses	(22.677)	(39.748)	(55,579)	(15.831)
	2.595	<u>3,729</u>	<u>4.268</u>	539	Transfers from NYS	30,785	44,748	65,432	20,684
	228	409	257	(152)	Net income (loss)	8,108	5,000	9,852	4,853
	5,227	( <u>1,577</u> )	2,043	3,620	EBIDA, after Debt Service	43,549	36,923	43,483	6,561

2 - Pa

#### Project #152083 BFA Attachment C (cont.)

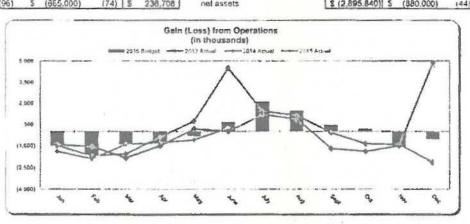
#### Stony Brook University Hospital Consolidated Balance Sheets (In Thousands)

	06/30/15	06/30/14	VARIANCE	12/31/2014
Assets:	137 2			
Current Assets	1. 1. 1.			
Cash and cash held by the State Accounts receivable, less allowance for uncollectible	34,714	35,901	(1,186)	46,818
accounts	152,302	175,663	(23,361)	155.423
Inventories	7,800	7,509	291	7,889
Prepaid expenses and other current assets	9,660	14,693	(5,033)	27,700
Due from third-party payors	97,071	67,302	29,769	50,421
Current portion of appropriations receivable - malpractice	6,700	6,600	100	6,700
Due from Clinical Practice Management Plan ("CPMP")	3,113	4.083	(970)	980
Total Current Assets	311,361	311,750	(390)	295,931
Capital assets, net	423,688	418,430	5,259	427,703
Appropriations receivable-malpractice, net of current portion	135,951	120,668	15,282	135,951
Long-term patient receivables, net	4,500	5,300	(800)	4,100
Other assets	18,620	15,898	2,722	19,620
Due from third party payors	40,463		40,463	40,463
Deferred outflows of resources	1,209	-	1,209	1,335
Assets who use is limited:				
Internally designated	66,888	73,867	(6,980)	67,244
Unexpended bond proceeds	23,622	10,723	12,900	25,237
Total Non-current assets	714,941	644,886	70,055	721,653
Total Assets	1,026,301	956,636	69,665	1,017,585
Liabilities and Net Position				
Current Liabilities		· ·		
Current maturities of long-term debt and capital lease	- Namatai		0.022	
Obligations	10,898	12,031	(1,134)	12,783
Accounts payable, accrued expenses, and other	60,987	41,088	19,899	46,107
Accrued salaries and wages	47,724	42,040	5,683	31,714
Accrued vacation and sick pay	33,951	33,567	384	33,429
Accrued interest payable Deferred Revenue	2,716	2,039	677	2,237
Current portion of estimated malpractice and general	(25)	(25)	. 0	5,280
liability claims	6 700	6 600	100	6 700
Due to State of New York	6,700	6,600	100	6,700
Due to CPMP	15,559 7,191	20,988 891	(5,429) 6,299	28,134 7,191
Due to third-party payors	21.826	20.724	1,102	23,209
Total Current Liabilities	207,526	179,944	27,582	196,782
row our and Labindoa	201,020	113,344	27,302	150,102
Long-Term Debt Obligation to Dormitory Authority of the State of New York	100 374	172 200	11045	100 000
Capital lease obligations	186,374	175,329	11,045	190,935
	14,496	16,511	(2,015)	14,496
Employee benefits accrued, net of current portion Estimated malpractice and general liability claims, net of current portion	34,837	33,911	926	34,837
	135,951	120,668	15,282	135,951
Due to third-party payors, net of current portion Due to State of New York, net of current portion	16,283	17,300	(1.017)	16,283
Other liabilities	40,374	32,315	8,059	40,374
Total Liabilities	750	800	(50)	750
Total Liabilities	636,590	576,778	59,813	630,408
Invested in Capital Assets, net of related debt	302,431	306,908	(4,477)	301,971
Restricted - expendable for capital		2,654	(2,654)	
Unrestricted	87,279	70,297	16,983	85,206
Total Net Position	389,711	379,859	9,852	387.177
Total Liabilities and net position	1,026,301	956,636	69,665	1,017,585

#### Project #152083 BFA Attachment D

#### THE SOUTHAMPTON HOSPITAL ASSOCIATION AND SUBSIDIARY Consolidated Statement of Operations For the 6 months ended June 30, 2015

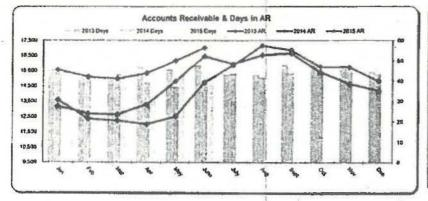
		Mo	onth a	of June 2015				Fo	r the 6 months	ended J	une 30, 2015	
	Fav	(Unlav) v	anar	ice from					Fav	(Untay)	variance from.	
	Pror Year			Budget		MTD		YTD	Budget		Prior Yea	<u>ir</u>
	51	<u></u>		5	1	Aciual	Unrest'd revenues, gains & other:	Actual	£	24	5	-2
Ş	(4,172,000)	(43)	\$	(339,000)	(6)	\$ 5,628,154	Not patient svc revenue - I/P	\$31,620,312	(803,000)	(2)	\$ (2.564 000)	()
	846,000 (4,000)	14		435,000	7	6,895,423 (441,538)	Net patient svc revenue - O/P Provision for bad debts	33,519,536	660.000	Z	3.477.000	1
-	(4.0.30)	(1)			0	(441,538)	Provision for bad debts	(2,316,818)		0	(49,000)	(
	(3 330.000)	122)		96 000	1	12,082,039	Patient Revenue, net of bad debts	62,823,030	(143,000)	(0)	864,000	
	31 000	10		(27.000)	(7)	342,447	Other revenue	2,085,095	(90.000)	(4)	120,000	120
	41,000	333	-	(9,000)	(14)	53,429	Net assets released - operations	348,434	(27.000)	(7)	(325 000)	(4
	(3,258 000)	(21)		60.000	0	12,477,915	Total revenues	65,256,559	(260,000)	(0)	659 000	
							Expenses					
	(459.000)	(8)		(217 000)	(4)	5,628,167	Salaries and wages	32,044,758	(247,000)	(1)	(2.524.000)	1
	(68,000)	(4)		(8 000)	(0)	1,877,825	Employee benefits	11,193,629	(28,000)	(0)	(603.000)	(
	485.000)	(14)		(215 000)	(6)	4,018.335	Supplies and expenses	22,974,121	(666,000)	(3)	(3 428,000)	31
	(70 000) 92,000	(*4) 42		(9.000)	0 (8)	583,333	Depreciation and amortization Interest expense	3,499,998 728,139	(17,000)	0 (2)	(423,000) 588,000	61
			10.00								0.0000000000000000000000000000000000000	
	(993.000)	(9)		(450.000)	(4)	12,232,783	Total expenses	70,440,645	(958,000)	(1)	(6 390 000)	(1
	(4 248 000)	(95)		(390,000)	(61)	245,132	Gain (Loss) from operations	· (5,184,086)	(1 218,000)	(31)	(5.731.000)	1 64
							Non operating gains	See.				
	5,000	5		38,000	51	112,588	Investment Income, net	480,967	31 000	7	32 000	
	·	0			0	191,866	Contributions & bequests	1,149,996	•	D	1.41	
	-	0		5.00 C	0		Gain on Sale of Propeny EHR Grant	349,258	(1 000)	0(0)	(1 4-9,000)	ť
		ò			0 0	Same	HEALNY		(1003)	0	(1,4 9,000)	1
	5 000	2		35,000	14	304,252	Total non operating gains	1,980,221	30 000	2	(1,357 000)	i.
	(4.245.000)	(89)		(352 000)	(39)	549,384	Excess (Deficiency) of revenues over expenses	(3,203,865)	(1,188,000)	(59)	(7,118,000)	(1)
							Other changes in net assets					
	(626 000)	(503)			rua		Net assets released - capital	556,747	557 000	nia	(2 054 000)	6
	-	0		-	n'a	-	Minimum pension liability		-	Na		
	(-188 000)	(278)		(313,000)	n/a	(312,678)		(248,722)	(249 000)	nia	(548 000)	{1
	÷.	0			n/a n/a		Loss on Bond Extinguishment Other Non-Operating Income		-	nia n/a		
	1	0			n/a n/a	-	Equity Transfer			n/a n/a		
							Inc (Decr) in unrestricted					
í	(5.357,000)	(96)	\$	(865.000)	(74)	5 238,708	nel assets	\$ (2,895.840)	5 (380.000)	(44)	5 (9,720.000)	11

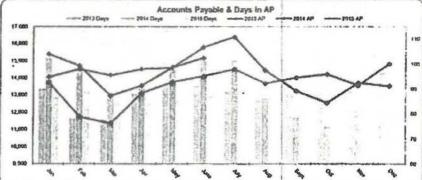


#### THE SOUTHAMPTON HOSPITAL ASSOCIATION AND SUBSIDIARY Consolidated Balance Sheets As of June 30, 2015 and December 31, 2014

	ASSETS		1		- 1	
			ERVI	Untav) v	ranance from,	
			Prior Mon	b	Prior Year E	nd
	MTD Aqual		5.	2	5	<u>55</u>
Current Assets:	1. 1. 1. 1.					80
Cash and cash equivalents	\$ 1,755,670	s	683,000	64	5 (4,191,000)	(70
Short-term investments	8.589.510		(165,000)	(2)	(267,000)	(3)
Accounts receivable, net	16,698,285		530,000	3	1,856,000	13
Other receivables	4,502,289		(484,000)	(9)	505,000	13
Inventories	2,396,466		. 94,000	4	220.000	10
Prepaid expenses and other assets	1,297,206		43,000	3	744,000	135
Assets limited as to use - current portion:						
Malpractice self-insurance trust	1,553,000		-	0		0
Debt service fund	97,708			0	(7,000)	(7
Series 2014 Project Fund		-		0	(50.000)	(99)
Total current assets	37,892,134	_	721,000	2	(1,190,000)	(3)
Assets limited as to use - long term portuan:						
Maloractice self-insurance lost	5,440,212		5,000	0	219,000	
Debt service reserve fund	al and the		5,000	0	210,000	0
Temporarily restricted net assets	868,556			0		0
Permanently restricted net assets	2,834.017	-	1.	0		0
Total assets limited as to use	9,142,795		5,000	0	219.000	2
						į.
Property and equipment, net Bond discount and issuance costs, net	58,017,755		253,000	0	957,000	2 (3)
Other assets, net	\$36,965 62,478		(5,000) (8,000)	(1)	(29.000) (50.000)	(44)
Total assets	\$ 105,952,148	5	956,000	1	\$ (93.000)	(0)

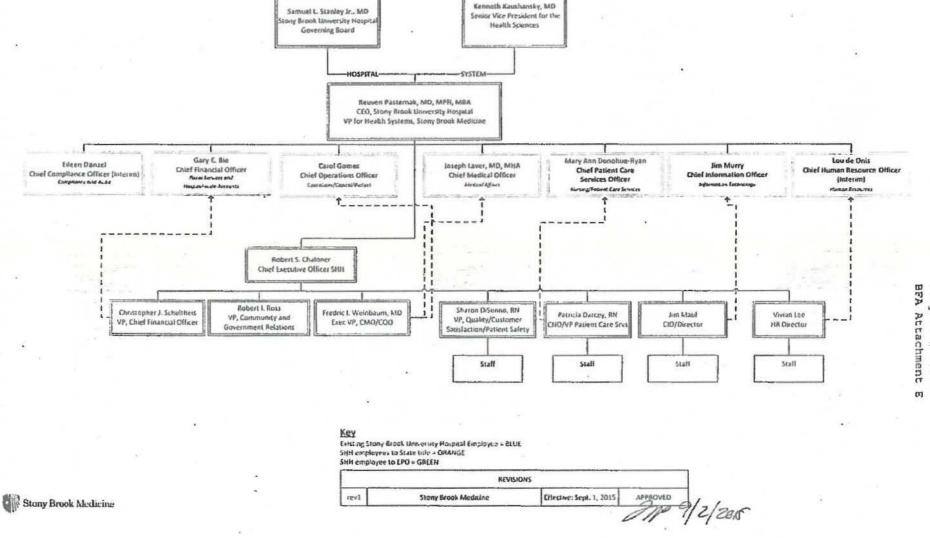
LIABILITI	ES AND NET AS	SETS		ata Aund	ince from:	_	
			Favio	ince from;			
			Pnor Mont	b	Price Year End		
	MTD Actual		â	24	<u>s</u>	ä	
Current Rabilitios.							
Current installments of debt	\$ 2,931,002	\$	(8,000)	(0) 5	(342.000)	(13)	
Accounts payable and accrued expenses	15,187,833		(589,000)	(4)	(036 000)	(7)	
Accrued bond interest payable	87,708			0	7.000	7	
Accrued payroll and related items	8,094,435		(364.000)	(5)	(360,000)	(5)	
Due to third-party payors and patients, net	8,132,732		90.000	1	(289.000)	(4)	
Malpractice self-insurance liability - current portion	1,563,000	-		0		0	
Total current Sabilities	35.996,710		(871.000)	(2)	(1.920,000)	(6)	
LTD, net of current portion	38,372,958		144,000	D	(658,000)	(2)	
LTD, net of current portion, non-union pension	5,411,061		1,000	0	5,000	0	
Malpractice self-insurance llability, net of current portion	5,440,212		(5.000)	(0)	(219,000)	(4)	
Totat liabilities	65,220,961		(731,000)	(1)	(2,802,000)	(3)	
Net assets (deficit):							
Unrestricted	17.028.604		234,000	1	(2.896,000)	(15)	
Temporarily restricted	866,565			O	Constant of the second	0	
Permanently restricted	2,834,017	-	1.	0		0	
Total net assets (deficit)	20,731,187		234,000	1	(2.896,000)	(12)	
Total Babilities and net assets (deficit)	\$ 105,952,148	\$	(966,000)	(1) 3	93.000	0	





Project #152083 BFA Attachment D (cont.

#### Stony Brook Medicine/University Hospital/Southampton Hospital Table of Organization September 2015



Project # 152083 BFA Attachment E

#### Project #152093 BFA Attachment A

#### ADIRONDACK MEDICAL CENTER d/b/s ADIRONDACK HEALTH AND SUBSIDIARY

#### Consolidated Balance Sheets

#### December 31, 2014 and 2013

Assets		2014	2013
Current assets:			
Cash and cash equivalents	\$	7,876,607	12,167,651
Patient accounts receivable, net of estimated uncollectible			
of \$2,848,701 in 2014 and \$3,124,774 in 2013		10,731,162	12,147,795
Other receivables		1,334,357	1,686,429
Inventories		2,137,353	2,088,390
Prepaid expenses and other current assets		4,699,715	3,664,025
Investments		8,794,239	3,003,455
Equipment held for sale		421,872	<u> </u>
Total current assets		35,995,305	34,757,745
Assets limited as to use - board designated		14,181,480	14,204,865
Investments		3,680,765	3,511,265
Resident funds		77,265	84.842
Other receivables		1,014,601	2,164,362
Property and equipment, net		26,646,788	29.256.042
Deferred financing costs, net of accumulated amortization			
of \$61,784 in 2014 and \$37,070 in 2013	3	234.782	259.496
Total assets	\$	81.830,986	84,238,617

Liabilities and Net Assets		2014	2013
Current liabilities:			
Current portion of long-term debt	\$	736,989	1,278,899
Accounts payable and current accrued expenses		2,923,178	2,816,121
Accrued salaries, wages, and related items		6,773,851	6,588,834
Deferred revenue		653,305	1,572,402
Advances from and note payable to third-party		Contract 10 - 915 - 1165 -	
reimbursement agencies		933,000	933,000
Estimated third-party payor settlements, net		1,202.307	1,695,425
Other current liabilities	<u> </u>	872,765	579,012
Total current liabilities		14,095,396	15.463,693
Long-term debt, net of current portion		11,250,598	12,046,459
Asset retirement obligation		1,043,934	994.223
Resident funds		77,265	84,842
Other liabilities	-	1,014,601	2,164,362
Total liabilities	-	27,481,794	30,753.579
Net assets:			
Unrestricted		53,307.012	52.462,959
Temporarily restricted		61,003	57.017
Permanently restricted		981,177	965.062
Total net assets		54,349,192	53,485,038
Commitments and contingencies			
Total liabilities and net assets	s .	81,830.986	84,238,617

Project #152093 BFA Attachment A (cont.)

#### ADIRONDACK MEDICAL CENTER d/b/a ADIRONDACK HEALTH AND SUBSIDIARY

#### Consolidated Statements of Operations and Changes in Net Assets

#### Years ended December 31, 2014 and 2013

Unrestricted revenues, gains and other support:		<u>2014</u>	2013
Patient service revenue (net of contractual allowances			
and discounts)	\$	89,073,783	89,736,024
Provision for bad debts	1.00	(3,382,130)	(3.255,968)
Net patient service revenue less provision for bad debts		85,691,653	86,480,056
Other operating revenue		4.300,097	3,634,614
Total revenues, gains and other support		89,991,750	90,114,670
Expenses:			Contraction of the local division of the loc
Salaries and wages		40.368,776	40,531,721
Fringe benefits		8,706,048	8,607,134
Supplies		15,719,322	16,217,884
Purchased services		9,185,996	8,967,802
Utilities		2,071,005	1,956,785
Physicians fees		1,226,708	1,565,408
Leases and rentals		1,139,392	1,126,717
Repairs and maintenance		386,933	337,027
Insurance		841,546	814,266
Depreciation and amortization		4,214,722	4,519,788
Interest		530.605	586,795
Other		3,425,853	3,219,288
Total expenses	7	87,816.906	88,450,615
Income from operations		2,174,844	1,664,055
Loss from operations of discontinued component - Uihlein Living Center		(2,249.248)	(1,229,741)
Net income (loss) from operations		(74.404)	434,314
Nonoperating revenues (expenses):		(11.01)	104,014
Investment income, net		1,105,399	1,989,572
Gain (loss) on disposal of property and equipment			
Excess of revenues over expenses		(4, 14)	24,699
Contributions of property and equipment		1,026,881	2,448,585
Change in net unrealized gains and losses on investments		86,13	158,678
Other		(253,726)	417,315
		(15,415)	• • • • • • • • • • • • • • • • • • •
Increase in unrestricted net assets		844,053	3.024,578
Temporarily restricted net assets:			
Investment income, net		4,486	4,116
Net assets released from restrictions		(\$00)	(3,452)
Increase in temporarily restricted net assets		3,986	664
Permanently restricted net assets:			A DESTRUCTION OF THE OWNER.
Contributions		700	30.000
Other		15,415	-
Increase in permanently restricted net assets		16,115	30,000
Increase in net assets		864, 54	3,055,242
Net assets at beginning of year		53,485,038	50,429,796
Net assets at end of year	s		53,485,038
	<u>ل</u> ې	519519972	00,-00,000

Project #152093 BFA Attachment B

#### Balance Sheet - Assets

#### ADIRONDACK HEALTH SARANAC LAKE, NY Seven months ended July 31, 2018

	Current	Prior	ASSETS Positive/		Prior
2	Month 7/31/2015	Month 6/30/2015	(Negative) Variance	Percentage Variance	Year End 12/31/2014
Current Assets					
Cash and Cash Equivalents	\$10,350,771	\$11,186,037	(3835,263)	-7.47%	\$7,876,606
Gross Patient Accounts Receivable	26,544,534	26,080,102	464,432	1.78%	22,120,934
Less: Bad Debt and Allowance Reserves	(14,150,409)	(13,2/4,313)	(876,096)	-6.60%	(11,389,773)
Net Patient Accounts Receivable	12,394,125	12,805,789	(411.664)	-3.21%	10,731,161
Interest Receivable	24,519	24,519	0	0.00%	24,519
Other Receivables	2,279,177	2,259,079	20,098	0 89%	2,451,263
Inventories	2,189,404	2,266,998	(77,594)	-3.42%	2,137,353
Prepaid Expenses	3,445,050	3,469,339	(24.285)	-0.70%	4,405,153
Due From Third Party Payers	0	0	0	0.00%	352,778
Due From Affiliates/Related Organizations	0	0	0	0.00%	0
Other Current Assets	0	0	0	0.00%	0
Total Current Assets	30,683,046	32,011,761	(1,328,715)	-4.15%	27,978,833
Assets Whose Use Is Limited					
Cash	0	0	0	0.00%	0
Investments	25,115,664	24,912,756	202,908	0.81%	24,411,382
Bond Reserve/Debt Retirement Fund	0	0	0	0.00%	0
Trustee Held Funds	0	0	0	0.00%	0
Funded Depreciation	0	0	0	0.00%	0
Board Designated Funds	0	0	0	0.00%	0
Other Limited Use Assets	0	0	0	0.00%	0
Total Limited Use Assets	25,115,664	24,912,756	202,908	0.81%	24,411,382
Property, Plant, and Equipment					
Land and Land Improvements	1,342,541	1,342,541	0	0.00%	1,342,541
Building and Building Improvements	42,359,421	42,359,421	0	0.00%	42,359,421
Equipment	46,325,712	46,325,712	0	0.00%	46,325,712
Construction In Progress	1,818,389	1,768,175	50,214	2.84%	1,098,143
Capitalized Interest	0	0	0	0.00%	0
Gross Property, Plant, and Equipment	91,846,063	91,795,849	50,214	0.05%	91,125,817
Less: Accumulated Depreciation	(66,224,504)	(65,881,343)	(343, 161)	-0.52%	(63,822,376)
Net Property, Plant, and Equipment	25,621,559	25,914,606	(292,947)	-1.13%	27,303,441
Other Assels					
Unamortized Loan Costs	0	0	0	0.00%	0
Assets Held for Future Use	0	0	0	0.00%	0
Investments in Subsidiary/Affiliated Org.	0	0	0	0.00%	0
Other	0	0	0	0.00%	0
Total Other Assets	0	0	0	0.00%	0
TOTAL UNRESTRICTED ASSETS	81,420,269	82,839,023	(1,418,754)	-1.71%	79,693,658
Restricted Assets	2,533,125	2,516,725	16,400	0.65%	2,490,102
TOTAL ASSETS	\$83,953,394	\$85,355,748	(\$1,402,354)	-1.64%	\$82,183,758

### Project #152093

BFA Attachment B (cont.)

#### Balance Sheet - Liabilities and Net Assets

#### ADIRONDACK HEALTH SARANAC LAKE, NY Seven months ended July 31, 2018

	Current Month 7/31/2015	Prior Month 6/30/2015	TES AND FUND Positive/ (Negative) Variance	Percentage Variance	Prior Year End 12/31/2014
Current Llabilities					
Accounts Payable	\$2,653,384	\$2,838,156	\$184,772	6.51%	
Notes and Loans Payable	0	0	0	0.00%	\$2,391,106
Accrued Payroll	5,631,569	7,277,955	1,646,386	22.62%	0
Accrued Payroll Taxes	0	0	0	0.00%	6,760,081
Accrued Benefits	D	0	ŏ	0.00%	0
Accrued Pension Expense (Current Portion)	0	0	ŏ	0.00%	0
Other Accrued Expanses	1,378,329	1,351,913	(26,416)	-1.95%	0
Patient Refunds Payable	0	0	(20,410)		1,395,656
Property Tax Payable	0	0	ő	0.00%	0
Due to Third Party Pavers	1.643,584	1,601,961	(41,623)	0.00%	ő
Advances From Third Party Payers	1,010,581	1,013,082	2,501	-2.60%	1,578,040
Current Portion of LTD (Bonds/Mortgages)	593,020	542.664		0.25%	1,010,265
Current Portion of LTD (Leases)	115,626	122,958	(50,356)	-9.28%	531,615
Other Current Liabilities	0	0	7,332	5.96%	205,374
Total Current Liabilities	13,026,093	14,748,689	4 700 600	0.00%	
Total Vallent Elabilities	10,020,000	14,140,000	1,722,596	11.68%	13,872,137
ong Term Debt					
Bonds/Mortgages Payable	12,390,417	12,421,752	04.044		
Leases Payable	192,588	209.429	31,335	0.25%	12,683,137
Less Current Portion Of Long Term Debt	708,646	665,622	16,841	8.04%	348,384
Total Long Term Debt (Net of Current)	11,874,359	11,965,559	(43,024)	-6.46%	736,989
total Long Term Debr (Net of Culterity	11,074,300	11,203,008	91,200	0.76%	12,294,532
Other Long Term Liabilities					1002
Deferred Revenue	1.679.964	1,679,929			
Accrued Pension Expense (Net of Current)	1,075,504	1,079,329	(35)	0.00%	1,667,908
Other	ő	0	0	0.00%	007,908
Total Other Long Term Liabilities	1,679,964	1,679,929	O	0.00%	- 0
Total Other Long Term Liabilities	1,073,304	1,013,325	(35)	0.00%	1,667,906
					1001,306
TOTAL LIABILITIES	26,580,416	28,394,177	1,813,761		
		Mail - Constant - Constant	1,013,/01	6.39%	27,834,575
Net Assets:					No. of Concession, Name
Unrestricted Fund Balance	53,277,887	53,327,105	(49,218)		
Temporarily Restricted Fund Balance	0	0	(45,210)	-0.09%	52,462,958
Restricted Fund Balance	1 022,079	1,022,079	2	0.00%	0
Net Revenue/(Expenses)	3 073.012	2,612,387		0.00%	1,022,079
Net Nevellow (Expenses)	5,013,012	2,012,007	N/A	N/A	864.146
TOTAL NET ASSETS	57,372,978	56,961,571	(411,407)	-0.72%	F
				-9.1270	54,349,183
TOTAL LIABILITIES					
AND NET ASSETS	\$83,953,394	\$85,355,748	\$1,402,354	1.64%	50a .
	Street, and a street of the street of the	the second se	The second se	1.04 /0	\$82,183,758

# Hospital Only Statement of Revenue and Expense ADIRONDACK HEALTH SARANAC LAKE, NY

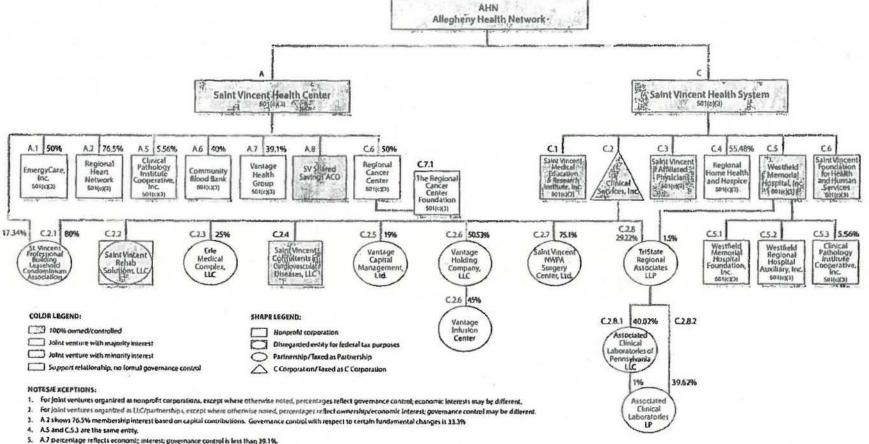
Seven months ended July 31, 2015

	3.0	ONTH TO DATE			YEAR TO DATE	
	Actual	Budgat		Actual	Budget	
	07/31/16	07/31/18	Variance	87/31/16	97/31/15	Vertence
Gross Patient Revenue						
Inpatient Revenue	\$3,557,403	\$4,231,368	(\$673,963)	\$26,110,948	\$27,879,989	(\$1,709,041)
Inpatient Psych	239,438	405,338	(165,*00)	2,310,909	2,670,741	(359,032)
Outpatient Revenue	12,019,606	11,583,558	438,050	76,294,258	78,288,231	6,027
Total Gross Patient Revenue	15,816,447	16,220,280	(403,813)	104.716,115	106,838,961	(2,122,94E)
Deductions From Revenue	-12.3%	-52 76	.*:	-52,3%	-92.8	
Discounts and Allowances	(4.274,968)	(8,487,243)	212,275	(\$4,005,260)	(55,921,002)	1,116,242
Bod Debt Expanse	(368,338)	(218,22B)	(152,110)	(1,957,07,)	(1,513,503)	(443,484)
Prior Year Settlements	(2,660)	0	(2,160)	(2,593)	0	(2,583)
Charity Care	(13.625)	(31.250)	17,625	(100.350)	(213,/50)	118,360
Total Deductions From Revenue	(2,659,501)	(8,734,721)	75,130	(56,865,320)	(57,063,8)	788,525
Net Patient Revenue	7,156,856	7,485,539	(329,683)	47.850,785	49,185,116	(1.334,321)
Other Operating Revenue	133,985	119,455	14,530	1,451,318	836,180	615,138
Total Operating Revenue	7,290,841	7,804,994	(314,163).	49,302,113	50,021,298	(719,183)
Operating Expenses						
Salaries and Wages	3,194,170	3,092,110	(102,000)	22,110,601	21,928,550	(184,051)
Fringe Benefits	535,478	681,783	126,308		4,660,863	398,515
Contract Labor	15,548	4,083	(11,405);	15.893	28,683	12,690
Physiciana Fees	136,493	115,397	(21,096)	794.889	807,773	12,884
Purchased Services	733,611	732,542	(1,069) -	5,136,863	5,127,778	(9,085)
Local Fees	23,417	9,583	(13,834)	70,843	67,083	(3.5.30)
Supply Expense	1,445,366	1 526,885	61,499	9,849,547	10,103,375	253,828
Utilities	87,752	139,058	41,306 1	561,903	1,073,408	211,505
Repairs and Maintenance	20,703	30,137	9,434	250.668	210,501	(40,177)
Insurance Expense	62,428	69,032	6,604	382,973	483,222	100,249
All Other Operating Expenses	205,637	217,643	11,906	1,394,093	1,510,895	118,802
Leases and Rentals	94,864	95.677	813	858,203	669,730	11.527
Depreciation and Amortization	285,916	285,915	0	2,001,411	2,001,411	(1,027
Interest Expense (Non-Gov Providers)			58		240,888	14 0751
	34,326	34,384	128,404	244,783	48,911,660	(4,075)
Yotal Operating Expenses	5,885,726	7,014,130	725,404	48,036,798	46,911,860	874,862
Net Operating Surplus/(Loss)	406,115	590,864	(186,749),	1,286,315	1,109,836	155,675
Non-Operating Revenue:			1			
Contributions	104,449	75,667	28,782		310,667	97,067
Investment Income	28,875	20,000	6,575	229,053	140,000	89,053
Other Non-Operating Revenue/(Expenses)	(66.907)	(7,965)	(58.942)	133,151	(57,345)	190,498
Total Non Operating Rev/(Exp)	64,417	87,702	(23,285)	789,938	393,322	376,615
Total Net Surplus/(Loss)	\$469,632	\$678,668	(\$208,034)	\$2,038,263	\$1,502,958	\$532,295
Change in Unrealized Gains/(Losses) on Investments	164,123	D	164,123	(69,637)	Q	(68,697)
Increase/(Decrease in Unrestricted Net Assets	\$533,865	\$578,668	(\$44,911) .	\$1,966,566	\$1,502,958	\$463,598
FTE's - Worked	476.90	473.82	3.08	483.82	489.09	(6.27)
FTE's - Paid	569.87	568.00	3.87	569.97	566.00	(6.03
FTE's per Adjusted Patient Day - CMI Adjusted	4.04	8.21			4.74	(0.62
Operating Margin	5.56%	7.77%	(1.17)	2.57%	2.22%	0.35%
Total Profit Margin	5.99%	(1970 p.C. 1977)	-2.21%	4.13%	State Strate Strate	105.0097003
EBIDA	6.44% 9.96%	8.92%	-2.48%		3.00%	1.12%
	4 30 2	11.86	2.03.01	7.12%	5.75%	0.47%

## 132127 C Four Seasons Nursing and Rehabilitation Center

No Attachments

#### Saint Vincent Health System



6 C.1 is a Pennsylvania nonstock professional (business) corporation

7. C 4 shows 55.48% membership interest based on capital contributions, Governance control with respect to certain fundamental changes is 33.3%

8. C2.5 owns interests in other entities.

9. C.Z.6 shows 50.53% economic interest. Shown as minonly interest because governance control is only 14.3%. This company holds interests in other entities.

BFA Attachment Project #152099 A

UPDATED 12/03/14

#### Project #152099 BFA Attachment B

#### WESTFIELD MEMORIAL HOSPITAL, INC.

December 31,	2014	2013
Assets		
Current assets:		
Cash	\$ 447,581	\$ 465,109
Accounts receivable, net of estimated uncollectibles		
of \$684,000 and \$508,000	628,364	590,721
Other receivables	593,008	2,020,436
Supplies	219,899	186,293
Prepaid expenses	30,493	175,741
	1,919,345	3,438,300
Property and equipment, net	6,834,346	7,309,160
Assets limited as to use	1,516,327	1,355,390
Interest in net assets of affiliated Foundation	534,310	462,345
	\$ 10,804,328	\$ 12,565,195
Liabilities and Net Assets		
Current liabilities:		
Accounts payable	\$ 467,564	\$ 770,369
Accrued expenses	725,745	348,451
Estimated third party payor settlements	144,124	141,367
	1,337,433	1,260,187
Net assets:		
Unrestricted	8,859,654	10,774,250
Temporarily restricted	510,879	
Permanently restricted	96,362	The second se
	9,466,895	and the second se
	\$ 10,804,328	\$ 12,565,195

WESTFIELD MEMORIAL HOSPITAL, INC.

or the years ended December 31,		2014	2013
Inrestricted net assets:			
Revenue:			
Patient service revenue (net of contractual allowances and discounts)	\$	8,112,555 \$	8,309,963
Less: provision for bad debts	1	(996,304)	(1,309,119)
Net patient service revenue less provision for bad debts		7,116,251	7,000,844
Other revenue		917,351	1,127,151
Total revenue		8,033,602	8,127,995
Expenses:			
Salaries		3,941,805	3,502,617
Employee benefits		790,782	694,831
Purchased services and other		1,503,071	1,472,404
Professional fees		1,340,296	1,822,795
Supplies		1,142,066	1,146,842
Depreciation		899,589	784,835
Loss on disposal of property and equipment	1.000	24,252	
Total expenses		9,641,861	9,424,324
Loss from operations		(1,608,259)	(1,296,329
Other income:			
Investment earnings		23,988	17,205
Miscellaneous		22,741	63,506
Total other income		46,729	80,711
Excess of expenses over revenue		(1,561,530)	(1,215,618
Net assets released from restrictions used for			
purchase of property and equipment		11,395	16,849
Fair value acquisition adjustment for property and equipment .		•	2,870,323
Government grants for property and equipment		481,501	1,273,514
Change in net unrealized gains on investments		181,801	196,911
Net assets contribution (to) from Saint Vincent	-	(1,027,763)	2,748,238
Change in unrestricted net assets	\$	(1,914,596) \$	5,890,217

Project #152099 BFA Attachment C

#### Westfield Memorial Hospital Financials

Working Capital		terim 0/2015	12	Audit 2/31/2014	Audit 12/31/2013
Operating Activities	\$	94,058	\$	182,830	\$ (1,747,477)
Financing Activities Net Assets contributions (to) from	a <sup>tra</sup>		ate		
Saint Vincent		441,031	112 1122	(1,027,763)	2,748,238
Change	\$	535,089	\$	(844,933)	\$ 1,000,761
Net Change in Cash	\$	403,494	\$	(17,528)	\$ 57,569
Change	\$	421,022	\$	(75,097)	

The active parent of Westfield Memorial Hospital, Saint Vincent Health System (Saint Vincent) since 1996, has provided capital contributions to Westfield for ongoing support of its operations. During 2012 and 2013, Westfield and Saint Vincent upgraded their clinical systems to meet the Electronic Health Record (EHR) Incentive Program created by the American Reinvestment and Recovery Act. Saint Vincent provided additional support in the form of upfront capital needed to upgrade the technology and purchase new hardware. During this timeframe, Westfield applied and received approval for Rural Health Grant monies to support the capital expenditure needed to improve its technology. In 2014 Westfield paid Saint Vincent back for this investment which is why the change in net assets shows a substantial increase in contributions during 2013 and then a negative contribution during 2014.

NET ASSETS	6	Interim 6/30/2015	1	Audit 2/31/2014	1	Audit 12/31/2013
Unrestricted	\$	8,785,550	\$	8,859,654	\$	10,774,250
Change in Unrestricted		(74,104)	90 	(1,914,596)		
Temporarily Restricted		521,285	2411	510,879		434,396
Change in Temp Restricted	1	10,406	1 -	76,483		
Permanently Restricted	45	96,362		96,362		96,362
Change in Perm Restricted						
Total Net Assets	\$	9,403,197	\$	9,466,895	\$	11,305,008
Total Change in Net Assets	\$	(63,698)	\$	(1,838,113)		

#### Project #152099 BFA Attachment C (cont.)

#### Westfield Memorial Hospital Financials (cont.)

Besides the ongoing losses at Westfield, the other major change in net assets comes from the contributions to and from Saint Vincent as explained above.

Net Operating Income/(Loss)	6	Interim /30/2015	Audit 12/31/2014	Audit  /12/31/2013
Loss from Operations	\$	(552,699) \$	(1,561,530)	\$ (1,215,618)
Change *Change at Interim is annualiz	ed	456,132	(345,912)	

# Highmark Health Consolidating Balance Sheet December 31, 2014

#### Project #152099 BFA Attachment D

#### (in thousands of dollars)

	Highmark Health and Other	Highmark Inc.	West Penn Allegheny Health System	Jefferson Regional Medical Center	Saint Vincent Health System	Eliminations	Consolidated
Assets							
Cash and cash equivalents	\$ 100,704	\$ 915,871	\$ 66,775	\$ 9,395	\$ 15,873	s -	\$ 1,108,618
Accounts receivable							
Insurance, less allowance for doubtful accounts of \$43,200	-	2,232,097		100 Test			2,232,097
Patient service, less allowance for doubtful accounts of \$92,592	239		177,875	30,108	29,588	(85,160)	152,650
Other	64,544	145,261	57,993	4,442	6,279	(125.673)	152,846
Investments							
Debt securities, available-for-sale at fair value	-	3,224,940		-	•	-	3,224,940
Equity securities, available-for-sale at fair value		945,685				•	945,685
Board designated, restricted and other investments at fair value		-	558,921	104,646	81,079	-	744,646
Investment in subsidiaries and affiliates	5,425,019	218,153	C. COMPTOTICS	19,188	32,246	(5,427,293)	275,581
Other		156,230			•	-	156,230
Reinsurance recoverables		323,119		-	-	•	323,119
Securities lending invested collateral	-	258,899					258,899
Inventory, net	8,352	78,705	27,491	4,317	5,235	•	124,100
Income tax recoverable, net	(4,539)	40,463		-		-	35,924
Deferred income taxes, net	2,693	113,185	(5.941)	(1,858)		್	108,079
Property and equipment, net	189,701	575,679	592,823	153,043	117,599	-	1,628,845
Goodwill and other intangible assets, net	413	730,829	101,882	-		-	833,124
Prepaid pension plan assets		1,750	-				1,750
Other assets	(19,599)	942,304	123,221	28,415	22,775	(550,902)	546,214
Total assets	\$ 5,767,527	\$ 10,903,170	\$ 1,709,308	\$ 351,696	\$ 310,674	\$ (6,189,028)	\$ 12,853,347
Liabilities and Net Assets							
Claims outstanding	s -	\$ 2,442,044	s -	s -	s -	\$ (50,551)	\$ 2,391,493
Uneamed premium revenue		300,490	-			-	300,490
Amounts held for others	· · · · · · · · · · · · · · · · · · ·	488,643			-		488,643
Accrued salaries and benefits	54,203	173.515	66,543	13,560	14,245	-	322,066
Other payables and accrued expenses	77,016	792,652	155,990	23,269	42,673	(130,423)	961,177
Securities lending payable		258,929		-	-	-	258,929
Benefit plan liabilities	-	387,473	249,303	95,297	79,542	-	811,615
Debt	180,643	738,648	1,113,892	105,264	116,191	(550,902)	1,703,736
Other liabilities	1,195	10,521	163,382	25,592	33,401	(29,859)	204,232
Total liabilities	313,057	5,592,915	1,749,110	262,982	286,052	(761,735)	7,442,381
Net Assets			-			(101).007	
Unrestricted	E 474 100	E 240 255	1044 1044	07.000	10.000	10 111 0 000	P
Temporarily restricted	5,171,429	5,310,255	(314, 121)	87,922	16,692	(5,144,252)	5,127,925
Permanently restricted	18,787	3 <b>9</b> 1	14,287	476	4.024	(18,787)	18,787
							264,254
	264,254	-	260,032	316	3,906	(264.254)	204,204
Total net assets	264,254 5,454,470	5,310,255	(39,802)	88,714	24,622	(5,427,293)	5,410,966

# Highmark Health Consolidating Statement of Operations Year Ended December 31, 2014

Project #152099 BFA Attachment D (cont.)

#### (in thousands of dollars)

	1	ghmark Health Id Other		Highmark Inc.	1	Nest Penn Allegheny alth System	R	efferson Regional lical Center		nt Vincent Ith System	Eli	minations	Co	nsolidated
Unrestricted revenue and other support														
Premium revenue	S	•	S	12,815,272	\$	•	S	•	S	-	S	(2,316)	s	12,812,956
Net patient service revenue		2,131		181		1,662,312		259,130		315,691		(593,272)		1,645,992
Vision revenue		•		1,246,978		•		-		¥		-		1,246,978
Management services revenue		•		856,639				•				(5,231)		851,408
Other operating revenue		364,604		49,952		125,088		14,543		18,583		(390,266)		182,504
Net assets released from restriction	-	•				9,560		606	_	1,310		-		11,476
Total unrestricted revenue and other support		366,735		14,968,841		1,796,960		274,279		335,584		(991,085)		16,751,314
Expenses														
Claims incurred				11,168,449						•		(526,829)		10,641,620
Salaries, wages and fringe benefits		336,138		1,621,741		982,361		136,734		160,039		(10,765)		3,226,248
Patient care supplies		2,385				332,977		53,815		56,149				445,326
Depreciation and amortization		3,650		179,732		71,403		20,512		13,489				288,786
Other operating expenses	-	49,541	-	2,121,306	×2.94 m	423,260		87,261	2	99,499		(453,491)		2,327,376
Total operating expenses	8	391,714		15,091,228	_	1,810,001	1	298,322	2	329,176	8 <i>1</i> 0	(991,085)		16,929,356
Operating (loss) gain		(24,979)		(122,387)		(13,041)		(24,043)		6,408		•		(178,042)
Net investment income		325		231,463		23,602		14,065		1,973		(17,649)		253,779
Interest expense		(3,005)		(37,375)		(29,383)		(4,247)		(6,394)		17,649		(62,755)
Net assets acquired through affiliations								•						
Equity losses of subsidiaries		(59,462)		-								59,462		•
Nonoperating (expenses) income		(19)		(1,200)		790		(2,466)		(418)				(3,313)
(Deficit) excess of revenue over expenses before income taxes		(87,140)		70,501		(18,032)		(16,691)	_	1,569		59,462		9,669
Income tax provision (benefit)		1,847		92,751	_	(1,894)	120.00	5		(8)				92,701
(Deficit) excess of revenue over expenses	\$	(88,987)	\$	(22,250)	\$	(16,138)	5	(16,696)	s	1,577	S	59,462	\$	(83,032)

#### Wesfield Memorial Hospital Proforma Balance Sheet

		Audit 2014	(	Current 2015		Year 3 2017
ASSETS		2014		4015		2017
CURRENT ASSETS						
Cash & Investments	\$	447,581	S	685,000	\$	500,000
Accounts Receivable, Net	3	628,364	3	737,000	D.	737,000
Other Receivables		593,008		17,000		52,000
Inventory		219,899		230,000		242,000
Prepaid Expenses		30,493		70,000		78,000
TOTAL CURRENT ASSETS	\$	1,919,345	\$	1,739,000	\$	1,609,000
			-			
Assets Whose Use Is Limited	\$	1,434,786	\$	1,323,000	\$	919,000
Interest in Net assets of Foundations		534,310		534,000		534,000
LONG TERM INVESTMENTS						
Equity Investments		81,541		85,000		95,000
Property, Buildings & Equipment						
Operating Assets Net of Reserve		6,834,346	-	5,910,000		4,072,000
TOTAL ASSETS	\$	10,804,328	S	9,591,000	5	7,229,000
LIABILITIES AND NET ASSETS				.,		
CURRENT LIABILITIES						
Accounts Payable	\$	467,564	\$	1,148,000	S	1,134,000
Accrued salaries and expenses		725,745		393,000		396,000
Estimated Amounts due to third-party payors		144,124		149,000		164,000
Due to Affiliates - Intercompany*		11				
TOTAL CURRENT LIABILITIES	\$	1,337,433	\$	1,690,000	S	1,694,000
NET ASSETS:						
NET ASSETS: Unrestricted	\$	0 950 654	c .	7 776 000	c	4 010 000
Temp and Perm Restricted	3	8,859,654 607,241	Э	7,276,000 625,000	3	4,910,000
TOTAL NET ASSETS	s	the restance of the second sec	-	CODE OF COMPANY AND A CONTRACTOR OF COMPANY	e	625,000
IVIAUNEI ASSEIS	3	9,466,895		7,901,000	3	5,535,000
TOTAL LIABILITIES AND NET ASSETS	<u>\$</u>	10,804,328	\$	9,591,000	\$	7,229,000

Major Assumptions:

Short term cash to stay flat over period. See Pro forma Cash Flow for more details.

Days in AR remain flat at 36

Other current assets, accounts payable, accrued salaries and expense changes based on inflation, Anticipated \$50,000 in routine capital purchases each period.

Debt - not current debt and do not anticipate obtaining debt during the projection period

# PROPOSED

Montefiore HEALTH SYSTEM, INC.

42

Montefiore Medicine Academic Health System, Inc. ("Montefiore Medicine")

> Montefiore Health System, Inc. ("MHS") Article 28

The Winifro		Monteflore North Ambutatory Care Center, Inc. (dba)	Montefiore	Monteflore New Rochelle	Monteflore Mount Vernon	Schaffer Extended Care	Monteflore	Montefiore MV	Montefiore	Montellore	Montefiore		The Nyack Hospital (dbs) Monteflore	White Plains Hospital Medical Center
Burke Rehabilitati Hospitat (proposed	(Article 28)	Wakefield Ambulatory Care Center (Article 28)	HMO, LLC ("MHMO")	Hospital (Article 28)	Hospital (Article 28)	Center (Article 28)	in interinger, en		Holdings, LLC (Reat Estate)	LLC	Inc.	Inc.	Nyack Hospita (Article 28)	("WPH") (Article 28)

# Montefiore Health System, Inc.

# Consolidated Statements of Financial Position

		STARTSCHEEP 1	nher 3	100000000000000000000000000000000000000
		2014	-	2013
Assets		(In Th	ousana	15)
Assets Current assets:				
Cash and cash equivalents	S	77,561	s	65.262
	3	821,993	3	922,188
Marketable and other securities		64.291		54,072
Assets limited as to use, current portion		04,671		54,072
Receivables for patient care, less allowances for doubtful accounts		240.050		185,394
(2014 - \$25,985; 2013 - \$16,835)				
Other receivables		74,848		70,203
Estimated insurance claims receivable, current portion		68,235		70.827
Other current assets		55,663		35,335
Total current assets		1,402,641		1,403,281
Assets limited as to use:				
Sinking funds		78,501		76,070
Employee deferred compensation plan		27,362		22,087
Marketable and other securities - designated		179,256		176,021
Malpractice insurance programs		7,068	144	
Total non-current assets limited as to use		292,187		274,178
Marketable securities held as collateral		4,586		4,500
Property, buildings and equipment, net		1,230,348		995,484
Estimated insurance claims receivable, net of current portion		386,660		401.354
Deferred financing costs and other non-current assets		270,218		180,877
Total assets	\$	3,586,640	e	3,259,674
		3,300,040	-	5,257,014
Liabilities and net assets				
Current liabilities:	1942			10000
Trade accounts payable	\$	148,578	S	98,049
Other payables and accrued expenses		130,135	Ľ	140,689
Accrued salaries, wages and related items		286,254		237,097
Malpractice insurance premiums payable, current portion		75,910		71,215
Estimated insurance claims liabilities, current portion		68,235		70,827
Long-term debt, current portion	-	59,994		45,851
Total current liabilities		769,106		663,728
Long-term debt, net of current portion		750,960		592,672
Non-current defined benefit and postretirement health plan and insurance liabilities		325,594		239,135
Employee deferred compensation		27,362		22,087
Estimated insurance claims liabilities, net of current portion		386,660		401.354
Other non-current liabilities		383,129	L.	435,246
Total liabilities	S. Thereit	2,642,811		2.354,222
Commitments and contingencies	53 <b></b>			
Net assets:				
Unrestricted		823,682		805.204
Temporarily restricted		77,283		74,898
Permanently restricted		42,864		25,350
Total net assets		943,829		905.452
Total liabilities and net assets	S	3.586.640	¢.	3.259.674
TOTAL HAUTHING AND HELASSES	9	2,200,040	2	J.2.J.7.014

## Project #152116 BFA Attachment B (cont.)

# Montefiore Health System, Inc.

# Consolidated Statements of Operations

		Year Ended 2014	Dec	ember 31 2013
	10000	(In Tho	isar	nds)
Operating revenue				F #1747
Net patient service revenue	S	3,573,021	\$	3,138,705
Grants and contracts		122,925		94,978
Contributions		6,037		5,361
Other revenue		135,686		145,913
Total operating revenue		3,837,669		3,384,957
Operating expenses				
Salaries and wages		1,832,723		1,530,791
Employee benefits		546,724		466,594
Supplies and other expenses		1,280,183		1,127,320
Depreciation and amortization		134,967		120,514
Interest		28,472		27,210
Total operating expenses	7	3,823,069		3,272,429
Income from operations before certain items		14,600		112,528
Net realized and changes in unrealized gains				
on marketable and other securities		20,869		76,810
Contribution received in the acquisition of		1		
Nyack Hospital and Subsidiaries		33,035		
Malpractice insurance program adjustments associated				
with investment earnings shortfall		(9,424)		
Income from operations	Same and	59,080		189,338
Change in defined benefit pension and other postretirement				
plan liabilities to be recognized in future periods		(40,760)		22,540
Net assets released from restrictions used for purchases of				vice-market provide a second
property, buildings, and equipment		158		798
Increase in unrestricted net assets	\$	18,478	\$	212,676

#### MONTEFIORE HEALTH SYSTEM, INC. - CONSOLIDATED DIVISIONAL STATEMENTS OF OPERATIONS/CONTRIBUTION FOR THE SEVEN MONTHS ENDED JULY 31, 2015 (Dollars in Thousands)

	(Unaudited)
Revenue	
Inpatient	\$ 1,318,073
Outpatient	860,954
Premium Revenue	357,946
Net Patient Service Revenue	2,536,973
Other Operating Revenue	
Grants and Contracts	49,579
Contributions	3,058
Other	90,864
Total Other Operating Revenue	143,501
Total Operating Revenue	2,680,474
Operating Expenses	
Salaries And Wages	1,274,024
Contractual Personnel	21,867
Employee Benefits	385,282
Supplies And Other Expenses	896,543
Depreciation & Amortization	99,381
Interest	25,528
Total Operating Expenses	2,702,625
(Loss) From Operations Before Items Below	(22,151)
Investment Income	6,959
(Loss) From Operations Before Special NYS Funding	(15,192)
Special NYS Funding	17,87 <mark>1</mark>
Income From Operations	2,679
Realized Gain on Marketable and Other Securities	6,020
Unrealized Gain on Marketable and Other Securities	16,561
Net Realized and Unrealized Gains	22,581
Net assets released from restriction for PBE	310
Malpractice insurance program adjustments	9,424
Net income before contribution received in the acquisition of White Plains Hospital and Subsidiaries	34,994
Contribution received in the acquisition of White Plains Hospital and Subsidiaries	83,7 <del>5</del> 0
Net Income	\$ I18,744
	Puer line and a second s

1

#### MONTEFIORE HEALTH SYSTEM, INC.

#### CONSOLIDATED STATEMENTS OF FINANCIAL POSITION

	(Unauduted) July 31 2015	December 31 2014		(Unaudited) July 31 2015	December 31 2014
	(In Th	onsands)		(In Tho	usands)
Assets			Liabilities and net assets		
Current assets			Current habilities		
Cash and cash equivalents	\$ 68,724	\$ 77,561	Trade accounts payable	\$ 162,378	\$ 148,578
Assets limited as to use - marketable securities	75,276	64,291	Other payables and accrued expenses	105,071	130,135
Receivables for patient care less			Accrued salaries, wages and related items	336,417	286,253
allowances for doubtful accounts	320,165	240,050	Current malpractice insurance premiums payable	78,129	75,911
Other receivables	107,293	74,848	Estimated insurance claims liabilities	71,167	68,235
Marketable and other securities, at market	697,283	821,993	Current portion of long-term debt	74,622	59,994
Estimated insurance claims receivable	71,167	68,235	— The The Control of Con		
Other current assets	61_794	55,663			
Total current assets	1.401.702	1,402,641	Total current habilities	827.784	769.106
Assets limited as to use					
Marketable and other securities			Long-term debt, less current portion	798.119	750,960
Sinking funds	79.881	78,501	Non-current defined benefit and postreturement		
Employee deferred compensation plan	34,959	27,362	health plan and insurance liabilities	357,418	325,594
Marketable and other securities externally designated	252,390	179,256	Estimated insurance claims liabilities - non current	422,119	386,660
Malpractice insurance programs	-	7,068	Employee deferred compensation	34,959	27,362
			Other non-current habilities	432,427	383,129
Total assets limited as to use	367,230	292,187		2,045,042	1,873,705
Estimated insurance claims receivable - non current	403,904	386,660			
Marketable securities held as collateral	4,522	4,586	Net assets		
			Unrestricted	942,425	823,681
Property, buildings and equipment at cost, net	1,508,157	1,230,348	Temporarily restricted	87,583	77,283
		in the second	Permanently restricted	46.647	42.804
Deferred financing costs and other	-	*	Total net assets	1,076,655	943.828
non-current assets	263,966	270,217			
Total assets	\$ 3,949,481	\$ 3.586.639	Total liabilities and net assets	\$ 3,949,481	\$ 3.586.639

#### Project #152116 BFA Attachment D

## THE WINIFRED MASTERSON BURKE REHABILITATION HOSPITAL AND SUBSIDIARIES Consolidated Statements of Financial Position

As of December 31, 2014 and 2013

ASSETS	-	2014			2013
CURRENT ASSETS					
Cash and cash equivalents	\$	18,471	.300	\$	17,528,815
Short-term investments	0.50		264		760,261
Assets whose use is limited required for current liabilities			678		764,775
Accounts receivable for services to patients - less allowance for uncollectible		1.11.11.11.11	an share		1
accounts of \$1,165,000 in 2014 and \$1,163,000 in 2013		8,662	.540		7,725,841
Estimated amounts due from third party payors-net			-		2,746,835
Prepaid expenses		1,601	,321		1,627,245
Inventory of supplies		54	,542.		509,062
Other receivables		3,778	,917		2,823,747
Total current assets	-	34,02	,562		34,486,581
Assets whose use is limited					
Foundation funds		93,85	.367		97,005,718
Trusteed funds		26,24			25,411,971
Self-insurance trust		2,61			2,544,780
Restricted use cash			.678		217,775
Depreciation fund			,776		31,776
Donor-restricted long-term investments		2,86			2,986,897
	3	125,82		1000	128,198,917
Less: assets whose use is limited required for current liabilities			,678)		(764.775)
		125,01	,756		127,434,142
Deferred financings costs, net		8	,924		95,514
Interest rate cap			249		39,155
Property, plant and equipment, net	14/12	31,39			33,326,056
Total assets	\$	190,53	,334	\$	195,381,448
LIABILITIES AND NET ASSETS	2000				
CURRENT LIABILITIES					
Accounts payable	S	211	3,507	\$	3,494,949
Accrued expenses	*	UNID ALC: N	3,239		3,343,191
Current portion of long-term debt		CONTRACTOR OF A	7,718		583,382
Estimated self-insurance liabilities		2000	5.000		547,000
Estimated amounts due to third-party payors - net			4,360		-
Refundable advances			9,915		1,851,692
Accrued retirement benefits		-24010735-1	8,223		1,803,045
Total current liabilities		13,06	And a state of the		11,623,259
Long-term debt, net of current portion			2,000		6,429,717
Estimated self-insurance liabilities, net of current portion			2,640		2,569,456
Accrued retirement benefits		57.37			28,828,756
		78,80	Construction of the state of th	-	49,451,188
Total liabilities		70,00	ل ٣٠٠	3 and	47,451,100
NET ASSETS		020201020	1.1.1.1.1.1.1.1.1.1.1.1.1.1.1.1.1.1.1.		
Unrestricted		108,31			142,492,002
Temporarily restricted			2,961		2,650,673
Permanently restricted			7,585	2	787,585
Total net assets		111,72		_	145,930,260
Total liabilities and net assets	\$	190,53	0,334	\$	195,381,448

#### Project #152116 BFA Attachment D (cont.)

# THE WINIFRED MASTERSON BURKE REHABILITATION HOSPITAL AND SUBSIDIARIES Consolidated Statements of Operations For the years ended December 31, 2014 and 2013

	2014	2013
UNRESTRICTED NET ASSETS		
REVENUES		
Net patient service revenue	\$ 61, 26,173	\$ 63,332,678
Grant revenue	9,378,985	8,495,706
Other revenue	5,701,698	5,518,598
Medicare technology stimulus revenue	1,314,327	1,723,232
Net assets released from restrictions - operations	98,042	262,311
Total revenues	77 <mark>,</mark> 919,225	79,332,525
EXPENSES		
Salaries and wages	47,508,424	45,923,663
Supplies and expenses	18,819,060	19,898,545
Employee benefits	14,050,613	16,547,397
Depreciation and amortization	5,351,832	5,288,659
Provision for bad debts	203,418	268,465
Interest	170,421	192,854
Total expenses	86,203,768	88,119,583
Loss from operations	(8 <mark>,2</mark> 84,543)	(8,787,058)
NONOPERATING GAINS AND (LOSSES), NET		
Contributions	523,132	838,170
Change in fair value of interest rate cap	(30,906)	15,340
Unrestricted income on investments	1 824,559	2,469,820
Realized gains on investments - net	3 863,183	5,829,368
Change in unrealized gains and losses on trading securities	<u>(3,143,844</u> )	10,731,259
Nonoperating income net	3 136,124	19,883,957
(Deficiency in) excess of revenue and gains over expenses and losses	(5 <mark>,</mark> 148,419)	11,096,899
OTHER CHANGES IN UNRESTRICTED NET ASSETS		
Net assets released from restrictions - capital acquisition	653,050	700,124
Other accrued retirement benefits adjustment	(29,678,088)	17,456,731
(Decrease) increase in unrestricted net assets	<u>\$ (34,173,457)</u>	\$ 29,253,754

#### Project #152116 BFA Attachment E

#### WINIFRED MASTERSON BURKE REHABILITATION HOSPITAL STATEMENT OF FINANCIAL POSITION JULY 31, 2015 AND 2014

ASSETS		2015		-	2014
CURRENT ASSETS:					
Cash	5	8,257,360	s '	11	496, 395
Lasa Investments		295,510		100	181,017
Assers Whose Use Is Limited and					The second second second
Required For Current Liabilities		132,523			127,054
Accounts Receivable For Services To	2				
Patients, Less Allowance For					
Uncollectible Accounts Of					
\$ 1,100,298 In 2015 and					1
\$ 1,206,935 In 2014		9,363,197			,450,879
Due From Affiliated Organizations		778,144		1	,424,582
Other Receivable		1,042,100		1	,508,675
Inventory Of Supplies		573,727			527,648
Prepaid Expenses		1,634,862		1	,827,427
Frepara Expenses					
Fotal Current Assets		22,077,423	1.00000000-00-0-0	2	, 543, 677
ASSETS WHOSE USE IS LIMITED:			and the second s		
Trusteed Funds		26.369,320		2	, 246. 788
Self Insurance Trust Fund		2,207,061			, 589, 064
Restricted Use Cash		212,678			217,775
Depreciation Fund		31,776			-
Donor-Restricted Long Term Investments		2,889,243			3,071,642
Less Assets Whose Use Is Limited					
and Required For Current Liabilities		(132, 523)			(127,054
and reduited for corrent provincies					
Total Assets Whose Use is Limited		31,577,555		10	1,998,215
					1.103.643
PROPERTY, PLANT & EQUIPMENT - NET	-	19,812,713			
CONSTRUCTION IN PROGRESS		1,824,389			1,215,464
TOTAL ASSETS	ş	75,292,080	ş	ε	0,860,999
	*13 18 -	12 12 12 12 12 12 12 12 12 12 12 12 12 1	III III III 20	10.00	one are the one off one of the ex-

#### Project #152116 BFA Attachmert E (cont.)

#### WINIFRED MASTERSON BURKE REHABILITATION HOSPITAL STATEMENT OF FINANCIAL POSITION JULY 31, 2015 AND 2014

LIABILITIES AND NET ASSETS	2015	2014
CURRENT LIABILITIES:		1.0000000000000000000000000000000000000
Accounts Payable Accrued Salaries, Wages & Other Expenses Accrued Interest Payable	\$ 1,227,262 5 2,774,862 5,549	1,186,958 2,704,079 `7,354
Estimated Amounts Payable To Third Party Payors, Net Current Portion Of Bonds Payable	454,722 126,974	2,532,104 119,700
Total Current Llabilities	4,589,369	6,550,195
SELF-INSURANCE CLAIN RESERVE	2,965,742	3, 321, 758
ACCRUED PENSION AND OTHER POST- RETIREMENT BENEFIT LIABILITIES	59,977,708	29, 343, 290
LONG TERM LEASE PAYABLE	620,089	870,345
Total Liabilities	68,152,908	40,085,588
NET ASSETS:		
Unrestricted Temporarily Restricted Permanently Restricted	3,607,769 2,743,818 787,585	37,392,235 2,595,591 787,585
Total Net Assets	7,139,172	40,775,411
TOTAL LIABILITIES AND NET ASSETS	\$ 75,292,080 5	80,860,999

# Project #152116 BFA Attachment E (cont.)

#### THE WINIFRED MASTERSON BURKE REHABILITATION HOSPITAL STATEMENT OF OPERATIONS FOR THE SEVEN MONTHS ENDING JULY 31, 2015 AND 2014

Revenue:	2015		2014
Net Patient Service Revenue	\$ 35,989,656	ş	36,173,936
Other Revenue	4,703,693		4,700,583
Restricted Net Assets Released - Operations	223,103		336, 690
Total Revenue	40,996,452		41,211,209
Expenses:	Contraction of the second s		
Salaries and Wages	24,379,346	× .	23,921,599
Supplies and Expenses	8,380,504		8,391,644
Employee Benefits	9,628,994		7,590,532
Interest	28,346		36,629
Depreciation and Amortization	2,188,912		2,344,149
Total Expenses	44,606,202		42,284,553
Income / (Loss) From Operations	(3,609,750)	-	(1,073,344
Nonoperating Gains and (Losses):			
Nonoperating Gains and (Losses): Contributions Unrestricted Interest Income Unrestricted Income On Trusteed	138,846 41,320		64,902
Nonoperating Gains and (Losses): Contributions Unrestricted Interest Income Unrestricted Income On Trusteed Fund Investments			64,902
Nonoperating Gains and (Losses): Contributions Unrestricted Interest Income Unrestricted Income On Trusteed Fund Investments Gain / (Loss) On Sale Of Trusteed Fund Investments	41, 320		64,902 191,154
Nonoperating Gains and (Losses): Contributions Unrestricted Interest Income Unrestricted Income On Trusteed Fund Investments Gain / (Loss) On Sale Of Trusteed	41,320 257,689		64,902 191,154 1,188,958
Nonoperating Gains and (Losses): Contributions Unrestricted Interest Income Unrestricted Income On Trusteed Fund Investments Gain / (Loss) On Sale Of Gain / (Loss) On Sale Of	41,320 257,689 736,706		64,902 191,154 1,188,958 78,978 (611,171
Nonoperating Gains and (Losses): Contributions Unrestricted Interest Income Unrestricted Income On Trusteed Fund Investments Gain / (Loss) On Sale Of Trusteed Fund Investments Gain / (Loss) On Sale Of Unrestricted Investments	41,320 257,689 736,706 78,619	,	64,902 191,154 1,188,958 78,978 (611,171
Nonoperating Gains and (Losses): Contributions Unrestricted Interest Income Unrestricted Income On Trusteed Fund Investments Gain / (Loss) On Sale Of Trusteed Fund Investments Gain / (Loss) On Sale Of Unrestricted Investments Unreatricted Gain / (Loss) - Trusteed Fund	41, 320 257, 689 736, 706 78, 619 (735, 452	,	64,902 191,154 1,188,958 78,978 (611,171 (76,313
Nonoperating Gains and (Losses): Contributions Unrestricted Interest Income Unrestricted Income On Trusteed Fund Investments Gain / (Loss) On Sale Of Trusteed Fund Investments Gain / (Loss) On Sale Of Unrestricted Investments Unrealized Gain / (Loss) - Trusteed Fund Unrealized Gain / (Loss) - Unrestricted	41,320 257,689 736,706 78,619 (735,452 (112,768	,	64,902 191,154 1,188,958 78,978 (611,171 (76,313
Nonoperating Gains and (Losses): Contributions Unrestricted Interest Income Unrestricted Income On Trusteed Fund Investments Gain / (Loss) On Sale Of Trusteed Fund Investments Gain / (Loss) On Sale Of Unrestricted Investments Unrestricted Investments Unrealized Gain / (Loss) - Trusteed Fund Unrealized Gain / (Loss) - Unrestricted Total Nonoperating Gains / (Losses)	41,320 257,689 736,706 78,619 (735,452 (112,768	}	43,456 64,902 191,154 1,108,958 78,978 (611,171 (76,313 879,964

#### Project #151227 BFA Attachment A

#### SURGICARE OF MANHATTAN, L.L.C. BALANCE SHEETS DECEMBER 31; 2014 AND 2013

#### ABSETS

		2014	-	2013
CURRENT ASSETS				
Caish	\$	523.821	\$	1,036,987
Accounts Receivable, Net of Contractual Allowances	*		*	
of \$29,348,149 and \$38,383,319 in 2014 and 2013, respectively		5,693,053		3,098,144
Due from Related Parties		187,718		58,857
Prepaid Expenses	attituting-stars	201,341		131,583
Total Current Assets		8,605,933		4,823,531
PROPERTY AND EQUIPMENT				
Property and Equipment, Net of Accumulated Depreciation of \$3,851,870 and \$3,162,701 in 2014 and 2013, respectively		3,852,672		4,488,254
OTHER ASSETS				
Goodwill		6,082,755		6,082,755
Intangible Asset, Net		23,433		31,862
Deposita		155,352		155,352
- operate		108,302		100,302
Total Other Assets		6,261,540		6,269,969
TOTAL ASSETS	\$	16,720,145	\$	15,079,754

#### SURGICARE OF MANHATTAN, L.L.C. BALANCE SHEETS DECEMBER 31, 2014 AND 2013

#### LIABILITIES AND MEMBERS' EQUITY

	2014		-	2013	
CURRENT LIABILITIES Current Portion of Long-term Debt Due to Related Parties	\$	1,252,164 142,010	\$	1,175,475 23,440	
Due to Member Accounts Payable Accrued Expenses		333,168 292,366 317,633	-	152,188 347,775 141,371	
Total Current Liabilities		2,337,341		1,840,229	
LONG-TERM LIABILITY Long-term Debt, Net of Current Portion		3,602,282		4,753,451	
TOTAL LIABILITIES		5,839,623		6,593,680	
MEMBERS' EQUITY Members' Equity		10,880,522		8,486,074	
TOTAL LIABILITIES AND MEMBERS' EQUITY	\$	16,720,145	\$	15,079,754	

#### SURGICARE OF MANHATTAN, L.L.C. STATEMENTS OF INCOME AND MEMBERS' EQUITY FOR THE YEARS ENDED DECEMBER 31, 2014 AND 2019

	2014	2013
OPERATING REVENUE Patient Service Revenue, Net of Contractual Allowances of \$74,695,218 and \$73,626,904 in 2014 and 2013, respectively Provision for Bad Dobts	\$ 21,621,084 (51,494)	\$ 20,981,551
Total Operating Revenue, Net	21,589,570	20,981,551
OPERATING EXPENSES General and Administrative	11,843,528	11,798,407
OPERATING INCOME	9,728,044	9,183,144
OTHER EXPENSES Other Expense Interest Expense	(344,250)	(137,867) (416,811)
Total Other Expenses	(344,250)	(554,278)
INCOME BEFORE PROVISION FOR INCOME TAXES	9,381,794	8,628,868
PROVISION FOR INCOME TAXES	328,347	391,731
NET INCOME	9,055,447	8,237,135
MEMBERS' EQUITY AT BEGINNING OF YEAR	8,486,074	9,377,610
CAPITAL CONTRIBUTIONS	682,550	248,168
DISTRIBUTIONS	(7,323,540)	(9,377,839)
MEMBERS' EQUITY AT END OF YEAR	\$ 10,880,522	\$ 8,488,074

### SURGICARE OF MANHATTAN, LLC BALANCE SHEET MAY 31, 2015 AND APRIL 30, 2015

ASSETS		May 2015		April 2015
Current Assets:				
Cash	S	507,532	\$	432,930
Accounts Receivable (net)		5,130,274		5,493,224
Due from SOM Physicians				-
Prepaid Expenses		278,421		222,124
Security Deposits		140,917		140,917
Total Current Assets		6,057,144		6,289,195
Fixed Assets:				
Leasehold Improvements		4,255,273		4,255,273
Medical Equipment		3,162,974		3,162,974
Office Equipment		189,128		189,128
Furniture & Fixtures		123,994		123,994
Closing costs				•
		7,731,369		7,731,369
Less: Accumulated Depreciation		(4,142,483)		(4,084,260)
Net Fixed Assets		3,588,886		3,647,109
Other Assets:				
Non-Compete Covenant				
Software		42,145		
Goodwill		6,082,755		6,124,900
Goodwill		6,124,900	Granut 197	6,124,900
Less: Accumulated Amortization		(22,224)		(21,522)
Less: Accumulated Amortization		6,102,676		6,103,378
		0,102,070		0,100,070
TOTAL ASSETS	\$	15,748,706	\$	16,039,682
LIABILITIES AND MEMBERS' EQUITY				
Current Liabilities:				
Accounts Payable	\$	280,329	S	339,808
Accrued Expenses		287,548		591,586
Accrued Payroll		59,123		37,641
Accrued Medical Supplies				
Deposit Prospective Members				
Accrued Interest		-		
VNB-LOC				
Current Portion LTD		1,284,760		1,278,103
Total Current Liabilities		1,911,760		2,247,138
Long-term Liabilities;				
N/P · VNB		4,241,916		4,345.659
Less: Current Portion LTD		(1,284,760)		(1,278,103)
Total Long-term Liabilities		3,290,324		3,067,556
TOTAL LIABILITIES		5,202,084		5,314,694
Members' Equity:				
Capital - Members'		8,239,523		8,639,523
· · · · · · · · · · · · · · · · · · ·		2,307,099		2,085,465
Net Income /(Loss) Total Members' Equity		10,546,622		10,724,988
TOTAL LIABILITIES AND MEMBERS' EQUITY	5	15,748,706	S	16,039,682

#### Project #151227 BFA Attachment B (cont.)

.

#### SURGICARE OF MANHATTAN, LLC STATEMENT OF INCOME May 31, 2015

	MONTH	Second	May 31, 2015	and the second s	YEAR TO DATE	E State
ACTUAL	% DF	% OF		ACTUAL	% OF	%OF
Y 2015	REVENUE	EIPENSES		FY 2015	REVENUE	EXPENSES
			REVENUE			
7,230,266	549%	i 1	GROSS PATIENT REVENUE	39,414,879	522%	
(4,626)	D%		PATIENT REFUNDS	(56,052)	-1%	
(5,909,296)	-44.9%		ESTIMATED CONTRACTUAL ALLOWANCE WRITE OFFS MEDICAL RECORD / MISCELLANEOUS INCOME	(31,812,056)	-421%	
1,362	0.1%		TOTAL PATIENT REVENUE	6,364	100%	
	1007					
			OPERATING EXPENSES			
190,229	14.4%	17.4%	FACILITY STAFF- SALARIES	878,779	11.6%	16.8
13,308	1.0%		PAYROLL TAXES	89,508	1.2%	1.7
			INSURANCE			
(2,312)	-0.2%	-0.2%	HEALTH	32,786	0.4%	0,0
7,354	0.6%	0.7%	LIABILITY / GENERAL	36,147	0.5%	0.3
10,000	0.8%		MALPRACTICE	82,500	1.156	1.0
324,426	24 6%		MEDICAL SUPPLIES	1,254,803	16 6%	23.
3,103	0.2%		EQUIPMENT RENTAL	16,059	0 2%	0.3
37,118	2.8%		REPAIRS AND MAINTENANCE	169,458	2 2%	3.1
115,633	8.8%		MANAGEMENT FEES	578,157 166,048	2.2%	3.1
6,320	0.5%		PRDFESSIONAL FEES	29,570	0.4%	0.0
103,125	7.8%		PHYSICIAN OFFICE EXPENSE	520,833	6.9%	9.
5,553	0.4%	1	COMPUTER EXPENSE	30,330	0.4%	0.
1,000	0.1%		LAUNDRY	6,825	0.2%	0.
14,287	1.1%		CLEANING	70,755	0.9%	1.
1,083	0.3%		TRANSCRIPTION SERVICE	25,144	0.3%	0.
2,050	0.2%	0.2%	LICENSES AND FEES	4,650	0.1%	0.
11,683	0.9%	1.1%	OFFICE SUPPLIES	30,740	0.4%	0.1
854	0.1%	1. 102.0 GB	POSTAGE	3,385	0.0%	D.
	0.0%		DUES & SUBSCRIFTIONS	5,935	0.1%	0
1	0.0%		CONTINUING EDUCATION	1 1	0.0%	0.0
(536)	0.0%		TRANSPORTATION TRAVEL & MEALS	4,589	0.1%	0.
1550	0.0%	1 1 1 1 1 1 1 1 1 1 1 1 1 1 1 1 1 1 1	ADVERTISING & PROMOTIONS	43,288	0.5%	0.1
3,549	0.3%		BANK SERVICE CHARGES	18,864	0.2%	0.4
70,803	5.4%		RENT	354,017	4.7%	6.1
14,017	1 1%	1.3%	PROPERTY TAXES	70,086	0.9%	1.
9,262	0.7%	0.8%	UTIUTIES	55,695	0.7%	1.
2,134	. 0.2%	0.2%	TELEPHONE	10,224	0.1%	0.
2,089	0.2%	0.2%	WASTE DISPOSAL	9,520	0.1%	0.3
973,934	73.99	89%	TOTAL OPERATING EXPENSES	4,596,703	60.9%	98
343,772	26 13		OPERATING INCOME	2,956,433	39.1%	
			OTHER INCOME (EXPENSES)			
	0.0%	0%	INTEREST INCOME		0.0%	
(58,925)	-4.59	5.4%	DEPRECIATION / AMORTIZATION EXPENSE	(294,625)	-3.9%	
(22,705)	-1.79		INTEREST EXPENSE	(120,096)	-1.6%	
-	0.0%		OTHER EXPENSE	· · ·	0.0%	
(40,509)	(0)		PARTNERSHIP / TAXES	(234,613)	-3.1%	
(122,139)	-9,39	s 100%	TOTAL OTHER INCOME (EXPENSES )	(649,334)	-8.6%	10
221,633	16.8%		NET INCOME (LOSS)	2,307,099	30.5%	
343,772	20.07		EBITDA	2,956,433	20.57	
			NUMBER OF CASES	1,471		
301			GROSS REVENUE / CASE	\$ 26,795		
24,021						
24,021 4,378			NET REVENUE / CASE	5 5,135		
24,021 4,378 15.2%			NET REVENUE / CASE NET REVENUE AS % OF GROSS CHARGES	19.2%		
24,021 4,378 18.2% 624			NET REVENUE / CASE NET REVENUE AS % OF GROSS CHARGES SALARY & BENEFITS / CASE	19.2% \$ 620		
24,021 4,378 18.2% 524 1,078			NET REVENUE / CASE NET REVENUE AS % OF GROSS CHARGES SALARY & BENEFITS / CASE MEDICAL SUPPLIES / CASE	19.2% \$ 620 \$ 853		ν.
24,021 4,378 15.2% 524			NET REVENUE / CASE NET REVENUE AS % OF GROSS CHARGES SALARY & BENEFITS / CASE	19.2% \$ 620		8

Member

First Name

Last Name

The Rye Ambulatory Surgery Center, LLC

127 Individual Members, with each 1/127 membership interest

Last Name	First Name	Member Year	Last Name	First Name	Member Year
Abbattista	Maria	2010	Gabelman	Gary	2015
Ainsworth	Diane	2010	Ganem	Amanda	2015
Andrus	Stephen	2010	Garcen	Dawn	2015
Angello	Thomas	2015	Geller	Gennifer	2015
Armbruster	Robert	2015	George	Sandy	2010
Berger	Jack	2010	Gharekhan	Mandira	2010
Berman	Jeffrey	2010	Grano	Vanessa	2010
Biggs	Grace	2015	Grasa	Gabriel	2015
Blair	Bryan	2015	Greenberg	Steven	2010
Boczko	Judd	2015	Gretz	Herbert	2015
Bookbinder	Michael	2015	Gundy	Edward	2010
Calayag	Patricia	2015	Halprin	Jessica	2015
Campanella	Jerry	2010	Harrington	Tara	2015
Carolan	Stephen	2010	Hart	Douglas	2015
Ceccarelli	Silvio	2010	Herzog	David	2010
Chamy	Caleb	2010	Hirsch	Jordan	2015
Close	Patricia	2010	Hurwitz	Diana	2010
Comninellis	Aris	2010	Jaffe	Alan	2010
Contillo	Michael	2015	Johnson	Jenifer	2015
Coven	Barbara	2010	Josephson	Lynn	2015
Cushner	Michael	2010	Kalyan-Masih	Arun	2015
Cziner	David	2010	Kaplan	Morrie	2010
Daly	Virginia	2010	Kolbovsky	losif	2010
Dasgupta	Ranjan	2010	Korosi	Anthony	2010
Decker	Andrew	2015	Kraftowitz	Lawrence	2010
Dennett	Ronald	2010	Krakovitz	Evan	2010
DiCosmo	Bruno	2010	Krauss	Erika	2015
Doyle	James	2010	Kubersky	Steven	2010
Dunne	Juliann	2015	Landis	Jill	2015
Ehrlich	James	2015	Legatt	Elizabeth	2010
Ettenson	John	2010	Levat	Jay	2010
Feldman	Stuart	2010	Lupin	Jay	2015
Feuer	Barry	2015	Lurie	Preston	2015
Finegold	Jonathan	2015	Macbeth	Laura	2010
Finerman	Wilmore	2010	Martimucci	William	2010
Fink	Steven	2010	Mattern	Christopher	2015
Fishbach	Mitchel	2015	Mechanic	laura	2015
Forni	Arthur	2010	Meixler	Steven	2010
Fou-Cockburn	Adora-Ann	2015	Mercando	Anthony	2015
Francella	Andrew	2010	Meyer	Jennifer	2015
Friend	Todd	2010	Misciagna	Sean	2015

Last Name	First Name	Member Year
Morel	Richard	2015
Moshman	Eliot	2010
Nasuti	Joseph	2015
Natarajan	Sam	2010
Newman	Barney	2010
Oh Young	Don	2010
Paglia	Joseph	2010
Piccorelli	George	2010
Proskin	Wendy	2010
Rie	Jonathan	2010
Rieckhoff	Monica	2015
Rieger	Alicia	2015
Rothbart	Gary	2010
Saltzman-Gabelman	Lor	2010
Sanchez-levi	Ruth	2015
Scheinthal	Deborah	2015
Schwartz	Simeon	2010
Schwartz	Kenneth	2010
Schwarz	Cordelia	2015
Seligman-Haas	Susan	2015
Sessa	Vito	2015
Sharma	Seema	2015
Sharma	Nitya	2010
Sharpe	Arleen	2015
Shen	Katherine	2015
Sherling	Bruce	2010
Shuker	Jason	2015
Silver	Michael	2010
Stein	Randy	2010
Stevens	Mitchell	2010
Suzman	Michael	2010
Thompson	Carolyn	2010
Tindei-Kahn	Lori	2010
Urzi	John	2015
Wachs	Jane	2015
Waldman	Joshua	2015
Walker	Erin	2010
Weiser	Kenneth	2010
Weiss	Jonathan	2010
Weissler	Matthew	2015
Wright	Mia	2010
Wurm	Emanuel	2010
Wynn	Jonathan	2010
Young	Saryna	2015
Zabin	Steven	2015

\*Peter Stevens, M.D. was approved to become

not to pay the required purchase price and thus currently has 127 members. a member in Project No. 132415, but he decided

never became a member. As a result, the Center

#### The Rye Ambulatory Surgery Center, LLC

	Internal 8-Months 08/31/2015	Audited 2014	Audited 2013	Audited 2012
Current Assets	\$5,245,935	\$5,233,143	\$4,966,421	\$2,839,045
Non-Current Assets	3,248,789	3,378,437	3,762,450	3,948,734
Total Assets	\$8,494,724	\$8,611,580	\$8,728,871	\$6,787,779
Current Liabilities	1,358,175	3,645,043	4,176,949	4,069,794
Long Term Liabilities	37,825	85,496	728,589	1,560,222
Total Liabilities	1,396,000	3,730,539	4,905,538	5,630,016
Net Assets	\$7,098,724	\$4,881,041	\$3,823,333	\$1,157,763
Working Capital Position	\$3,887,760	\$1,588,100	\$789,472	(\$1,230,749)
Operating Revenues	\$7,773,061	\$11,154,806	\$12,574,395	\$8,995,968
Operating Expenses	6,655,377	9,538,047	<u>9,261,947</u>	7,566,191
Operating Net Income	\$1,117,684	\$1,616,759	\$3,312,448	\$1,429,777

# The Rye Ambulatory Surgery Center, LLC

## **Balance Sheet**

August 31, 2015	
Assets	
Current:	
Cash	\$ 548,954
Accounts receivable, net of reserve	4,225,794
Inventory	391,895
Prepaid expenses	79,292
Total Current Assets	5,245,935
Furniture, Equipment & Leasehold Improvements	
Furniture, equipment and transportation vehicles	3,523,192
Leasehold improvements	2,172,533
	5,695,725
Less: Accumulated depreciation	2,446,936
Property and Equipment, Net	3,248,789
Total Assets	\$ 8,494,724
Liabilities and Members' Equity	
Current Liabilities:	
Current portion of long-term debt	\$135,099
Bank credit line payable	500,000
Due to affiliate	147,980
Accounts payable and accrued expenses	575,095
Total Current Liabilities	\$1,358,175
Notes Payable, Less Current Portion	37,825
Total Liabilities	\$1,396,000
Members' Equity	7,098,724
	\$ 8,494,724
	, ,,,,,,,,,,,,,,,,,,,,,,,,,,,,,,,,,,,,,

Project #151309 BFA-Attachment B (cont.)

# The Rye Ambulatory Surgery Center, LLC

Statement of Income and Members' Equity

Eight Months Ended	
August 31, 2015	
Revenues:	
Professional fees and other revenues	\$ 7,773,061
Expenses, Other Than Physicians' Compensation and Expenses	5,166,974
Income Before Physicians' Compensation	2,606,087
Physicians' Compensation and Expenses	1,112,248
Income Before Other Deductions	1,493,839
Other Deductions:	X.
Depreciation and amortization	358,567
Interest expense	17,588
Total Other Deductions	376,156
Net Income	1,117,683
Members' Equity - Beginning	4,881,041
Member Contributions	1,100,000
Members' Equity - Ending	\$ 7,098,724

# The Rye Ambulatory Surgery Center, LLC

# Statement of Operating Expenses

Eight Months Ended	
August 31, 2015	
Other professional salaries	1,097,726
Management payroll	188,719
Office payroll	167,186
Payroll taxes	220,374
Drugs and supplies	1,955,362
Management fees	508,879
Rent and real estate taxes	257,660
Employee welfare	129,245
Maintenance and repairs	120,231
Consultant and outside services	97,240
Laundry and uniforms	81,452
Utilities	67,096
Janitorial services	66,165
Temporary Help	39,822
401K Plan Contributions - employees	39,617
Insurance	36,174
Dues, subscriptions, and licenses	30,555
Bank charges	24,876
Office and postage	19,481
Equipment lease	10,875
Professional fees	3,707
Filing fees	3,150
Travel and entertainment	. 705
Telephone	644
Miscellaneous expenses	34
Total Operating Expenses	\$ 5,166,974

# THE RYE AMBULATORY SURGERY CENTER, LLC

#### BALANCE SHEET DECEMBER 31, 2014

ASSETS

ADDID	
CURRENT ASSETS:       \$ 219,841         Accounts receivable, net of reserve - note 1       \$ 4,520,606         Notes receivable - members - note 2       15,000         Inventory - note 2       348,503         Prepaid expenses and miscellaneous receivables       129,193	2
TOTAL CURRENT ASSETS	\$ 5,233,143
PROPERTY AND EQUIPMENT (AT COST) NOTES 1, 3 AND 4: Furniture, office and medical equipment	
5,466,805	
Less: Accumulated depreciation	
NET PROPERTY AND EQUIPMENT	3.378,437
TOTAL ASSETS	\$ <u>8,611,580</u>
LIABILITIES AND MEMBERS' EQUITY	
CURRENT LIABILITIES:	
Credit line payable - note 3\$ 500,000Current portion of long-term debt - note 4643,749Due to Affiliate1,247,947Accounts payable and accrued expenses1,253,347	3
TOTAL CURRENT LIABILITIES	\$ 3,645,043
LONG-TERM DEBT: Notes payable - net of current portion - note 4	85,496
TOTAL LONG -TERM DEBT	3,730,539
COMMITMENTS AND CONTINGENCIES - NOTE 5	
MEMBERS' EQUITY	4,881,041
TOTAL LIABILITIES AND MEMBERS' EQUITY	\$ <u>8.611.580</u>

## THE RYE AMBULATORY SURGERY CENTER, LLC

# STATEMENT OF INCOME AND MEMBERS' EQUITY FOR THE YEAR ENDED DECEMBER 31, 2014

REVENUES:	
Professional fees and other revenues \$ 11,154,806	
OPERATING EXPENSES	
INCOME BEFORE OTHER DEDUCTIONS	\$ 1,616,759
OTHER DEDUCTIONS:	
Depreciation and amortization	
TOTAL OTHER DEDUCTIONS	559,051
NET INCOME	1,057,708
MEMBERS' EQUITY - BEGINNING	
	3,823,333
MEMBERS' EQUITY - ENDING	\$ <u>4.881.041</u>

# THE RYE AMBULATORY SURGERY CENTER. LLC

# BALANCE SHEET DECEMBER 31, 2013

#### ASSETS

CURRENT ASSETS: Cash in bank Accounts receivable, net of reserve – note 1 Notes receivable – members – note 2 Inventory – note 2 Prepaid expenses and miscellaneous receivables	\$ 45,706 4,407,577 19,444 366,300 <u>127,394</u>	
TOTAL CURRENT ASSETS		\$ 4,966,421
PROPERTY AND EQUIPMENT (AT COST) NOTES 1, 3 AND 4: Furniture, office and medical equipment Leasehold improvements	3,159,728 <u>2,172,533</u> 5,332,261	* * *
Less: Accumulated depreciation	1,569,811	
NET PROPERTY AND EQUIPMENT		3,762,450
TOTAL ASSETS		\$ <u>8,728,871</u>
LIABILITIES AND MEMBERS' EQUITY		
CURRENT LIABILITIES:		
Credit line payable – note 3 Current portion of long-term debt – note 4 Due to Affiliate Accounts payable and accrued expenses	\$ 500,000 832,777 1,309,127 <u>1,535,045</u>	
TOTAL CURRENT LIABILITIES		\$ 4,176,949
LONG-TERM DEBT: Notes payable - net of current portion - note 4		728,589
TOTAL LONG-TERM DEBT		4,905,538
COMMITMENTS AND CONTINGENCIES – NOTE 5		
MEMBERS' EQUITY		3,823,333
TOTAL LIABILITIES AND MEMBERS' EQUITY		\$ <u>8,728,871</u>
Cas appointants' w	most	

4.

## THE RYE AMBULATORY SURGERY CENTER, LLC

4

## STATEMENT OF INCOME AND MEMBERS' EQUITY FOR THE YEAR ENDED DECEMBER 31, 2013

REVENUES:		
Professional fees and other revenues	\$ 12,574,395	
OPERATING EXPENSES	9,261,947	
INCOME BEFORE OTHER DEDUCTIONS		\$ 3,312,448
OTHER DEDUCTIONS:		8
Depreciation and amortization Interest expense	487,532 99,347	
TOTAL OTHER DEDUCTIONS		586,879
NET INCOME		2,725,569
MEMBERS' EQUITY - BEGINNING Less: Members' distribution	1,157,764	
		1.097.764
MEMBERS' EQUITY - ENDING		\$ <u>3,823,333</u>

# THE RYE AMBULATORY SURGERY CENTER, LLC

#### BALANCE SHEET DECEMBER 31, 2012

#### ASSETS

al radio "Partin - all shiften Mar-

.

1 ...

101

CURRENT ASSETS:       \$ 92,475         Cash in bank       \$ 92,475         Accounts receivable, net of reserve       2,408,539         Notes receivable – members – note 2       47,222         Inventory       275,930         Prepaid expenses and miscellaneous receivables       14,879	
TOTAL CURRENT ASSETS	\$ 2,839,045
PROPERTY AND EQUIPMENT (AT COST) NOTES 1 AND 3: Furniture, office and medical equipment 2,864,047 Leasehold improvements 2,166,967 5,031,014	
Less: Accumulated depreciation 1,082,280	
NET PROPERTY AND EQUIPMENT	3,948,734
TOTAL ASSETS	\$ <u>6,787,779</u>
LIABILITIES AND MEMBERS' EQUITY	
CURRENT LIABILITIES:       S 500,000         Current portion of long-term debt – note 4       \$ 500,000         Accounts payable and accrued expenses       \$ 2.739,252	
TOTAL CURRENT LIABILITIES	\$ 4,069,794
LONG-TERM DEBT: Notes payable – net of current portion – note 4	1,560,222
TOTAL LONG-TERM DEBT	5,630,016
COMMITMENTS AND CONTINGENCIES - NOTE 5	
MEMBERS' EQUITY	1,157,763
TOTAL LIABILITIES AND MEMBERS' EQUITY	\$ <u>6,787,779</u>

# THE RYE AMBULATORY SURGERY CENTER, LLC

3

## STATEMENT OF INCOME AND MEMBERS' EQUITY FOR THE YEAR ENDED DECEMBER 31, 2012

REVENUES:		
Professional fees and other revenues	\$ 8,995,968	
OPERATING EXPENSES	7,566,191	
INCOME BEFORE OTHER DEDUCTIONS		\$ 1,429,777
OTHER DEDUCTIONS:		
Depreciation and amortization Interest expense	445,431 149,958	
TOTAL OTHER DEDUCTIONS		595,389
NET INCOME		834,388
MEMBERS' EQUITY - BEGINNING	÷	323,375
MBERS' EQUITY - ENDING		\$ <u>1.157.763</u>

See accountants' report.

10

the strate that what when

and the second

and Alexia

ちゃうちょうない けいながい ひんろん ないわけ

----

# FEDCAP REHABILITATION SERVICES, INC. AND SUBSIDIARIES Consolidated Statements of Financial Position As of September 30, 2014 and 2013

As of September 30, 2014 and 2013		
ASSETS	2014	2013
CURRENT ASSETS		
Cash and cash equivalents	\$ 7,460,601	\$ 8,367,451
Accounts receivable (net of allowance for doubtful accounts of	18,837,726	31 496 237
approximately (\$2,514,000 in 2014 and \$1,495,000 in 2013)	18,837,720	21,486,337
Contributions receivable (net of allowance for uncollectible pledges of approximately \$115,000 in 2014 and 2013)	140,889	1,014,836
Inventories, net	41 543	143.060
Prepaid expenses and other assets	1,200,565	1,183,466
Total current assets	27,681,324	32,195,150
I otal outrait about		
investments	16,153,848	780,012
Goodwill	-	2,167,358
Fixed assets, net	67,281,114	6,446,256
Art objects	21.750	21,750
Beneficial interest in remainder trust	188,012	188,012
Other assets	217,946	185,919
	83,862,670	9,789,307
Total assets	<u>\$ 111,543</u> ,994	\$ 41,984,457
LIABILITIES AND NET ASSETS		
Accounts payable and accrued liabilities	\$ 13,454,519	\$ 12,614,781
Deferred revenues	384,088	236,310
Advance from government agency	2,629,782	4,689,872
Current portion of long-term debt	873,507	376,213
Total current liabilities	17,343,896	17,917,176
LONG-TERM LIABILITIES	A. 100 895	
Obligations under capital lease	36,487,795	-
Long-term debt, net of current portion Revolving loan	18,141,177	411,238 3,000,000
Other liabilities	4,25: 273 563,811	535,889
Total liabilities	76,79 ,952	21,864,303
Total hadmites		
Commitments and contingencies		
NET.ASSETS		
Unrestricted	33,912,727	18,830,961
Temporarily restricted	756,547 82,768	1,214,193
Permanently restricted	ed. (1970) to any provide the second s	75,000
Total net assets	34,752,042	20,120,154
Total liabilities and net assets	\$ 111,543,994	\$ 41,984,457

## FEDCAP REHABILITATION SERVICES, INC. AND SUBSIDIARIES Consolidated Statements of Activities For the years ended September 30, 2014 and 2013

	2014			2013				
	Unrestricted	Temporarily Restricted	Permanently Restricted	Total	Unrestricted	Temporarily Restricted	Permanently Restricted	Total
REVENUES	Cutotucien	RESTRICTED	Restricted	Total	L'internation	REGRACO	Restricted	I U LA
Contract services and products	\$ \$7,997,873	s -	s .	\$ 87,997,873	S 88,111,418	s .	s -	\$ 88,111,418
Rehabilitation and vocational programs	47,566,263	3 -		47,566,263	37,319,980			37,319,980
Contributions	2,038,848	338,550		2,377,398	1,479,269	1.484.650		2,963 919
Inherent contribution	753,514	100,944	7,768	862,226	378,574	502,855	75,000	956.429
Interest income	19,271	100,211		19,271	2,469	201,000		2,469
Miscellaneous tevenue	1,739,918	100		1,739,918	700,752			700,752
Gain on sale of property	24,458,801			24,488,801	100,132			
Net assets released from restrictions	\$97,140	(897,140)		-	961,324	(961,324)	1114120 (121 <b>9</b> 1 (1	
Total revenues	165,501.628	(457,646)	7,768	165.051,750	128,953,786	1.026,181	75,000	130.054,967
EXPENSES								
Program services.								
Contract services and products	\$0,067,103			80,067,103	79,321,826			79,321,826
Reliabilitation and vocational programs	50,498.386			50,498,385	38,710,576			38.710.576
	130,565,489	·	-	130,565,489	118,032,402			118.032,40
Supporting services								
Management and general	19.060.072	100		19.060.072	10.134.676			10,134,676
Development	794,301	· · · · ·	-	794,301	675.667	-	-	675.667
	19,854,373		14	19,854,373	10.810,343		-	10 810.343
Total expenses	150.419.862		-	150,419,862	128.842,745			128.842.745
Change in net assets	15,081.766	(457,646)	7,768	14,631,888	111,041	1,026,181	75,000	1,212,22
let assets at beginning of year	18.830.961	1.214.193	75,000	20,120,154	18.719,920	188.012	<u> </u>	18.907.93
let assets at end of year	\$ 33 912,727	\$ 756,547	5 82,768	\$ 34,752,042	\$ 18,830,961	S 1,214,193	S 75.000	S 20 120 154

# Project # 152029 BFA Attachment B

## FEDCARE, INC.

#### PRO FORMA BALANCE SHEET

ASSETS		
Cash	\$553,928	
Leasehold Improvements	\$0	
Equipment	\$0	
TOTAL	\$553,928	
iabilities and Members' Equity		
Short Term Liability	\$0	
Long Term Liability	\$0	
Total Liabilities	\$0	
Board Fund Investment	\$553,928	
TOTAL LIABILITIES & MEMBERS' EQUITY	\$553,928	

Financial Summary of First Medcare, Inc.

Thru August 31,			
	2015	2014	2013
Current Assets	\$2,043,344	\$2,123,976	\$2,118,886
Non-Current Assets	<u>0</u>	<u>0</u>	<u>0</u>
Total Assets	\$2,043,344	\$2,123,976	\$2,118,886
Current Liabilities	778,730	858,739	787,958
Long Term Liabilities	<u>0</u>	<u>0</u>	<u>0</u>
Total Liabilities	778,730	858,739	787,958
Net Assets	\$1,264,614	\$1,265,237	\$1,330,928
Working Capital Position	\$1,264,614	\$1,265,237	\$1,330,928
Operating Revenues	\$4,269,542	\$5,527,433	\$5,609,691
Operating Expenses	4,215,165	5,517,274	5,499,999
Operating Net Income	\$54,377	\$10,159	\$109,692

\$2,118,886

#### FIRST MEDCARE, INC. INTERNAL BALANCE SHEET DECEMBER 31, 2013

-----

TOTAL ASSETS

1.4.4.4.4

Winner marine

#### ASSETS

1.00

Current Assets: Cash and cash equivalents	\$26,457
Accounts receivable, net of allowance for doubtful accounts of \$1,000,000	2,001,456
Loan to Shareholder	2,001,100
Loans receivable and other assets	90,973
TOTAL CURRENT ASSETS	2,118,886
Fixed Assets:	
Property plant and Equipment	0

### LIABILITIES AND STOCKHOLDERS EQUITY

Current Liabilities:	
Accounts payable and accrued expenses	\$156,828
Current portion of Long term debt	0
Due to Affiliate	480,534
Line of Credit - TD	150,596
Current Income taxes payable	0
Deferred taxes	0
TOTAL CURRENT LIABILITIES	787.059
TOTAL CORRENT LIABILITIES	787,958
Long Term Liabilities:	
Long term debt, net of current portion	0
TOTAL LONG TERM LIABILITIES	0
TOTAL LIABILITIES	787,958
Stockholders Equity:	
Capital Stock, 200 shares authorized, 100	100
shares issued and outstanding	100
Paid in Capital	990,000
Retained Earnings	340,828
TOTAL STOCKHOLDERS EQUITY	1,330,928
TOTAL LIABILITIES & STOCKHOLDERS EQUITY	\$2,118,886
	U

#### FIRST MEDCARE, INC. INTERNAL STATEMENT OF OPERATION & RETAINED EARNINGS DECEMBER 31, 2013

Income:	
Patient Fees	\$5,609,691
Expenses:	
Operating Expenses	\$5,482,411
Income tax expense	125
Interest expense	17,463
Depreciation	0
TOTAL EXPENSES	\$5,499,999
NET INCOME	\$109,692
RETAINED EARNINGS AT JANUARY 1,	321,262
DISTRIBUTIONS	(90,126)
RETAINED EARNINGS AT YEAR END	\$340,828

\$0

#### FIRST MEDCARE, INC. BALANCE SHEET December 31, 2014

#### ASSETS

Current Assets: Cash and cash equivalents	\$22,447
Accounts receivable, net of allowance for	
doubtful accounts of \$1,000,000	2,010,556
Loan to Shareholder	0
Loans receivable and other assets	90.973
TOTAL CURRENT ASSETS	2,123,976
Fixed Assets:	
Property plant and Equipment	0
TOTAL ASSETS	\$2,123,976
LIABILITIES AND STOCKHOLDERS	EQUITY
Current Liabilities:	
Accounts payable and accrued expenses	\$122,777
Current portion of Long term debt	0
Due to Affiliate	480,534
Line of Credit - TD	255,428
Current Income taxes payable	0
Deferred taxes	0
TOTAL CURRENT LIABILITIES	858,739
Long Term Liabilities:	
Long term debt, net of current portion	0
Long term abor, net of carrent person	0
TOTAL LONG TERM LIABILITIES	
TOTAL LIABILITIES	858,739
Stockholders Equity:	
Capital Stock, 200 shares authorized, 100	
shares issued and outstanding	100
Paid in Capital	990,000
Retained Earnings	275,137
TOTAL STOCKHOLDERS EQUITY	1,265,237
TOTAL LIABILITIES & STOCKHOLDERS EQUITY	\$2,123,976
	0

#### FIRST MEDCARE, INC. STATEMENT OF OPERATION & RETAINED EARNINGS December 31, 2014

*	
Income:	
Patient Fees	\$5,527,433
Expenses:	
Operating Expenses	\$5,501,882
Income tax expense	437
Interest expense	14,955
Depreciation	0
TOTAL EXPENSES	\$5,517,274
NET INCOME	\$10,159
RETAINED EARNINGS AT JANUARY 1,	340,828
DISTRIBUTIONS	(75,850)
×	
RETAINED EARNINGS AT YEAR END	\$275.137

----

4

ALL PROPERTY OF

-----

President and a second se

#### FIRST MEDCARE, INC. BALANCE SHEET FOR THE EIGHT MONTHS ENDED AUGUST 31, 2015 INTERNAL

3

#### ASSETS

Current Assets: Cash and cash equivalents	\$15,906
Accounts receivable, net of allowance for	\$10,000
doubtful accounts of \$1,000,000	1,990,880
Loan to Shareholder	1,000,000
Loans receivable and other assets	36,558
	00,000
TOTAL CURRENT ASSETS	2,043,344
Fixed Assets:	
Property plant and Equipment	0
TOTAL ASSETS	\$2,043,344
LIABILITIES AND STOCKHOLD	ERS EQUITY
Current Liabilities:	
Accounts payable and accrued expenses	\$88,166
Current portion of Long term debt	\$00,100 0
Due to Affiliate	
Line of Credit - TD	480,534
	210,030
Current Income taxes payable	0
Deferred taxes	0
	· · · · · · · · · · ·
TOTAL CURRENT LIABILITIES	778,730
Long Term Liabilities;	
Long term debt, net of current portion	0
	0
TOTAL LONG TERM LIABILITIES	0_
TOTAL LIABILITIES	778,730
Stockholders Equity:	
Capital Stock, 200 shares authorized, 100	
shares issued and outstanding	100
Paid in Capital	990,000
Retained Earnings	274,514
TOTAL STOCKHOLDERS EQUITY	1,264,614
TOTAL LIABILITIES & STOCKHOLDERS EQUIT	\$2,043,344
	0

#### FIRST MEDCARE, INC. STATEMENT OF OPERATION & RETAINED EARNINGS FOR THE EIGHT MONTHS ENDED AUGUST 31, 2015 INTERNAL

Income:	
Patient Fees	\$4,269,542
Expenses:	
Operating Expenses	\$4,203,278
Income tax expense	1,000
Interest expense	10,887
Depreciation	0
TOTAL EXPENSES	\$4,215,165
NET INCOME	\$54,377
RETAINED EARNINGS AT JANUARY 1,	275,137
DISTRIBUTIONS	(55,000)
RETAINED EARNINGS AT YEAR END	\$274,514

Facility Name	Address	Star Rating
ARKANSAS		_
Pine Bluff Dialysis, Inc. d/b/a Kidney Center of McGehee	610 Holly St Mc Gehee, AR 71654-2109	****
Pine Bluff Dialysis, Inc. d/b/a Pine Bluff - U.S. Renal Care	2800 W 28th Street Pine Bluff, AR 71603	****
U.S. Renal Care of Northeast Arkansas LLC d/b/a Paragould - U.S. Renal Care	901 W Kingshighway Paragould, AR 72450	****
CALIFORNIA		
300 S. Robertson Dialysis, LLC d/b/a U.S. Renal Care Westside Dialysis	300 S Robertson Blvd Los Angeles, CA 90048-3806	CMS determined that at least one measure for Star rating was not accurate.
Barnny Jepp, LLC d/b/a U.S. Renal Care Grand Avenue Dialysis	1400 S Grand Ave 105 Los Angeles CA 90015-3048	CMS determined that at least one measure for Star rating was not accurate.
Briggsmore Kidney Center, LLC d/b/a U.S. Renal Care Parkway Dialysis	2200 Plaza Pkwy Suites B1-B4 Modesto CA 95350-6222	***
Carson-Avalon Dialysis, LLC d/b/a U.S. Renal Care Carson Dialysis	930 E Dominguez St Ste B, C, D Carson, CA 90746-3625	****
Gala Dialysis, LLC	1666 W 3rd St Los Angeles, CA 90017-1138	****
Innovative Dialysis Center of Northridge, LLC d/b/a U.S. Renal Care Northridge Dialysis	18546 Roscoe Blvd Ste 108 Northridge CA 91324-4667	***
Innovative Dialysis Center of Verdugo Hills, LLC d/b/a U.S. Renal Care Verdugo Hills Dialysis	1808 Verdugo Blvd Ste 200 Glendale, CA 91208-1477	****
Innovative Dialysis Center of West Los Angeles, LLC d/b/a U.S. Renal Care West Los Angeles Dialysis	1801 S La Cienega Blvd Ste 100 Los Angeles, CA 90035-4660	****
Innovative Dialysis Centers of La Jolla, LLC d/b/a U.S. Renal Care Chula Vista Home Dialysis	2082 Otay Lakes Rd Ste A-1 Chula Vista, CA 91915-1367	Not enough data available to calculate a star rating.
Innovative Dialysis Centers of La Jolla, LLC d/b/a U.S. Renal Care Chula Vista Dialysis	2084 Otay Lakes Rd, Ste 101 Chula Vista CA 91915	Not enough data available to calculate a star rating.
Innovative Dialysis of Patterson, LLC d/b/a U.S. Renal Care Patterson Dialysis	1700 Keystone Pacific Highway, Suite A-1 Patterson, CA 95363	The facility wasn't open for the entire reporting period.
Kidney Center of Los Angeles, LLC d/b/a U.S. Renal Care Los Angeles Dialysis	1125 W Sixth St Ste 101 Los Angeles, CA 90017-1896	****
Kidney Center of Panorama City, Inc. d/b/a U.S. Renal Care Panorama City Dialysis	14600 W. Roscoe Blvd Panorama City, CA 91402	***

Facility Name	Address	Star Rating
Kidney Center of Sherman Oaks, Inc. d/b/a U.S. Renal Care Sherman Oaks Dialysis	4955 Van Nuys Blvd Ste # 111 Sherman Oaks, CA 91403-1850	* • • • •
Kidney Center of Van Nuys, Inc. d/b/a U.S. Renal Care Van Nuys Dialysis	14624 Sherman Way Ste # 106 Van Nuys, CA 91405-2287	**
Long Beach Dialysis Center, LLC d/b/a U.S. Renal Care Long Beach Dialysis	1045 Atlantic Ave Ste 108 Long Beach, CA 90813-3414	****
Metropolitan Dialysis Center, LLC d/b/a U.S. Renal Care Rosemead Dialysis	3100 Del Mar Ave Rosemead CA 91770-2326	***
Modesto Kidney Center, LLC d/b/a U.S. Renal Care Modesto Dialysis	305 E Granger Ave Modesto CA 95350-4345	<b>☆☆●●●</b>
Montebello Dialysis Center, LLC d/b/a U.S. Renal Care Montebello Dialysis	433 N. 4th Street, Ste Montebello CA 90640	***
Monterey Peninsula Dialysis, LLC d/b/a U.S. Renal Care Monterey Dialysis	2066 Fremont St Monterey, CA 93940-5237	***•
Northridge Dialysis Center, LLC	9325 Reseda Blvd Northridge , CA 91324-2983	CMS determined that at least one measure for Star rating was not accurate.
Oakdale Kidney Center, LLC d/b/a U.S. Renal Care Oakdale Dialysis	1405 W F St Oakdale, CA 95361-3573	****
Pacific South Bay Dialysis, LLC d/b/a U.S. Renal Care Earl Street Dialysis	20911 Earl Street Suite 160 Torrance, CA 90503	***•
Pacific South Bay Dialysis, LLC d/b/a U.S. Renal Care Gardena Dialysis	1045 W Redondo Beach Blvd Ste 105 Gardena, CA 90247-4184	***
Pacific South Bay Dialysis, LLC d/b/a U.S. Renal Care Lomita Dialysis	1830 Lomita Blvd Lomita, CA 90717-1906	****
Pacific South Bay Dialysis, LLC d/b/a U.S. Renal Care Redondo Beach Dialysis	514 N Prospect Ave Redondo Beach, CA 90277-3036	<b>☆☆●●●</b>
Pacific South Bay Dialysis, LLC d/b/a U.S. Renal Care Skypark Dialysis	3295 Skypark Dr Torrance, CA 90505-5004	**
Pacific South Bay Dialysis, LLC d/b/a U.S. Renal Care Pacific Gateway Dialysis	1149 W 190th St Ste 1004 Gardena, CA 90248-4321	**
Renal CarePartners of Los Angeles, Inc. d/b/a U.S. Renal Care Culver City Dialysis	9808 Venice Blvd Ste 200 Culver City, CA 90232-6809	<b>☆☆</b> ●●●
Simi Dialysis Center, LLC	1407 E Los Angeles Ave Ste G & H Simi Valley, CA 93065-2863	CMS determined that at least one measure for Star rating was not accurate.
Sylmar Dialysis, LLC	12151 San Fernando Road Sylmar, CA 91342	The facility wasn't open for the entire reporting period.

Facility Name	Address	Star Rating
Torrance Dialysis Center, LLC d/b/a U.S. Renal Care Torrance Dialysis	20430 Hawthorne Blvd Torrance, CA 90503-2404	****
West Coast Dialysis Center, LLC d/b/a U.S. Renal Care West Coast Dialysis	3780 Kilroy Airport Way Ste 110 Long Beach, CA 90806-2458	**
ORIDA		
RCP Home Program, Inc. d/b/a U.S. Renal Care Davie Dialysis	4970 SW 52nd Street Suite 302 Davie FL 33314-5524	****
Renal CarePartners at Memorial West, LLC d/b/a U.S. Renal Care Memorial West Dialysis	601 N Flamingo Road Ste 109 Hollywood, FI 33028	***
Renal CarePartners of Delray Beach, LLC d/b/a U.S. Renal Care Delray Beach Dialysis	15300 Jog Rd Unit 104-106 Delray Beach, FL 33446-2164	****
Renal CarePartners of West Palm Beach, LLC d/b/a U.S. Renal Care West Palm Beach Dialysis	300 Executive Center Dr Ste 101 West Palm Beach FL 33401-4842	****
DRGIA		
DCA of Adel, LLC d/b/a U.S. Renal Care Adel Dialysis	701 N. Hutchinson Ave Adel, GA 31620	***
DCA of Calhoun, LLC d/b/a U.S. Renal Care Calhoun Dialysis	105 Professional Pl Calhoun GA 30701	****
DCA of Central Valdosta, LLC d/b/a U.S. Renal Care Central Valdosta Dialysis	506 N. Patterson St Valdosta GA 31601	***•
DCA of Fitzgerald, LLC d/b/a U.S. Renal Care Fitzgerald Dialysis	402 S Grant St Fitzgerald GA 31750	****
DCA of Hawkinsville, LLC d/b/a U.S. Renal Care Hawkinsville Dialysis	292 Industrial BLvd Suite 100 Hawkinsville GA 31036	***
Innovative Dialysis Centers of La Grange, LLC d/b/a U.S. Renal Care LaGrange Dialysis	1300 Lafayette Pkwy Ste D Lagrange, GA 30241-2612	****
DCA of Royston, LLC d/b/a U.S. Renal Care Royston Dialysis	611 Cook St Royston GA 30662	***•
DCA of SO GA, LLC d/b/a U.S. Renal Care South Georgia Dialysis	3564 N Crossing Cir Ste A Valdosta GA 31602	***
Innovative Dialysis Centers of La Grange, LLC d/b/a U.S. Renal Care LaGrange Dialysis	1300 Lafayette Pkwy Ste D Lagrange, GA 30241-2612	****
Innovative Home Dialysis of Georgia LLC d/b/a U.S. Renal Care Georgia Home Dialysis	3753 Marietta Hwy Suite 100 Canton GA 30114	Not enough data available to calculate a star rating.
Renal CarePartners of Cumming, LLC d/b/a U.S. Renal Care Cumming Dialysis	1370 Buford Hwy Ste 112 Cumming, GA 30041-2723	***
Renal CarePartners of Dahlonega, LLC d/b/a U.S. Renal Care Dahlonega Dialysis	73 Maxwell Ln Ste 3 Dahlonega, GA 30533-7146	Facility Information Not Available
Renal CarePartners of Dunwoody, Inc. d/b/a U.S. Renal Care Dunwoody Dialysis	7840 Roswell Rd Suite 310 Sandy Springs, GA 30350-4889	****

Facility Name	Address	Star Rating
Renal CarePartners of Griffin, LLC d/b/a U.S. Renal Care Griffin Dialysis	1837 W McIntosh Rd Griffin, GA 30223-1787	***
Renal CarePartners of Roswell, LLC d/b/a U.S. Renal Care Roswell Dialysis	11660 Alpharetta Hwy Ste 650 Roswell, GA 30076-4968	***
USRC Dalton, LLC d/b/a U.S. Renal Care Dalton Dialysis	1009 Professional Blvd Dalton GA 30720-2506	<b>☆☆●●●</b>
USRC Murray County, LLC d/b/a U.S. Renal Care Murray County Dialysis	108 Hospital Dr Chatsworth GA 30705-2058	***
USRC Valdosta Home Program, LLC	3564 N Crossing Cir Ste A Valdosta GA 31602	***
USRC Winder, LLC d/b/a U.S. Renal Care Winder Dialysis	429 Loganville Highway Ste 105 Winder, Georgia 30680-4014	The facility wasn't open for the entire reporting period.
GUAM	•	•
Renal Centers of Guam, LLC d/b/a U.S. Renal Care Dededo Dialysis	600 Harmon Loop Rd Dededo, GU 96929-6536	***
RSA-Guam, LLC d/b/a U.S. Renal Care Sinajana Dialysis	736 Route 4 Sinajana, GU 96910	***
RSA-Guam, LLC d/b/a U.S. Renal Care Tamuning Dialysis	633 Gov Carlos G Camacho Rd Ste 106 Tamuning, GU 96913-3143	CMS determined that at least one measure for Star rating was not accurate.
RSA-Tumon, LLC d/b/a U.S. Renal Care Tumon Dialysis	1406 N Marine Corp Dr Upper Tumon, GU 96913-1406	***•
ILLINOIS		
Northwestern Medical Faculty Foundation Dialysis Center, LLC	201 E. Huron, Suite 12-240, Chicago, IL 60611	****
USRC Advanced Home Therapies, LLC d/b/a U.S. Renal Care Advanced Home Therapies Downers Grove	1201-A Butterfield Road Downers Grove, IL 60515	Not enough data available to calculate a star rating.
USRC Oak Brook, LLC d/b/a U.S. Renal Care Oak Brook Dialysis	1201-B Butterfield Road Downers Grove, IL 60515	****
USRC Streamwood, LLC d/b/a U.S. Renal Care Streamwood Dialysis	149 E Irving Park Rd Streamwood IL 60107	***•
USRC Villa Park, LLC d/b/a U.S. Renal Care Villa Park Dialysis	200 E North Ave Villa Park IL 60181-1221	***•
USRC VP Home, LLC d/b/a U.S. Renal Care Villa Park Home Dialysis Program	202 E North Ave Villa Park IL 60181-1221	***•
MARYLAND	·	•
DCA of Chesapeake, LLC d/b/a U.S. Renal Care Chesapeake Dialysis	305 College Parkway Arnold MD 21012	***

Facility Name	Address	Star Rating
DCA of Chevy Chase, LLC d/b/a U.S. Renal Care Chevy Chase Dialysis	3 Bethesda Metro Center Suite B-005 Bethesda, MD 20814	****
DCA of Hyattsville, LLC d/b/a U.S. Renal Care Hyattsville Dialysis	4920 LaSalle Road Hyattsville, MD 20782	****
DCA of North Baltimore, LLC d/b/a U.S. Renal Care North Baltimore Dialysis	2700 N Charles St Suite 102 Baltimore MD 21218	****
DCA of Rockville, LLC d/b/a U.S. Renal Care Rockville Dialysis	11800 Nebel St Rockville MD 20852	***
DCA of West Baltimore, LLC d/b/a U.S. Renal Care West Baltimore Dialysis	22 S Athol St Baltimore MD 21229	****
Renal CarePartners of Prince Frederick, LLC d/b/a U.S. Renal Care Prince Frederick	205 Steeple Chase Dr Ste 201 Prince Frederick, MD 20678-4053	***
USRC Bethesda, LLC d/b/a U.S. Renal Care Bethesda Dialysis	4701 Sangamore Rd, Ste P017 Bethesda, MD 20816	****
<b>/</b> ISSOURI	· · ·	•
Renal Services of America, Inc. d/b/a U.S. Renal Care Creve Coeur Dialysis	1009 Executive Parkway Dr Creve Coeur, MO 63141-6324	<b>☆☆</b> ●●●
Renal Services of America, Inc. d/b/a U.S. Renal Care Ellisville Dialysis	257 Clarkson Rd Ellisville, MO 63011-2219	***
Renal Services of America, Inc. d/b/a U.S. Renal Care Fenton Dialysis	850 Horan Dr Fenton, MO 63026-2408	***
RSA-St. Louis, LLC d/b/a U.S. Renal Care St Charles Dialysis	2655 Muegge Rd Ste 101 & 102 Saint Charles, MO 63303-3145	***
USRC Ferguson, LLC d/b/a U.S. Renal Care Ferguson Dialysis	800 Chambers Rd Ferguson, MO 63135	****
USRC West County, LLC d/b/a U.S. Renal Care West County Dialysis	13190 South Outer Forty Rd Town and Country, MO 63017	****
IEW JERSEY		
DCA of Vineland, LLC d/b/a U.S. Renal Care Vineland Dialysis	1450 East Chestnut Ave Bldg 2 Suite C Vineland NJ 08361	***
NEW MEXICO		
Red Rocks Dialysis, LLC d/b/a U.S. Renal Care Crownpoint Dialysis	Junction of Highway 371 & Route 9 Crownpoint, NM 87313	****
Red Rocks Dialysis, LLC d/b/a U.S. Renal Care Gallup Dialysis	725 Hospital Dr Gallup, NM 87301-5682	****
Red Rocks Dialysis, LLC d/b/a U.S. Renal Care Zuni Dialysis	#20 DAve Zuni, NM 87327	****
Red Rocks Dialysis, LLC d/b/a U.S. Renal Care Gallup PD Dialysis	1801 Redrock Dr Gallup, NM 87301	****

Facility Name	acility Name Address		acility Name Address Star Rating			
USRC Cheektowaga, Inc. d/b/a U.S. Renal Care Cheektowaga Dialysis	2875 Union Rd Suite 13 C/D Cheetowaga NY 14225	****				
USRC Williamsville, Inc. d/b/a U.S. Renal Care Williamsville Dialysis	7964 Transit Rd Suite 8-A Williamsville NY 14221	***				
USRC Tonawanda, Inc. d/b/a U.S. Renal Care Tonawanda Dialysis	3161 Eggert Rd Tonawanda NY 14150	☆☆☆☆●				
ОНЮ						
Blanchard Valley Dialysis Services, LLC d/b/a Blanchard Valley Dialysis Services	1717 Medical Blvd Findlay, OH 45840-1338	***•				
DCA of Cincinnati, LLC d/b/a U.S. Renal Care Mt Healthy Dialysis	7600 Affinity Pl Mt Healthy OH 45231	****				
DCA of Columbus, LLC d/b/a U.S. Renal Care Columbus Dialysis	2360 Citygate Dr Columbus OH 43219	Facility Information Not Available				
DCA of Delaware County, LLC d/b/a U.S. Renal Care Delaware County Dialysis	1788 Columbus Pike Delaware OH 43015	**				
DCA of Eastgate, LLC d/b/a U.S. Renal Care Eastgate Dialysis	4600 Beechwood Rd Suite 900 Cincinnati OH 45244	****				
DCA of Kenwood, LLC d/b/a U.S. Renal Care Kenwood Dialysis	5150 E Galbraith Rd Cincinnati OH 45236	*				
DCA of Norwood, LLC d/b/a U.S. Renal Care Norwood Dialysis	1721 Tennessee Ave Cincinnati OH 45229	****				
DCA of Toledo, LLC d/b/a U.S. Renal Care Bowling Green Dialysis	1037 Conneaut Ave Suite 101 Bowling Green OH 43402	****				
Defiance Dialysis Center, Ltd. d/b/a U.S. Renal Care Defiance Dialysis	220 Stadium Dr Defiance, OH 43512-4609	****				
Dialysis Centers of Greater Toledo, LLC d/b/a U.S. Renal Care Sylvania Dialysis	7635 Sylvania Ave Sylvania, OH 43560-9517	****				
Dialysis Centers of Northwest Ohio, Ltd. d/b/a U.S. Renal Care Alexis Dialysis	5719 Jackman Rd Toledo OH 43613-2332	****				
Dialysis Centers of Northwest Ohio, Ltd. d/b/a U.S. Renal Care Fremont Dialysis	2400 Enterprise St Fremont OH 43420-8550	***				
Dialysis Centers of Northwest Ohio, Ltd. d/b/a U.S. Renal Care Wildwood Dialysis	2249 N Reynolds Rd Toledo, OH 43615-2835	***				
Innovative Dialysis Systems of Toledo, Ltd. d/b/a U.S. Renal Care Northwest Ohio	3829 Woodley Rd Bldg C-12 Toledo, OH 43606-1171	**				
Innovative Dialysis Systems of Toledo, Ltd. d/b/a U.S. Renal Care Talmadge Road Dialysis	4447 Talmadge Rd Ste E Toledo, OH 43623-3517	***				
USRC Barberton, LLC d/b/a U.S. Renal Care Barberton Dialysis	33 3rd St SE Ste 100 Barberton OH 44203-4284	***				

Facility Name	cility Name Address Star Rating			
USRC Norton Home Therapies, LLC	3300 Greenwich Rd Ste 13 Norton OH 44203-5780	Not enough data available to calculate a star rating.		
OKLAHOMA				
USRC Grove, LLC d/b/a U.S. Renal Care Grove Dialysis	1200 NEO Loop Suite B&C Grove OK 74344	***•		
OREGON				
Dialysis Centers of Oregon, LLC d/b/a U.S. Renal Care Gresham Dialysis	1360 E Powell Blvd Gresham, OR 97030 -8004	****		
East Portland Peritoneal Dialysis Clinic, LLC d/b/a U.S. Renal Care East Portland Home	11300 NE Halsey St Ste 220 Portland, OR 97220-2058	☆☆☆☆●		
RSA-Portland, LLC d/b/a U.S. Renal Care Portland Dialysis	10595 SE Stark St Portland, OR 97216-2747	***		
Tillamook Dialysis Center, LLC d/b/a U.S. Renal Care Tillamook Dialysis	1000 3RD St Tillamook, OR 97141-3430	***•		
PENNSYLVANIA				
DCA of Camp Hill, LLC d/b/a U.S. Renal Care Camp Hill Dialysis	158 S 32nd St Suite 19 Camp Hill PA 17011	***		
DCA of Carlisle, Inc. d/b/a U.S. Renal Care Carlisle Dialysis	101 Noble Blvd Suite 103 Carlisle PA 17013	****		
DCA of Chambersburg, Inc. d/b/a U.S. Renal Care Chambersburg Dialysis	765 54th Ave, Park 5th Ave Professional Center Suite A Chambersburg PA 17201	****		
DCA of Mechanicsburg, LLC d/b/a U.S. Renal Care Mechanicsburg Dialysis	120 South Filbert St Mechanicsburg PA 17055	****		
DCA of Wellsboro, LLC. d/b/a U.S. Renal Care Wellsboro Dialysis	70 Plaza Ln Wellsboro PA 16901	***		
DCA of York, LLC d/b/a U.S. Renal Care York Dialysis	1975 Kenneth Rd York PA 17408	**		
Keystone Kidney Care, LLC d/b/a U.S. Renal Care Bedford Dialysis	141 Memorial Dr Everett PA 15537	****		
Keystone Kidney Care, LLC d/b/a U.S. Renal Care Huntingdon Dialysis	820 Bryan St Suite 4 Huntingdon PA 16652	**		
Renal CarePartners of Philadelphia, LLC d/b/a U.S. Renal Care Philadelphia Dialysis	2910 S 70th St Unit 3A Philadelphia, PA 19142-2505	****		
Renal CarePartners of St. Mary's, LLC d/b/a U.S. Renal Care St. Mary's Dialysis	753 Johnsonburg Rd St. Mary's, PA 15857-3417	***		
USRC Altoona, LLC d/b/a U.S. Renal Care Altoona Dialysis	118 E Chestnut Ave Altoona PA 16601	****		

Facility Name	Facility Name Address Star Ratin			
USRC Central York, LLC d/b/a U.S. Renal Care Central York Dialysis	1920 Queenswood Rd Ste 100 York, PA 17403	****		
USRC Hanover, LLC d/b/a U.S. Renal Care Hanover Dialysis	191 Wilson Avenue Hanover, PA 17331-1469	Facility Information Not Available		
USRC Pottstown, LLC d/b/a U.S. Renal Care Pottstown Dialysis	5 S Sunnybrook Rod Suite 500 Pottstown PA 19464	****		
SOUTH CAROLINA				
DCA of Barnwell, LLC d/b/a U.S. Renal Care Barnwell Dialysis	10708 Marlboro Ave Barnwell SC 29812	***		
DCA of Edgefield, LLC d/b/a U.S. Renal Care Edgefield Dialysis	306 Main St Edgefield SC 29824	☆☆☆☆●		
DCA of South Aiken, LLC d/b/a U.S. Renal Care South Aiken Dialysis	169 Crepe Myrtle Dr Aiken SC 29803	***		
USRC North Aiken, LLC d/b/a U.S. Renal Care North Aiken Dialysis	208 University Parkway Ste 208 Aiken, SC 29801	***•		
TEXAS		-		
Renal CarePartners of Amarillo, LLC d/b/a U.S. Renal Care Amarillo Dialysis	1915 S Coulter St Ste B Amarillo, TX 79106-3706	****		
RSA-Schertz, LLP d/b/a U.S. Renal Care Schertz Dialysis	5000 Baptist Health Dr Ste 124 Schertz, TX 78154-1194	☆☆☆☆●		
RSA-South Plains, LLP d/b/a U.S. Renal Care Lubbock Dialysis	3801 21st St Lubbock, TX 79410-1006	***		
U.S. Renal Care Boerne, LLC d/b/a U.S. Renal Care Boerne Dialysis	1595 South Main Suite 107 Boerne, TX 78006	****		
U.S. Renal Care Home Therapies, LLC	1313 La Concha Ln Houston, TX 77054-1809	****		
USRC Atascosa County Dialysis, LLC d/b/a U.S. Renal Care Atascosa County Dialysis	1320 W Oaklawn Rd Ste G&H Pleasanton, TX 78064-4304	***		
USRC Azle, LP d/b/a U.S. Renal Care Tarrant Dialysis Azle	605 Northwest Parkway Suite 1 Azle TX 76020	****		
USRC Bryant Irvin, L.P. d/b/a U.S. Renal Care Tarrant Dialysis Bryant Irvin	5729 Bryant Irvin Rd, Fort Worth TX 76132	Not enough data available to calculate a star rating.		
USRC Canton, LLC d/b/a U.S. Renal Care Canton Dialysis	400 Highway 243 Suite 14 Canton TX 75103	****		
USRC Cleburne, LP d/b/a U.S. Renal Care Tarrant Dialysis Cleburne	1206 W Henderson Suite A Cleburne TX 76033	***		
USRC College Partnership, LP d/b/a Baylor College of Medicine - Scott Street Dialysis	6120 Scott Street Ste F Houston TX 77021	***		

Facility Name	Address	Star Rating
USRC Delta, LP d/b/a U.S. Renal Care Delta Dialysis	400 East Edinburg Blvd Elsa, TX 78543	***
USRC Downtown San Antonio, LLC d/b/a U.S. Renal Care Downtown San Antonio Dialysis	343 W Houston St Ste 209 San Antonio TX 78205	***
USRC Eagle Pass, LLC d/b/a U.S. Renal Care Maverick County Dialysis	3420 Amy Street Eagle Pass, TX 78852	☆☆☆☆●
USRC East Ft Worth LP d/b/a U.S. Renal Care Tarrant Dialysis East Fort Worth	6450 Brentwood Stair Rd Fort Worth Texas 76112	****
USRC East Plano, LLC d/b/a U.S. Renal Care East Plano Dialysis	2721 Dobie Dr Plano TX 75074	Facility Information Not Available
USRC Edinburg, LP d/b/a U.S. Renal Care Edinburg Dialysis	206 Conquest Edinburg, TX 78539	***
USRC Kingwood, LP d/b/a U.S. Renal Care Kingwood Dialysis	24006 Hwy 59 North Kingwood TX 77339	***
USRC Laredo South LP d/b/a U.S. Renal Care Laredo South Dialysis	4602 Ben Cha Road Laredo, TX 78041	***
USRC Laredo, LP d/b/a U.S. Renal Care Laredo Dialysis	6801 McPherson Road Suite 107 Laredo, TX 78041	***
USRC McAllen, LP d/b/a U.S. Renal Care McAllen Dialysis	1301 East Ridge Road Suite C McAllen, TX 78503	***
USRC Medina County Dialysis, LLC d/b/a U.S. Renal Care Medina County Dialysis	3202 Avenue G Hondo, TX 78861	****
USRC Flower Mound, L.P. d/b/a U.S. Renal Care Tarrant Dialysis Flower Mound	785 Cross Timbers, Suite 145 Flower Mound, TX 75028-1394	Not enough data available to calculate a star rating.
USRC Friendswood Dialysis, LLC d/b/a U.S. Renal Care Friendswood Dialysis	3324 E FM 528 Friendswood TX 77546	****
USRC Gateway Dialysis, LLC d/b/a U.S. Renal Care Gateway Dialysis	230 Knoll Wood Drive San Antonio, TX 78227	***
USRC Granbury, LP d/b/a U.S. Renal Care Tarrant Dialysis Granbury	3301 E Hwy 377 Ste 170 Granbury TX 76049	****
USRC Harlingen, LP d/b/a U.S. Renal Care Harlingen Dialysis	4302 E. Sesame Drive Harlingen, TX 78550	***•
USRC Keller, L.P. d/b/a U.S. Renal Care Tarrant Dialysis Keller	4420 Heritage Trace Pkwy, Suite 312 Fort Worth TX 76244-8903	Not enough data available to calculate a star rating.
USRC Kingwood, LP d/b/a U.S. Renal Care Kingwood Dialysis	24006 Hwy 59 North Kingwood TX 77339	***
USRC Laredo South LP d/b/a U.S. Renal Care Laredo South Dialysis	4602 Ben Cha Road Laredo, TX 78041	***•

Facility Name	Address	Star Rating
USRC Laredo, LP d/b/a U.S. Renal Care Laredo Dialysis	6801 McPherson Road Suite 107 Laredo, TX 78041	***
USRC McAllen, LP d/b/a U.S. Renal Care McAllen Dialysis	1301 East Ridge Road Suite C McAllen, TX 78503	***
USRC Mid Valley Weslaco LP d/b/a U.S. Renal Care Mid Valley Weslaco Dialysis	1005 South Airport Drive Weslaco, TX 78596	★★★★●
USRC Mineral Wells, LP d/b/a U.S. Renal Care Tarrant Dialysis Mineral Wells	2611 Highway 180 West Mineral Wells TX 76067	***
USRC Mission, LP d/b/a U.S. Renal Care Mission Dialysis	1300 S Bryan Rd Suite 107 Mission, TX 78572-6626	***
USRC N Richland Hills LP d/b/a U.S. Renal Care Tarrant Dialysis North Richland Hills	6455 Hilltop Drive Suite 112 North Richland Hills, TX 76180-6039	***
USRC North Dallas, LLC d/b/a U.S. Renal Care North Dallas Dialysis	10740 N Central Expy Ste 150 Dallas, TX 75231	The facility wasn't open for the entire reporting period.
USRC Plano, LLC d/b/a U.S. Renal Care Plano Dialysis	4108 W 15th St Ste 100 Plano, TX 75093	Not enough data available to calculate a star rating.
USRC Rio Grande LP d/b/a U.S. Renal Care Rio Grande Dialysis	2787 Pharmacy Road Rio Grande City, TX 78582	<b>☆☆●●●</b>
USRC SA Bandera Road LLC d/b/a U.S. Renal Care Bandara Road Dialysis	7180 Bandera Road San Antonio, TX 78238	***
USRC SA Houston Street, LLC d/b/a U.S. Renal Care Houston Street Dialysis	2011 East Houston Street Suite 102d San Antonio, TX 78202	<b>☆☆</b> ●●●
USRC SA Pleasanton Road, LLC d/b/a U.S. Renal Care Pleasanton Road Dialysis	1515 Pleasanton Road San Antonio, TX 78221	****
USRC SA Tri County LLC d/b/a U.S. Renal Care Tri County Dialysis	14832 Main Street Lytle, TX 78052	***
USRC San Antonio Home Therapies, LLC	343 West Houston St Ste 105 San Antonio TX 78205	Not enough data available to calculate a star rating.
USRC San Benito Dialysis Ltd d/b/a U.S. Renal Care San Benito Dialysis	295 North Sam Houston San Benito, TX 78586	***•
USRC South San Antonio, LLC d/b/a U.S. Renal Care South San Antonio	137 Palo Alto Rd San Antonio, TX 78211	Not enough data available to calculate a star rating.
USRC SW Ft Worth LP d/b/a U.S. Renal Care Tarrant Dialysis Southwest Fort Worth	5127 Old Granbury Road Fort Worth, TX 76133-2017	***

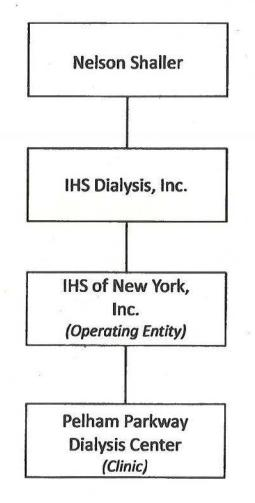
Facility Name	Facility Name Address S			
USRC Tarrant, LP d/b/a U.S. Renal Care Tarrant Dialysis Arlington	203 West Randol Mill Road Arlington, TX 76011	***		
USRC Tarrant LP d/b/a U.S. Renal Care Tarrant Dialysis Central Fort Worth	4201 East Berry Street Suite 8 Fort Worth, TX 76105	***		
USRC Tarrant LP d/b/a U.S. Renal Care Tarrant Dialysis Fort Worth	501 College, Suite 100 Fort Worth, TX 76104	***		
USRC Tarrant LP d/b/a U.S. Renal Care Tarrant Dialysis Grand Prairie	1006 North Carrier Parkway Grand Prairie, TX 75050	****		
USRC Tarrant LP d/b/a U.S. Renal Care Tarrant Dialysis Mansfield	1800 Hwy 157 North Suite 101 Mansfield, TX 76063-3930	***		
USRC Tarrant LP d/b/a U.S. Renal Care Tarrant Dialysis North Fort Worth	1978 Ephriham Avenue Fort Worth, TX 76106-6670	***		
USRC Tarrant LP d/b/a U.S. Renal Care Tarrant Dialysis South Fort Worth	12201 Bear Plaza Burleson, TX 76028	***		
USRC Tarrant, LP d/b/a U.S. Renal Care Tarrant Dialysis Tarrant County	501 College, Suite 200 Fort Worth, TX 76104	★★★★●		
USRC Valley McAllen LP d/b/a U.S. Renal Care Valley McAllen Dialysis	2000 S. Cynthia McAllen, TX 78503	***		
USRC Weatherford LP d/b/a U.S. Renal Care Tarrant Dialysis Weatherford	504 Santa Fe Drive Weatherford, TX 76086-6503	***		
USRC West Fort Worth Dialysis LP d/b/a U.S. Renal Care Tarrant Dialysis West Fort Worth	1704 S Cherry Lane Suite 200 White Settlement, TX 76108-3629	***		
USRC Westover Hills, LLC d/b/a U.S. Renal Care Westover Hills Dialysis	11212 State Highway Bldg Two Suite 100 San Antonio TX 78251	***		
VIRGINIA				
DCA of Ashland, LLC d/b/a U.S. Renal Care Ashland Dialysis	113 N Washington St Ashland VA 23005	***•		
DCA of Warsaw, LLC d/b/a U.S. Renal Care Warsaw Dialysis	4709 Richmond Rd Warsaw VA 22572	**		
Renal CarePartners of Arlington-Alexandria, LLC d/b/a U.S. Renal Care Arlington County Dialysis	2445 Army Navy Dr 2nd Floor Arlington, VA 22206-2905	<b>☆☆●●●</b>		
Renal CarePartners of Fairfax, LLC d/b/a U.S. Renal Care Fairfax Dialysis	3930 Walnut St Fairfax, VA 22030	****		
Renal CarePartners of Reston, LLC d/b/a U.S. Renal Care Reston Dialysis	12330 Pinecrest Rd Reston, VA 20191-1652	***		
Renal CarePartners of Woodbridge, LLC d/b/a U.S. Renal Care Woodbridge Dialysis	14000 Crown Ct Ste 110 Woodbridge, VA 22193-1463	***		
USRC Colonial Heights, LLC d/b/a U.S. Renal Care Colonial Heights Dialysis	1617 Boulevard Ste B&C Colonial Heights, VA 23834 – 2329	***		

Facility Name	Address	Star Rating	
USRC Petersburg, LLC d/b/a U.S. Renal Care Petersburg Dialysis	1964 S. Crater Rd Petersburg, Virginia, 23805	The facility wasn't open for the entire reporting period.	
YOMING			
Wyoming Kidney Center, LLC d/b/a U.S. Renal Care Wyoming Dialysis	1141 Wilkins Cir Casper, WY 82601-1332	CMS determined tha at least one measure for Star rating was not accurate.	

(Information retrieved from http://www.medicare.gov/dialysisfacilitycompare/# on 11/3/15)

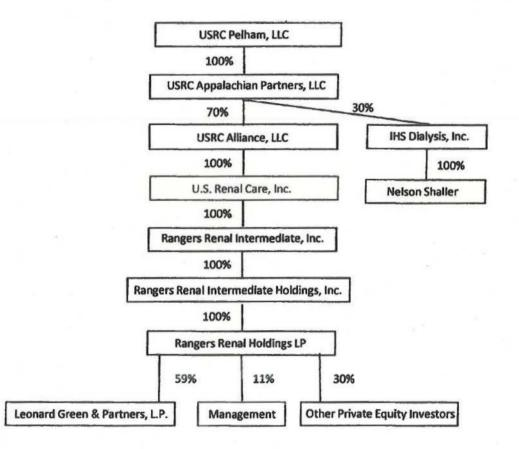
Project# 151070 BFA Attachment A

# Pre-Closing Organizational Chart for Pelham Parkway Dialysis Center



### Project# 151070 BFA Attachment-B

### Post-Closing Organizational Chart for USRC Pelham, LLC (with USRC Pelham, LLC at the top)



# U.S. RENAL CARE, INC. AND SUBSIDIARIES

Consolidated Balance Sheets

December 31, 2013 and 2012

Assets	2013	2012
Cash and cash equivalents Accounts receivable, net of allowances of \$16,612,315 and \$4,623,240 Inventories Other receivables Deferred tax asset Other current assets	\$ 45,946,996 94,398,379 14,671,116 29,551,325 12,634,908 5,757,898	20,046,162 46,296,267 2,402,054 13,736,414 6,529,063 3,333,736
Total current assets	202,960,622	92,343,696
Property and equipment, net Investments in unconsolidated affiliates Amortizable intangibles, net Other intangibles Goodwill Other long-term assets	108,217,337 10,526,186 73,743,730 11,894,000 1,174,682,640 2,686,098	63,153,517 47,236,105 9,900,000 528,701,611 632,326
Total assets	\$ 1,584,710,613	741,967,255
Liabilities and Equity		
Accounts payable Accrued expenses Current portion of long-term debt and capital lease obligations	\$ 11,712,032 82,428,237 13,284,079	4,964,460 27,265,371 4,828,240
Total current liabilities	107,424,348	37,058,071
Long-term debt and capital lease obligations, net of current portion Other long-term liabilities Deferred tax liability	914,727,944 4,078,921 22,938,503	425,517,572 1,721,994 5,128,919
Total liabilities	1,049,169,716	469,426,556
Commitments and contingencies		
U.S. Renal Care, Inc. equity: Common stock (\$0.01 par value. Authorized shares 100; issued and outstanding 100 shares) Additional paid-in capital Accumulated deficit	1 346,429,171 (19,020,074)	1 188,396,314 (18,591,156)
Total U.S. Renal Care, Inc. stockholders' equity	327,409,098	169,805,159
Noncontrolling interests (including redeemable interests with redemption values of \$224,106,533 and \$66,783,721)	208,131,799	102,735,540
Total equity	535,540,897	272,540,699
Total liabilities and equity	\$ 1,584,710,613	741,967,255

### Project # 151070 BFA Attachment-C-Cont

1

#### U.S. RENAL CARE, INC. AND SUBSIDIARIES

#### Consolidated Statements of Operations

#### Year ended December 31, 2013 (Successor), Period from July 4, 2012 to December 31, 2012 (Successor), and Period from January 1, 2012 to July 3, 2012 (Predecessor)

	Succ	essor	Predecessor
	Year ended December 31, 2013	Period from July 4 through December 31, 2012	Period from January 1 through July 3, 2012
Net operating revenues: Net operating revenues before provision for doubtful accounts Less provision for doubtful accounts	\$ 461,592,967 12,107,483	158,611,605 5,990,251	159,345,031 4,877,031
Net operating revenues	 449,485,484	152,621,354	154,468,000
Operating expenses: Patient care costs General and administrative Legal cost/settlement Transaction costs Depreciation and amortization Equity in earnings of unconsolidated affiliates	271,868,473 39,434,219 67,449 5,288,139 34,495,949 (423,219)	98,554,372 14,069,902 7,774,206 19,775,961 11,202,604	97,270,104 20,279,947 39,398 1,005,411 9,330,660
Total operating expenses	350,731,010	151,377,045	127,925,520
Operating income	98,754,474	1,244,309	26,542,480
Interest expense, net Loss on early retirement of debt	47,194,835 20,085,618	18,008,599	13,570,937
Income (loss) before income taxes	31,474,021	(16,764,290)	12,971,543
Income tax provision (benefit)	4,856,516	(5,359,165)	724,922
Net income (loss)	26,617,505	(11,405,125)	12,246,621
Less net income attributable to noncontrolling interests	27,046,423	7,186,031	8,196,651
Net income (loss) attributable to U.S. Renal Care, Inc.	\$ (428,918)	(18,591,156)	4,049,970

### U.S. RENAL CARE, INC. AND SUBSIDIARIES

### Consolidated Balance Sheets

December 31, 2014 and 2013

Assets	2014	2013
Cash and cash equivalents Accounts receivable, net of allowances of \$31,293746 and \$16,612,315 Inventories Other receivables Deferred tax asset Other current assets	\$ 60,289,420 113,440,182 6,111,260 32,868,284 3,774,158 7,003,218	45,946,996 94,398,379 14,671,116 29,551,325 12,634,908 5,757,898
Total current assets	223,486,522	202,960,622
Property and equipment, net Investments in unconsolidated affiliates Amortizable intangibles, net Other intangibles Goodwill Other long-term assets	119,868,834 20,966,855 60,120,062 11,894,000 1,264,142,972 1,868,019	108,217,337 10,526,186 73,743,730 11,894,000 1,174,682,640 2,686,098
Total assets	\$ 1,702,347,264	1,584,710,613
Liabilities and Equity		
Accounts payable Accrued expenses Current portion of long-term debt and capital lease obligations	\$ 12,150,843 55,040,083 11,220,967	11,712,032 82,428,237 13,284,079
Total current liabilities	78,411,893	107,424,348
Long-term debt and capital lease obligations, net of current portion Other long-term liabilities Deferred tax liability	1,227,219,914 1,658,327 22,238,894	914,727,944 4,078,921 22,938,503
Total liabilities	1,329,529,028	1,049,169,716
Commitments and contingencies		
<ul> <li>U.S. Renal Care, Inc. equity: Common stock (\$0.01 par value. Authorized shares 100; issued and outstanding 100 shares) Additional paid-in capital Retained earnings (accumulated deficit)</li> </ul>	1 83,146,633 29,632,250	1 346,429,171 (19,020,074)
Total U.S. Renal Care, Inc. stockholders' equity	112,778,884	327,409,098
Noncontrolling interests (including redeemable interests with redemption values of \$255,931,876 and \$224,106,533)	260,039,352	208,131,799
Total equity	372,818,236	535,540,897
Total liabilities and equity	\$ 1,702,347,264	1,584,710,613

### Project #151070 BFA Attachment D (cont.)

### U.S. RENAL CARE, INC. AND SUBSIDIARIES

Consolidated Statements of Operations

Years ended December 31, 2014 and 2013

\$	696,463,435 23,800,473	462,729,184
\$ _		462,729,184
-		12,107,483
	672,662,962	450,621,701
	389,112,529	271,868,473
	45,551,867	40,570,436
	1,091,008	67,449
	3,510,148	5,288,139
	41,478,591	34,495,949
	(1,958,815)	(423,219)
_	478,785,328	351,867,227
	193,877,634	98,754,474
	69,104,556	47,194,835
2		20,085,618
2	124,773,078	31,474,021
	30,772,535	4,856,516
	94,000,543	26,617,505
~	45,348,219	27,046,423
\$	48,652,324	(428,918)
		389,112,529 45,551,867 1,091,008 3,510,148 41,478,591 (1,958,815) 478,785,328 193,877,634 69,104,556 124,773,078 30,772,535 94,000,543 45,348,219

### IHS Dialysis, Inc - Consolidated Balance Sheet December 31, 2014

		De	cember 2014
Cash		\$	590,190
Net Accounts Receivable			3,339,814
Other Current Assets			4,011,830
Property, plant & equipment			7,305,337
Less: Accumulated depreciation			(4,649,230)
Net PP&E			2,656,107
• TOTAL ASSETS		\$	10,597,941
Accounts Payable	差		1,365,426
Accrued Payroll Liabilities			504,857
Other Accrued Liabilities			5,131,139
TOTAL LIABILITIES	Ser.		7,001,422
Owners' Equity			3,596,519
Total Liabilities & Equity		\$	10,597,941

### Project #151070 BFA Attachment E (cont.)

#### IHS Dialysis, Inc - Consolidated

#### Income Statement

For the Twelve Months Ended December 31, 2014

	Contrast of the local division of the local
	YTD
	12/31/14
Revenue:	
Chronic	17,506,079
Home	2,598,841
Total treatment revenue	20,104,920
Pharmaceutical & other ancillary	3,331,939
Total gross revenue	23,436,859
Revenue adjustments:	
Write offs & bad debts	(1,042,596)
Contractual allowances	(245,545)
Total revenue adjustments	(1,288,141)
Net revenue	22,148,718
*	
Expenses:	
Salaries, wages & benefits:	
Variable salaries & wages	4,032,820
Fixed salaries & wages	3,528,176
Blomed salaries & wages	288,587
Contract	179,741
Total salaries & wages	8,029,324
Benefits & taxes	1,601,225
Total salaries, wages & benefits	9,630,550
Pharmaceutical expenses	3,578,874
Other medical supplies	2,535,838

### Project #151070 BFA Attachment E (cont.)

#### IHS Dialysis, Inc - Consolidated

#### Income Statement

#### For the Twelve Months Ended December 31, 2014

	YTD 12/31/14
Other clinic operating expenses:	
Building rent	1,190,127
Depreciation	589,075
Machine maint & repair	8,952
Facility maint & repair	123,512
Utilities	391,342
Office supplies/minor equip	74,218
Travel & entertainment	116,273
Medical director fees	758,302
Professional fees	1,310,234
Taxes & licenses	48,408
Insurance	173,623
Other	1,474,933
Total other clinic operating expenses	6,259,000
Total operating expenses	22,004,262
Operating income (loss)	144,457
Income taxes	20,500
Net Income (Loss)	\$123,957

### Pelham Pro Forma Balance Sheet

ŧ.

#### Pro Forma Current assets 2,485,168 P&E, net 217,917 Goodwill and Other Intangibles, net 5,771,634 Other assets 3,750 Total assets 8,478,469 Current liabilities 1,705,832 Long Term Debt 250,000 Intercompany Account (5,640,885) Deferred Tax Accounts 32,000 Other Liabilities 3,687 Total liabilities (3,649,367) Stockholders' equity 12,127,836 Total liabilities & Stockholders' equity 8,478,469

### Project# 151070 BFA Attachment-F

1

### Project# 151070 BFA Attachment-G

US Renal Care, Inc. USRC Tonawanda, Inc. Balance Sheet For Years Ending 12/31/12, 12/31/13, & 12/31/14

	Dec 2012	Dec 2013	Dec 2014
Assets			
Current Assets			
Cash	460,896	408,536	229,309
A/R, Net	69,398	172,085	355,358
Other Receivables	309,198	273,747	74,028
Other Current Assets	40,142	35,931	39,285
Total Current Assets	879,634	890,300	697,980
PP&E, Net	-	768,084	490,998
Other Assets	•	1,505	1,505
Total Assets	879,634	1,659,889	1,190,483
Liabilities			
Current Liabilities			
Accounts Payable and Accrued Expenses	81,053	492,749	95,091
Accrued Payroli	20,154	14,796	25,250
Total Current Llabilities	101,207	507,545	120,341
Long Term Liabilities			
Intercompany Payable	(259,225)	23,481	22,870
Total Long Term Liabilities	(259,225)	23,481	22,870
Total Liabilities	(158,018)	531,026	143,212
Equity			
Common Stock	187,000	187,000	41,178
Minority Interest	662,173	729,169	708,170
Retained Earnings	188,480	212,693	297,924
Total Equity	1,037,652	1,128,863	1,047,272
Total Liabilities & Equity	879,634	1,659,889	1,190,483

# Project# 151070 BFA Attachment-G cont

BFA Attachment-G cont		
Dec 2012	Dec 2013	Dec 2014
266,542 371,131		
	388,766 622,604	166,910
		691,123 (59,167) 23,933
16,716	20,578	
734,389	970,225	822,799
0	536,471	351,907
78,746	4,621	4,621
813,135	1,511,316	1,179,327
764,564 18,494	769,181 9,291	40,794 25,380
783,058	778,472	66,173
(158,386)	(34,975)	(493,908)
(158,386)	(34,975)	(493,908)
624,672	743,497	(427,735)
187,000	187,000	96,876
41,851	467,170	955,173
(40,388)	113,649	555,012
188,463	767,819	1,607,061
813,135	1,511,316	1,179,327
	Dec 2012 266,542 371,131 80,000 16,716 734,389 0 78,746 813,135 764,564 18,494 783,058 (158,386) (158,386) (158,386) 624,672 187,000 41,851 (40,388) 188,463	Dec 2012         Dec 2013           266,542         388,766           371,131         622,604           80,000         (61,724)           16,716         20,578           734,389         970,225           0         536,471           78,746         4,621           813,135         1,511,316           764,564         769,181           18,494         9,291           783,058         778,472           (158,386)         (34,975)           (158,386)         (34,975)           (158,386)         (34,975)           187,000         187,000           41,851         467,170           (40,388)         113,649           188,463         767,819

Project # 151070 BFA Attachment-G cont

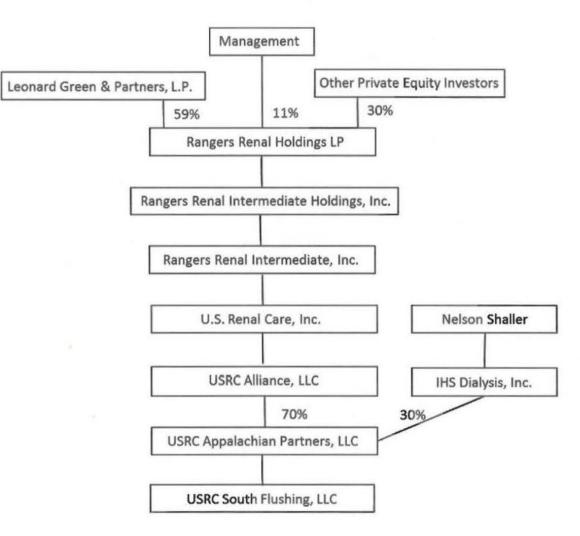
US Renai Care, Inc.

For Years Ending 12/31/12, 12/31/13, & 12/31/14 Dec 2012 Dec 2013 Dec 2014 Assets **Current Assets** Cash 299,400 270,521 632,610 A/R. Net 489,940 639,455 484,359 Other Receivables 209,561 45,518 52,231 **Other Current Assets** 44,384 60,649 64,003 **Total Current Assets** 1,037,704 866,628 1,388,299 PP&E, Net 997,419 666,417 -Other Assets 1,557 1,557 **Total Assets** 1,037,704 1,865,604 2,056,273 Liabilities Current Liabilities . Accounts Payable and Accrued Expenses 509,211 1,052,965 (81,951) **Accrued Payroll** 27,834 36,880 24,268 **Total Current Liabilities** 537,045 1,077,233 (45,071) Long Term Liabilities Intercompany Payable (220,055)(311, 297)(228,330) Total Long Term Liabilities (220,055) (311,297) (228, 330)**Total Liabilities** 316,990 765,936 (273,401) Equity **Common Stock** 187,000 187,000 (51, 580)**Minority Interest** 434,847 710,911 1,458,829 **Retained Earnings** 98,867 201,759 922,426 **Total Equity** 720,714 1,099,670 2,329,675 **Total Liabilities & Equity** 1,037,704 1,865,606 2,056,274

USRC Cheektowaga, Inc. & USRC Cheektowaga Home, Inc.

**Balance Sheet** 

HSP Attachment A – Post-Closing Organizational Chart for USRC South Flushing, LLC



Facility Name	Address	Star Rating
ARKANSAS		
Pine Bluff Dialysis, Inc. d/b/a Kidney Center of McGehee	610 Holly St Mc Gehee, AR 71654-2109	****
Pine Bluff Dialysis, Inc. d/b/a Pine Bluff - U.S. Renal Care	2800 W 28th Street Pine Bluff, AR 71603	****
U.S. Renal Care of Northeast Arkansas LLC d/b/a Paragould - U.S. Renal Care	901 W Kingshighway Paragould, AR 72450	****
CALIFORNIA		
300 S. Robertson Dialysis, LLC d/b/a U.S. Renal Care Westside Dialysis	300 S Robertson Blvd Los Angeles, CA 90048-3806	CMS determined that at least one measure for Star rating was not accurate.
Barnny Jepp, LLC d/b/a U.S. Renal Care Grand Avenue Dialysis	1400 S Grand Ave 105 Los Angeles CA 90015-3048	CMS determined that at least one measure for Star rating was not accurate.
Briggsmore Kidney Center, LLC d/b/a U.S. Renal Care Parkway Dialysis	2200 Plaza Pkwy Suites B1-B4 Modesto CA 95350-6222	***
Carson-Avalon Dialysis, LLC d/b/a U.S. Renal Care Carson Dialysis	930 E Dominguez St Ste B, C, D Carson, CA 90746-3625	****
Gala Dialysis, LLC	1666 W 3rd St Los Angeles, CA 90017-1138	****
Innovative Dialysis Center of Northridge, LLC d/b/a U.S. Renal Care Northridge Dialysis	18546 Roscoe Blvd Ste 108 Northridge CA 91324-4667	***
Innovative Dialysis Center of Verdugo Hills, LLC d/b/a U.S. Renal Care Verdugo Hills Dialysis	1808 Verdugo Blvd Ste 200 Glendale, CA 91208-1477	****
Innovative Dialysis Center of West Los Angeles, LLC d/b/a U.S. Renal Care West Los Angeles Dialysis	1801 S La Cienega Blvd Ste 100 Los Angeles, CA 90035-4660	***
Innovative Dialysis Centers of La Jolla, LLC d/b/a U.S. Renal Care Chula Vista Home Dialysis	2082 Otay Lakes Rd Ste A-1 Chula Vista, CA 91915-1367	Not enough data available to calculate a star rating.
Innovative Dialysis Centers of La Jolla, LLC d/b/a U.S. Renal Care Chula Vista Dialysis	2084 Otay Lakes Rd, Ste 101 Chula Vista CA 91915	Not enough data available to calculate a star rating.
Innovative Dialysis of Patterson, LLC d/b/a U.S. Renal Care Patterson Dialysis	1700 Keystone Pacific Highway, Suite A-1 Patterson, CA 95363	The facility wasn't open for the entire reporting period.
Kidney Center of Los Angeles, LLC d/b/a U.S. Renal Care Los Angeles Dialysis	1125 W Sixth St Ste 101 Los Angeles, CA 90017-1896	****
Kidney Center of Panorama City, Inc. d/b/a U.S. Renal Care Panorama City Dialysis	14600 W. Roscoe Blvd Panorama City, CA 91402	****

Facility Name	Address	Star Rating
Kidney Center of Sherman Oaks, Inc. d/b/a U.S. Renal Care Sherman Oaks Dialysis	4955 Van Nuys Blvd Ste # 111 Sherman Oaks, CA 91403-1850	****
Kidney Center of Van Nuys, Inc. d/b/a U.S. Renal Care Van Nuys Dialysis	14624 Sherman Way Ste # 106 Van Nuys, CA 91405-2287	**
Long Beach Dialysis Center, LLC d/b/a U.S. Renal Care Long Beach Dialysis	1045 Atlantic Ave Ste 108 Long Beach, CA 90813-3414	<b>☆☆●●●</b>
Metropolitan Dialysis Center, LLC d/b/a U.S. Renal Care Rosemead Dialysis	3100 Del Mar Ave Rosemead CA 91770-2326	***
Modesto Kidney Center, LLC d/b/a U.S. Renal Care Modesto Dialysis	305 E Granger Ave Modesto CA 95350-4345	<b>☆☆●●●</b>
Montebello Dialysis Center, LLC d/b/a U.S. Renal Care Montebello Dialysis	433 N. 4th Street, Ste Montebello CA 90640	***
Monterey Peninsula Dialysis, LLC d/b/a U.S. Renal Care Monterey Dialysis	2066 Fremont St Monterey, CA 93940-5237	***•
Northridge Dialysis Center, LLC	9325 Reseda Blvd Northridge , CA 91324-2983	CMS determined that at least one measure for Star rating was not accurate.
Oakdale Kidney Center, LLC d/b/a U.S. Renal Care Oakdale Dialysis	1405 W F St Oakdale, CA 95361-3573	****
Pacific South Bay Dialysis, LLC d/b/a U.S. Renal Care Earl Street Dialysis	20911 Earl Street Suite 160 Torrance, CA 90503	***•
Pacific South Bay Dialysis, LLC d/b/a U.S. Renal Care Gardena Dialysis	1045 W Redondo Beach Blvd Ste 105 Gardena, CA 90247-4184	***
Pacific South Bay Dialysis, LLC d/b/a U.S. Renal Care Lomita Dialysis	1830 Lomita Blvd Lomita, CA 90717-1906	****
Pacific South Bay Dialysis, LLC d/b/a U.S. Renal Care Redondo Beach Dialysis	514 N Prospect Ave Redondo Beach, CA 90277-3036	<b>☆☆●●●</b>
Pacific South Bay Dialysis, LLC d/b/a U.S. Renal Care Skypark Dialysis	3295 Skypark Dr Torrance, CA 90505-5004	**
Pacific South Bay Dialysis, LLC d/b/a U.S. Renal Care Pacific Gateway Dialysis	1149 W 190th St Ste 1004 Gardena, CA 90248-4321	**
Renal CarePartners of Los Angeles, Inc. d/b/a U.S. Renal Care Culver City Dialysis	9808 Venice Blvd Ste 200 Culver City, CA 90232-6809	<b>☆☆</b> ●●●
Simi Dialysis Center, LLC	1407 E Los Angeles Ave Ste G & H Simi Valley, CA 93065-2863	CMS determined that at least one measure for Star rating was not accurate.
Sylmar Dialysis, LLC	12151 San Fernando Road Sylmar, CA 91342	The facility wasn't open for the entire reporting period.

Facility Name	Address	Star Rating
Torrance Dialysis Center, LLC d/b/a U.S. Renal Care Torrance Dialysis	20430 Hawthorne Blvd Torrance, CA 90503-2404	****
West Coast Dialysis Center, LLC d/b/a U.S. Renal Care West Coast Dialysis	3780 Kilroy Airport Way Ste 110 Long Beach, CA 90806-2458	****
LORIDA	•	
RCP Home Program, Inc. d/b/a U.S. Renal Care Davie Dialysis	4970 SW 52nd Street Suite 302 Davie FL 33314-5524	<b>☆☆●●●</b>
Renal CarePartners at Memorial West, LLC d/b/a U.S. Renal Care Memorial West Dialysis	601 N Flamingo Road Ste 109 Hollywood, FI 33028	****
Renal CarePartners of Delray Beach, LLC d/b/a U.S. Renal Care Delray Beach Dialysis	15300 Jog Rd Unit 104-106 Delray Beach, FL 33446-2164	****
Renal CarePartners of West Palm Beach, LLC d/b/a U.S. Renal Care West Palm Beach Dialysis	300 Executive Center Dr Ste 101 West Palm Beach FL 33401-4842	**
EORGIA		
DCA of Adel, LLC d/b/a U.S. Renal Care Adel Dialysis	701 N. Hutchinson Ave Adel, GA 31620	***
DCA of Calhoun, LLC d/b/a U.S. Renal Care Calhoun Dialysis	105 Professional Pl Calhoun GA 30701	****
DCA of Central Valdosta, LLC d/b/a U.S. Renal Care Central Valdosta Dialysis	506 N. Patterson St Valdosta GA 31601	***•
DCA of Fitzgerald, LLC d/b/a U.S. Renal Care Fitzgerald Dialysis	402 S Grant St Fitzgerald GA 31750	****
DCA of Hawkinsville, LLC d/b/a U.S. Renal Care Hawkinsville Dialysis	292 Industrial BLvd Suite 100 Hawkinsville GA 31036	***•
Innovative Dialysis Centers of La Grange, LLC d/b/a U.S. Renal Care LaGrange Dialysis	1300 Lafayette Pkwy Ste D Lagrange, GA 30241-2612	****
DCA of Royston, LLC d/b/a U.S. Renal Care Royston Dialysis	611 Cook St Royston GA 30662	***•
DCA of SO GA, LLC d/b/a U.S. Renal Care South Georgia Dialysis	3564 N Crossing Cir Ste A Valdosta GA 31602	***
Innovative Dialysis Centers of La Grange, LLC d/b/a U.S. Renal Care LaGrange Dialysis	1300 Lafayette Pkwy Ste D Lagrange, GA 30241-2612	****
Innovative Home Dialysis of Georgia LLC d/b/a U.S. Renal Care Georgia Home Dialysis	3753 Marietta Hwy Suite 100 Canton GA 30114	Not enough data available to calculate a star rating.
Renal CarePartners of Cumming, LLC d/b/a U.S. Renal Care Cumming Dialysis	1370 Buford Hwy Ste 112 Cumming, GA 30041-2723	***•
Renal CarePartners of Dahlonega, LLC d/b/a U.S. Renal Care Dahlonega Dialysis	73 Maxwell Ln Ste 3 Dahlonega, GA 30533-7146	Facility Information Not Available
Renal CarePartners of Dunwoody, Inc. d/b/a U.S. Renal Care Dunwoody Dialysis	7840 Roswell Rd Suite 310 Sandy Springs, GA 30350-4889	****

Facility Name	Address	Star Rating
Renal CarePartners of Griffin, LLC d/b/a U.S. Renal Care Griffin Dialysis	1837 W McIntosh Rd Griffin, GA 30223-1787	***
Renal CarePartners of Roswell, LLC d/b/a U.S. Renal Care Roswell Dialysis	11660 Alpharetta Hwy Ste 650 Roswell, GA 30076-4968	***
USRC Dalton, LLC d/b/a U.S. Renal Care Dalton Dialysis	1009 Professional Blvd Dalton GA 30720-2506	☆☆●●●
USRC Murray County, LLC d/b/a U.S. Renal Care Murray County Dialysis	108 Hospital Dr Chatsworth GA 30705-2058	***
USRC Valdosta Home Program, LLC	3564 N Crossing Cir Ste A Valdosta GA 31602	***
USRC Winder, LLC d/b/a U.S. Renal Care Winder Dialysis	429 Loganville Highway Ste 105 Winder, Georgia 30680-4014	The facility wasn't open for the entire reporting period.
GUAM		
Renal Centers of Guam, LLC d/b/a U.S. Renal Care Dededo Dialysis	600 Harmon Loop Rd Dededo, GU 96929-6536	***
RSA-Guam, LLC d/b/a U.S. Renal Care Sinajana Dialysis	736 Route 4 Sinajana, GU 96910	***
RSA-Guam, LLC d/b/a U.S. Renal Care Tamuning Dialysis	633 Gov Carlos G Camacho Rd Ste 106 Tamuning, GU 96913-3143	CMS determined that at least one measure for Star rating was not accurate.
RSA-Tumon, LLC d/b/a U.S. Renal Care Tumon Dialysis	1406 N Marine Corp Dr Upper Tumon, GU 96913-1406	***•
ILLINOIS		
Northwestern Medical Faculty Foundation Dialysis Center, LLC	C 201 E. Huron, Suite 12-240, Chicago, IL 60611	****
USRC Advanced Home Therapies, LLC d/b/a U.S. Renal Care Advanced Home Therapies Downers G	1201-A Butterfield Road brove Downers Grove, IL 60515	Not enough data available to calculate a star rating.
USRC Oak Brook, LLC d/b/a U.S. Renal Care Oak Brook Dialysis	1201-B Butterfield Road Downers Grove, IL 60515	****
USRC Streamwood, LLC d/b/a U.S. Renal Care Streamwood Dialysis	149 E Irving Park Rd Streamwood IL 60107	***•
USRC Villa Park, LLC d/b/a U.S. Renal Care Villa Park Dialysis	200 E North Ave Villa Park IL 60181-1221	***•
USRC VP Home, LLC d/b/a U.S. Renal Care Villa Park Home Dialysis Program	202 E North Ave Villa Park IL 60181-1221	***
MARYLAND	•	•
DCA of Chesapeake, LLC d/b/a U.S. Renal Care Chesapeake Dialysis	305 College Parkway Arnold MD 21012	***

Facility Name	Address	Star Rating	
DCA of Chevy Chase, LLC d/b/a U.S. Renal Care Chevy Chase Dialysis	3 Bethesda Metro Center Suite B-005 Bethesda, MD 20814	☆☆☆☆●	
DCA of Hyattsville, LLC d/b/a U.S. Renal Care Hyattsville Dialysis	4920 LaSalle Road Hyattsville, MD 20782	****	
DCA of North Baltimore, LLC d/b/a U.S. Renal Care North Baltimore Dialysis	2700 N Charles St Suite 102 Baltimore MD 21218	****	
DCA of Rockville, LLC d/b/a U.S. Renal Care Rockville Dialysis	11800 Nebel St Rockville MD 20852	***	
DCA of West Baltimore, LLC d/b/a U.S. Renal Care West Baltimore Dialysis	22 S Athol St Baltimore MD 21229	****	
Renal CarePartners of Prince Frederick, LLC d/b/a U.S. Renal Care Prince Frederick	205 Steeple Chase Dr Ste 201 Prince Frederick, MD 20678-4053	***	
USRC Bethesda, LLC d/b/a U.S. Renal Care Bethesda Dialysis	4701 Sangamore Rd, Ste P017 Bethesda, MD 20816	***•	
MISSOURI			
Renal Services of America, Inc. d/b/a U.S. Renal Care Creve Coeur Dialysis	1009 Executive Parkway Dr Creve Coeur, MO 63141-6324	<b>☆☆●●●</b>	
Renal Services of America, Inc. d/b/a U.S. Renal Care Ellisville Dialysis	257 Clarkson Rd Ellisville, MO 63011-2219	***•	
Renal Services of America, Inc. d/b/a U.S. Renal Care Fenton Dialysis	850 Horan Dr Fenton, MO 63026-2408	***	
RSA-St. Louis, LLC d/b/a U.S. Renal Care St Charles Dialysis	2655 Muegge Rd Ste 101 & 102 Saint Charles, MO 63303-3145	***	
USRC Ferguson, LLC d/b/a U.S. Renal Care Ferguson Dialysis	800 Chambers Rd Ferguson, MO 63135	****	
USRC West County, LLC d/b/a U.S. Renal Care West County Dialysis	13190 South Outer Forty Rd Town and Country, MO 63017	****	
NEW JERSEY	· · ·		
DCA of Vineland, LLC d/b/a U.S. Renal Care Vineland Dialysis	1450 East Chestnut Ave Bldg 2 Suite C Vineland NJ 08361	***	
NEW MEXICO			
Red Rocks Dialysis, LLC d/b/a U.S. Renal Care Crownpoint Dialysis	Junction of Highway 371 & Route 9 Crownpoint, NM 87313	****	
Red Rocks Dialysis, LLC d/b/a U.S. Renal Care Gallup Dialysis	725 Hospital Dr Gallup, NM 87301-5682	****	
Red Rocks Dialysis, LLC d/b/a U.S. Renal Care Zuni Dialysis	#20 DAve Zuni, NM 87327	****	
Red Rocks Dialysis, LLC d/b/a U.S. Renal Care Gallup PD Dialysis	1801 Redrock Dr Gallup, NM 87301		

Facility Name	Facility Name Address	
USRC Cheektowaga, Inc. d/b/a U.S. Renal Care Cheektowaga Dialysis	2875 Union Rd Suite 13 C/D Cheetowaga NY 14225	****
USRC Williamsville, Inc. d/b/a U.S. Renal Care Williamsville Dialysis	7964 Transit Rd Suite 8-A Williamsville NY 14221	***
USRC Tonawanda, Inc. d/b/a U.S. Renal Care Tonawanda Dialysis	3161 Eggert Rd Tonawanda NY 14150	★★★★●
ОНЮ		
Blanchard Valley Dialysis Services, LLC d/b/a Blanchard Valley Dialysis Services	1717 Medical Blvd Findlay, OH 45840-1338	***
DCA of Cincinnati, LLC d/b/a U.S. Renal Care Mt Healthy Dialysis	7600 Affinity Pl Mt Healthy OH 45231	****
DCA of Columbus, LLC d/b/a U.S. Renal Care Columbus Dialysis	2360 Citygate Dr Columbus OH 43219	Facility Information Not Available
DCA of Delaware County, LLC d/b/a U.S. Renal Care Delaware County Dialysis	1788 Columbus Pike Delaware OH 43015	<b>☆☆●●●</b>
DCA of Eastgate, LLC d/b/a U.S. Renal Care Eastgate Dialysis	4600 Beechwood Rd Suite 900 Cincinnati OH 45244	****
DCA of Kenwood, LLC d/b/a U.S. Renal Care Kenwood Dialysis	5150 E Galbraith Rd Cincinnati OH 45236	* • • • •
DCA of Norwood, LLC d/b/a U.S. Renal Care Norwood Dialysis	1721 Tennessee Ave Cincinnati OH 45229	****
DCA of Toledo, LLC d/b/a U.S. Renal Care Bowling Green Dialysis	1037 Conneaut Ave Suite 101 Bowling Green OH 43402	****
Defiance Dialysis Center, Ltd. d/b/a U.S. Renal Care Defiance Dialysis	220 Stadium Dr Defiance, OH 43512-4609	****
Dialysis Centers of Greater Toledo, LLC d/b/a U.S. Renal Care Sylvania Dialysis	7635 Sylvania Ave Sylvania, OH 43560-9517	****
Dialysis Centers of Northwest Ohio, Ltd. d/b/a U.S. Renal Care Alexis Dialysis	5719 Jackman Rd Toledo OH 43613-2332	****
Dialysis Centers of Northwest Ohio, Ltd. d/b/a U.S. Renal Care Fremont Dialysis	2400 Enterprise St Fremont OH 43420-8550	***
Dialysis Centers of Northwest Ohio, Ltd. d/b/a U.S. Renal Care Wildwood Dialysis	2249 N Reynolds Rd Toledo, OH 43615-2835	***
Innovative Dialysis Systems of Toledo, Ltd. d/b/a U.S. Renal Care Northwest Ohio	3829 Woodley Rd Bldg C-12 Toledo, OH 43606-1171	**
Innovative Dialysis Systems of Toledo, Ltd. d/b/a U.S. Renal Care Talmadge Road Dialysis	4447 Talmadge Rd Ste E Toledo, OH 43623-3517	***
USRC Barberton, LLC d/b/a U.S. Renal Care Barberton Dialysis	33 3rd St SE Ste 100 Barberton OH 44203-4284	***

Facility Name	Address	Star Rating	
USRC Norton Home Therapies, LLC	3300 Greenwich Rd Ste 13 Norton OH 44203-5780	Not enough data available to calculate a star rating.	
OKLAHOMA			
USRC Grove, LLC d/b/a U.S. Renal Care Grove Dialysis	1200 NEO Loop Suite B&C Grove OK 74344	***•	
OREGON			
Dialysis Centers of Oregon, LLC d/b/a U.S. Renal Care Gresham Dialysis	1360 E Powell Blvd Gresham, OR 97030 -8004	**	
East Portland Peritoneal Dialysis Clinic, LLC d/b/a U.S. Renal Care East Portland Home	11300 NE Halsey St Ste 220 Portland, OR 97220-2058	☆☆☆☆●	
RSA-Portland, LLC d/b/a U.S. Renal Care Portland Dialysis	10595 SE Stark St Portland, OR 97216-2747	***	
Tillamook Dialysis Center, LLC d/b/a U.S. Renal Care Tillamook Dialysis	1000 3RD St Tillamook, OR 97141-3430	***•	
PENNSYLVANIA			
DCA of Camp Hill, LLC d/b/a U.S. Renal Care Camp Hill Dialysis	158 S 32nd St Suite 19 Camp Hill PA 17011	☆☆●●●	
DCA of Carlisle, Inc. d/b/a U.S. Renal Care Carlisle Dialysis	101 Noble Blvd Suite 103 Carlisle PA 17013	****	
DCA of Chambersburg, Inc. d/b/a U.S. Renal Care Chambersburg Dialysis	765 54th Ave, Park 5th Ave Professional Center Suite A Chambersburg PA 17201	****	
DCA of Mechanicsburg, LLC d/b/a U.S. Renal Care Mechanicsburg Dialysis	120 South Filbert St Mechanicsburg PA 17055	****	
DCA of Wellsboro, LLC. d/b/a U.S. Renal Care Wellsboro Dialysis	70 Plaza Ln Wellsboro PA 16901	***	
DCA of York, LLC d/b/a U.S. Renal Care York Dialysis	1975 Kenneth Rd York PA 17408	****	
Keystone Kidney Care, LLC d/b/a U.S. Renal Care Bedford Dialysis	141 Memorial Dr Everett PA 15537	****	
Keystone Kidney Care, LLC d/b/a U.S. Renal Care Huntingdon Dialysis	820 Bryan St Suite 4 Huntingdon PA 16652	**	
Renal CarePartners of Philadelphia, LLC d/b/a U.S. Renal Care Philadelphia Dialysis	2910 S 70th St Unit 3A Philadelphia, PA 19142-2505	****	
Renal CarePartners of St. Mary's, LLC d/b/a U.S. Renal Care St. Mary's Dialysis	753 Johnsonburg Rd St. Mary's, PA 15857-3417	***	
USRC Altoona, LLC d/b/a U.S. Renal Care Altoona Dialysis	118 E Chestnut Ave Altoona PA 16601	****	

Facility Name	Facility Name Address Star R	
USRC Central York, LLC d/b/a U.S. Renal Care Central York Dialysis	1920 Queenswood Rd Ste 100 York, PA 17403	****
USRC Hanover, LLC d/b/a U.S. Renal Care Hanover Dialysis	191 Wilson Avenue Hanover, PA 17331-1469	Facility Information Not Available
USRC Pottstown, LLC d/b/a U.S. Renal Care Pottstown Dialysis	5 S Sunnybrook Rod Suite 500 Pottstown PA 19464	****
SOUTH CAROLINA		
DCA of Barnwell, LLC d/b/a U.S. Renal Care Barnwell Dialysis	10708 Marlboro Ave Barnwell SC 29812	☆☆☆☆●
DCA of Edgefield, LLC d/b/a U.S. Renal Care Edgefield Dialysis	306 Main St Edgefield SC 29824	☆☆☆☆●
DCA of South Aiken, LLC d/b/a U.S. Renal Care South Aiken Dialysis	169 Crepe Myrtle Dr Aiken SC 29803	****
USRC North Aiken, LLC d/b/a U.S. Renal Care North Aiken Dialysis	208 University Parkway Ste 208 Aiken, SC 29801	***
TEXAS		-
Renal CarePartners of Amarillo, LLC d/b/a U.S. Renal Care Amarillo Dialysis	1915 S Coulter St Ste B Amarillo, TX 79106-3706	****
RSA-Schertz, LLP d/b/a U.S. Renal Care Schertz Dialysis	5000 Baptist Health Dr Ste 124 Schertz, TX 78154-1194	☆☆☆☆●
RSA-South Plains, LLP d/b/a U.S. Renal Care Lubbock Dialysis	3801 21st St Lubbock, TX 79410-1006	***
U.S. Renal Care Boerne, LLC d/b/a U.S. Renal Care Boerne Dialysis	1595 South Main Suite 107 Boerne, TX 78006	****
U.S. Renal Care Home Therapies, LLC	1313 La Concha Ln Houston, TX 77054-1809	****
USRC Atascosa County Dialysis, LLC d/b/a U.S. Renal Care Atascosa County Dialysis	1320 W Oaklawn Rd Ste G&H Pleasanton, TX 78064-4304	***
USRC Azle, LP d/b/a U.S. Renal Care Tarrant Dialysis Azle	605 Northwest Parkway Suite 1 Azle TX 76020	**
USRC Bryant Irvin, L.P. d/b/a U.S. Renal Care Tarrant Dialysis Bryant Irvin	5729 Bryant Irvin Rd, Fort Worth TX 76132	Not enough data available to calculate a star rating.
USRC Canton, LLC d/b/a U.S. Renal Care Canton Dialysis	400 Highway 243 Suite 14 Canton TX 75103	****
USRC Cleburne, LP d/b/a U.S. Renal Care Tarrant Dialysis Cleburne	1206 W Henderson Suite A Cleburne TX 76033	***•
USRC College Partnership, LP d/b/a Baylor College of Medicine - Scott Street Dialysis	6120 Scott Street Ste F Houston TX 77021	***

Facility Name	cility Name Address		Facility Name Address	
USRC Delta, LP d/b/a U.S. Renal Care Delta Dialysis	400 East Edinburg Blvd Elsa, TX 78543	****		
USRC Downtown San Antonio, LLC d/b/a U.S. Renal Care Downtown San Antonio Dialysis	343 W Houston St Ste 209 San Antonio TX 78205	***		
USRC Eagle Pass, LLC d/b/a U.S. Renal Care Maverick County Dialysis	3420 Amy Street Eagle Pass, TX 78852	***		
USRC East Ft Worth LP d/b/a U.S. Renal Care Tarrant Dialysis East Fort Worth	6450 Brentwood Stair Rd Fort Worth Texas 76112	****		
USRC East Plano, LLC d/b/a U.S. Renal Care East Plano Dialysis	2721 Dobie Dr Plano TX 75074	Facility Information Not Available		
USRC Edinburg, LP d/b/a U.S. Renal Care Edinburg Dialysis	206 Conquest Edinburg, TX 78539	***		
USRC Kingwood, LP d/b/a U.S. Renal Care Kingwood Dialysis	24006 Hwy 59 North Kingwood TX 77339	***		
USRC Laredo South LP d/b/a U.S. Renal Care Laredo South Dialysis	4602 Ben Cha Road Laredo, TX 78041	***•		
USRC Laredo, LP d/b/a U.S. Renal Care Laredo Dialysis	6801 McPherson Road Suite 107 Laredo, TX 78041	***•		
USRC McAllen, LP d/b/a U.S. Renal Care McAllen Dialysis	1301 East Ridge Road Suite C McAllen, TX 78503	***•		
USRC Medina County Dialysis, LLC d/b/a U.S. Renal Care Medina County Dialysis	3202 Avenue G Hondo, TX 78861	****		
USRC Flower Mound, L.P. d/b/a U.S. Renal Care Tarrant Dialysis Flower Mound	785 Cross Timbers, Suite 145 Flower Mound, TX 75028-1394	Not enough data available to calculate a star rating.		
USRC Friendswood Dialysis, LLC d/b/a U.S. Renal Care Friendswood Dialysis	3324 E FM 528 Friendswood TX 77546	**		
USRC Gateway Dialysis, LLC d/b/a U.S. Renal Care Gateway Dialysis	230 Knoll Wood Drive San Antonio, TX 78227	***		
USRC Granbury, LP d/b/a U.S. Renal Care Tarrant Dialysis Granbury	3301 E Hwy 377 Ste 170 Granbury TX 76049	****		
USRC Harlingen, LP d/b/a U.S. Renal Care Harlingen Dialysis	4302 E. Sesame Drive Harlingen, TX 78550	***		
USRC Keller, L.P. d/b/a U.S. Renal Care Tarrant Dialysis Keller	4420 Heritage Trace Pkwy, Suite 312 Fort Worth TX 76244-8903	Not enough data available to calculate a star rating.		
USRC Kingwood, LP d/b/a U.S. Renal Care Kingwood Dialysis	24006 Hwy 59 North Kingwood TX 77339	***		
USRC Laredo South LP d/b/a U.S. Renal Care Laredo South Dialysis	4602 Ben Cha Road Laredo, TX 78041	***•		

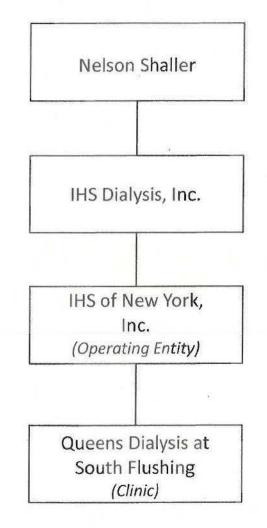
Facility Name	Address	Star Rating
USRC Laredo, LP d/b/a U.S. Renal Care Laredo Dialysis	6801 McPherson Road Suite 107 Laredo, TX 78041	***
USRC McAllen, LP d/b/a U.S. Renal Care McAllen Dialysis	1301 East Ridge Road Suite C McAllen, TX 78503	***
USRC Mid Valley Weslaco LP d/b/a U.S. Renal Care Mid Valley Weslaco Dialysis	1005 South Airport Drive Weslaco, TX 78596	★★★★●
USRC Mineral Wells, LP d/b/a U.S. Renal Care Tarrant Dialysis Mineral Wells	2611 Highway 180 West Mineral Wells TX 76067	***•
USRC Mission, LP d/b/a U.S. Renal Care Mission Dialysis	1300 S Bryan Rd Suite 107 Mission, TX 78572-6626	****
USRC N Richland Hills LP d/b/a U.S. Renal Care Tarrant Dialysis North Richland Hills	6455 Hilltop Drive Suite 112 North Richland Hills, TX 76180-6039	***•
USRC North Dallas, LLC d/b/a U.S. Renal Care North Dallas Dialysis	10740 N Central Expy Ste 150 Dallas, TX 75231	The facility wasn't open for the entire reporting period.
USRC Plano, LLC d/b/a U.S. Renal Care Plano Dialysis	4108 W 15th St Ste 100 Plano, TX 75093	Not enough data available to calculate a star rating.
USRC Rio Grande LP d/b/a U.S. Renal Care Rio Grande Dialysis	2787 Pharmacy Road Rio Grande City, TX 78582	<b>☆☆</b> ●●●
USRC SA Bandera Road LLC d/b/a U.S. Renal Care Bandara Road Dialysis	7180 Bandera Road San Antonio, TX 78238	***
USRC SA Houston Street, LLC d/b/a U.S. Renal Care Houston Street Dialysis	2011 East Houston Street Suite 102d San Antonio, TX 78202	<b>☆☆●●●</b>
USRC SA Pleasanton Road, LLC d/b/a U.S. Renal Care Pleasanton Road Dialysis	1515 Pleasanton Road San Antonio, TX 78221	****
USRC SA Tri County LLC d/b/a U.S. Renal Care Tri County Dialysis	14832 Main Street Lytle, TX 78052	***
USRC San Antonio Home Therapies, LLC	343 West Houston St Ste 105 San Antonio TX 78205	Not enough data available to calculate a star rating.
USRC San Benito Dialysis Ltd d/b/a U.S. Renal Care San Benito Dialysis	295 North Sam Houston San Benito, TX 78586	***•
USRC South San Antonio, LLC d/b/a U.S. Renal Care South San Antonio	137 Palo Alto Rd San Antonio, TX 78211	Not enough data available to calculate a star rating.
USRC SW Ft Worth LP d/b/a U.S. Renal Care Tarrant Dialysis Southwest Fort Worth	5127 Old Granbury Road Fort Worth, TX 76133-2017	***

Facility Name	Address	Star Rating
USRC Tarrant, LP d/b/a U.S. Renal Care Tarrant Dialysis Arlington	203 West Randol Mill Road Arlington, TX 76011	***
USRC Tarrant LP d/b/a U.S. Renal Care Tarrant Dialysis Central Fort Worth	4201 East Berry Street Suite 8 Fort Worth, TX 76105	***
USRC Tarrant LP d/b/a U.S. Renal Care Tarrant Dialysis Fort Worth	501 College, Suite 100 Fort Worth, TX 76104	***
USRC Tarrant LP d/b/a U.S. Renal Care Tarrant Dialysis Grand Prairie	1006 North Carrier Parkway Grand Prairie, TX 75050	****
USRC Tarrant LP d/b/a U.S. Renal Care Tarrant Dialysis Mansfield	1800 Hwy 157 North Suite 101 Mansfield, TX 76063-3930	***•
USRC Tarrant LP d/b/a U.S. Renal Care Tarrant Dialysis North Fort Worth	1978 Ephriham Avenue Fort Worth, TX 76106-6670	***•
USRC Tarrant LP d/b/a U.S. Renal Care Tarrant Dialysis South Fort Worth	12201 Bear Plaza Burleson, TX 76028	***•
USRC Tarrant, LP d/b/a U.S. Renal Care Tarrant Dialysis Tarrant County	501 College, Suite 200 Fort Worth, TX 76104	****
USRC Valley McAllen LP d/b/a U.S. Renal Care Valley McAllen Dialysis	2000 S. Cynthia McAllen, TX 78503	***•
USRC Weatherford LP d/b/a U.S. Renal Care Tarrant Dialysis Weatherford	504 Santa Fe Drive Weatherford, TX 76086-6503	***•
USRC West Fort Worth Dialysis LP d/b/a U.S. Renal Care Tarrant Dialysis West Fort Worth	1704 S Cherry Lane Suite 200 White Settlement, TX 76108-3629	***
USRC Westover Hills, LLC d/b/a U.S. Renal Care Westover Hills Dialysis	11212 State Highway Bldg Two Suite 100 San Antonio TX 78251	***•
VIRGINIA		
DCA of Ashland, LLC d/b/a U.S. Renal Care Ashland Dialysis	113 N Washington St Ashland VA 23005	***•
DCA of Warsaw, LLC d/b/a U.S. Renal Care Warsaw Dialysis	4709 Richmond Rd Warsaw VA 22572	**
Renal CarePartners of Arlington-Alexandria, LLC d/b/a U.S. Renal Care Arlington County Dialysis	2445 Army Navy Dr 2nd Floor Arlington, VA 22206-2905	**
Renal CarePartners of Fairfax, LLC d/b/a U.S. Renal Care Fairfax Dialysis	3930 Walnut St Fairfax, VA 22030	****
Renal CarePartners of Reston, LLC d/b/a U.S. Renal Care Reston Dialysis	12330 Pinecrest Rd Reston, VA 20191-1652	***
Renal CarePartners of Woodbridge, LLC d/b/a U.S. Renal Care Woodbridge Dialysis	14000 Crown Ct Ste 110 Woodbridge, VA 22193-1463	***
USRC Colonial Heights, LLC d/b/a U.S. Renal Care Colonial Heights Dialysis	1617 Boulevard Ste B&C Colonial Heights, VA 23834 – 2329	***•

Facility Name	Address	Star Rating
USRC Petersburg, LLC d/b/a U.S. Renal Care Petersburg Dialysis	1964 S. Crater Rd Petersburg, Virginia, 23805	The facility wasn't open for the entire reporting period.
WYOMING		
, , , , , , , , , , , , , , , , , , ,	1141 Wilkins Cir	CMS determined that at least one measure for Star rating was not accurate.

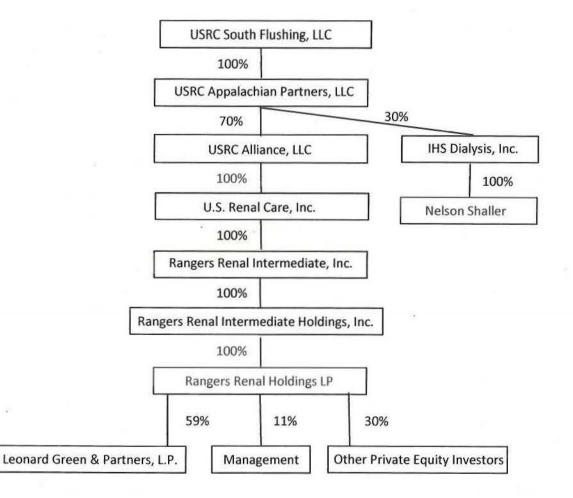
### Project# 151072 BFA Attachment-A

# Pre-Closing Organizational Chart for Queens Dialysis at South Flushing



### Post-Closing Organizational Chart for USRC South Flushing, LLC (with USRC South Flushing, LLC at the top)

Project# 151072 BFA Attachment-B



Project#151072 BFA Attachment-C

### U.S. RENAL CARE, INC. AND SUBSIDIARIES

Consolidated Balance Sheets

December 31, 2013 and 2012

Assets		2013	2012
Cash and cash equivalents Accounts receivable, net of allowances of \$16,612,315 and \$4,623,240 Inventories Other receivables Deferred tax asset Other current assets	\$	45,946,996 94,398,379 14,671,116 29,551,325 12,634,908 5,757,898	20,046,162 46,296,267 2,402,054 13,736,414 6,529,063 3,333,736
Total current assets		202,960,622	92,343,696
Property and equipment, net Investments in unconsolidated affiliates Amortizable intangibles, net Other intangibles Goodwill Other long-term assets		108,217,337 10,526,186 73,743,730 11,894,000 1,174,682,640 2,686,098	63,153,517 47,236,105 9,900,000 528,701,611 632,326
Total assets	\$	1,584,710,613	741,967,255
Liabilities and Equity			
Accounts payable Accrued expenses Current portion of long-term debt and capital lease obligations	\$	11,712,032 82,428,237 13,284,079	4,964,460 27,265,371 4,828,240
Total current liabilities	4	107,424,348	37,058,071
Long-term debt and capital lease obligations, net of current portion Other long-term liabilities Deferred tax liability		914,727,944 4,078,921 22,938,503	425,517,572 1,721,994 5,128,919
Total liabilities		1,049,169,716	469,426,556
Commitments and contingencies			
<ul> <li>U.S. Renal Care, Inc. equity: Common stock (\$0.01 par value. Authorized shares 100; issued and outstanding 100 shares) Additional paid-in capital Accumulated deficit</li> </ul>		1 346,429,171 (19,020,074)	1 188,396,314 (18,591,156)
Total U.S. Renal Care, Inc. stockholders' equity		327,409,098	169,805,159
Noncontrolling interests (including redeemable interests with redemption values of \$224,106,533 and \$66,783,721)		208,131,799	102,735,540
Total equity		535,540,897	272,540,699
Total liabilities and equity	\$	1,584,710,613	741,967,255

### Project# 151072 BFA Attachment-C cont

1

#### U.S. RENAL CARE, INC. AND SUBSIDIARIES

#### Consolidated Statements of Operations

#### Year ended December 31, 2013 (Successor), Period from July 4, 2012 to December 31, 2012 (Successor), and Period from January 1, 2012 to July 3, 2012 (Predecessor)

	Successor		Predecessor	
	1	Year ended December 31, 2013	Period from July 4 through December 31, 2012	Period from January 1 through July 3, 2012
Net operating revenues: Net operating revenues before provision for doubtful accounts Less provision for doubtful accounts	\$	461,592,967 12,107,483	158,611,605 5,990,251	159,345,031
Net operating revenues		449,485,484	152,621,354	154,468,000
Operating expenses: Patient care costs General and administrative Legal cost/settlement Transaction costs Depreciation and amortization Equity in earnings of unconsolidated affiliates		271,868,473 39,434,219 67,449 5,288,139 34,495,949 (423,219)	98,554,372 14,069,902 7,774,206 19,775,961 11,202,604	97,270,104 20,279,947 39,398 1,005,411 9,330,660
Total operating expenses		350,731,010	151,377,045	127,925,520
Operating income		98,754,474	1,244,309	26,542,480
Interest expense, net Loss on early retirement of debt		47,194,835 20,085,618	18,008,599	13,570,937
Income (loss) before income taxes		31,474,021	(16,764,290)	12,971,543
Income tax provision (benefit)		4,856,516	(5,359,165)	724,922
Net income (loss)		26,617,505	(11,405,125)	12,246,621
Less net income attributable to noncontrolling interests		27,046,423	7,186,031	8,196,651
Net income (loss) attributable to U.S. Renal Care, Inc.	\$	(428,918)	(18,591,156)	4,049,970

### Project#151072 BFA Attachment-D

### U.S. RENAL CARE, INC. AND SUBSIDIARIES

Consolidated Balance Sheets

December 31, 2014 and 2013

Assets	2014	2013
Cash and cash equivalents Accounts receivable, net of allowances of \$31,293746 and \$16,612,315 Inventories Other receivables Deferred tax asset Other current assets	\$ 60,289,420 113,440,182 6,111,260 32,868,284 3,774,158 7,003,218	45,946,996 94,398,379 14,671,116 29,551,325 12,634,908 5,757,898
Total current assets	223,486,522	202,960,622
Property and equipment, net Investments in unconsolidated affiliates Amortizable intangibles, net Other intangibles Goodwill Other long-term assets	119,868,834 20,966,855 60,120,062 11,894,000 1,264,142,972 1,868,019	108,217,337 10,526,186 73,743,730 11,894,000 1,174,682,640 2,686,098
Total assets	\$ 1,702,347,264	1,584,710,613
Liabilities and Equity	In the second se	
Accounts payable Accrued expenses Current portion of long-term debt and capital lease obligations	\$ 12,150,843 55,040,083 11,220,967	11,712,032 82,428,237 13,284,079
Total current liabilities	78,411,893	107,424,348
Long-term debt and capital lease obligations, net of current portion Other long-term liabilities Deferred tax liability	1,227,219,914 1,658,327 22,238,894	914,727,944 4,078,921 22,938,503
Total liabilities	1,329,529,028	1,049,169,716
Commitments and contingencies		
<ul> <li>U.S. Renal Care, Inc. equity: Common stock (\$0.01 par value. Authorized shares 100; issued and outstanding 100 shares) Additional paid-in capital Retained earnings (accumulated deficit)</li> </ul>	1 83,146,633 29,632,250	1 346,429,171 (19,020,074)
Total U.S. Renal Care, Inc. stockholders' equity	112,778,884	327,409,098
Noncontrolling interests (including redeemable interests with redemption values of \$255,931,876 and \$224,106,533)	260,039,352	208,131,799
Total equity	372,818,236	535,540,897
Total liabilities and equity	\$ 1,702,347,264	1,584,710,613

Project# 151072 BFA Attachment-D-cont

#### U.S. RENAL CARE, INC. AND SUBSIDIARIES

Consolidated Statements of Operations

Years ended December 31, 2014 and 2013

		2014	2013
Net operating revenues: Net operating revenues before provision for doubtful accounts Less provision for doubtful accounts	\$	696,463,435 23,800,473	462,729,184 12,107,483
Net operating revenues		672,662,962	450,621,701
Operating expenses: Patient care costs General and administrative Legal cost/settlement Transaction costs Depreciation and amortization Equity in earnings of unconsolidated affiliates		389,112,529 45,551,867 1,091,008 3,510,148 41,478,591 (1,958,815)	271,868,473 40,570,436 67,449 5,288,139 34,495,949 (423,219)
Total operating expenses	-	478,785,328	351,867,227
Operating income		193,877,634	98,754,474
Interest expense, net Loss on early retirement of debt	8	69,104,556	47,194,835 20,085,618
Income before income taxes		124,773,078	31,474,021
Income tax provision	12	30,772,535	4,856,516
Net income	147	94,000,543	26,617,505
Less net income attributable to noncontrolling interests		45,348,219	27,046,423
Net income (loss) attributable to U.S. Renal Care, Inc.	\$	48,652,324	(428,918)

### Project#151072 BFA Attachemnt - E

#### IHS Dialysis, Inc - Consolidated Balance Sheet December 31, 2014

	December 2014
Cash	\$ 590,190
Net Accounts Receivable	3,339,814
Other Current Assets	4,011,830
Property, plant & equipment	7,305,337
Less: Accumulated depreciation	(4,649,230)
Net PP&E	2,656,107
TOTAL ASSETS	\$ 10,597,941
Accounts Payable	1,365,426
Accrued Payroll Liabilities	504,857
Other Accrued Liabilities	5,131,139
TOTAL LIABILITIES	7,001,422
Owners' Equity	3,596,519
Total Liabilities & Equity	\$ 10,597,941

### Project# 151072 BFA Attachment-E-cont

### IHS Dialysis, Inc - Consolidated

#### Income Statement

For the Twelve Months Ended December 31, 2014

	YTD 12/31/14
Revenue:	224
Chronic	17,506,079
Home	2,598,841
Total treatment revenue	20,104,920
Pharmaceutical & other ancillary	3,331,939
Total gross revenue	23,436,859
Revenue adjustments:	「「「「」」
Write offs & bad debts	(1,042,596)
Contractual allowances	(245,545)
Total revenue adjustments	(1,288,141)
Net revenue	22,148,718
Expenses:	
Salaries, wages & benefits:	- Sin
Variable salarles & wages	4,032,820
Fixed salaries & wages	3,528,176
Biomed salaries & wages	288,587
Contract	179,741
Total salaries & wages	8,029,324
Benefits & taxes	1,601,225
Tdal salaries, wages & benefits	9,630,550
Pharmaceutical expenses	3,578,874
Other medical supplies	2,535,838

### Project# 151072 BFA Attachment-E-cont

#### IHS Dialysis, Inc - Consolidated

Income Statement

For the Twelve Months Ended December 31, 2014

	YTD 12/31/14
Other clinic operating expenses:	
Building rent	1,190,127
Depreciation	589,075
Machine maint & repair	8,952
Facility maint & repair	123,512
Utilities	391,342
Office supplies/minor equip	74,218
Travel & entertainment	116,273
Medical director fees	758,302
Professional fees	1,310,234
Taxes & licenses	48,408
Insurance	173,623
Other	1,474,933
Total other clinic operating expenses	6,259,000
Total operating expenses	22,004,262
Operating income (loss)	144,457
Income taxes	20,500
Net income (Loss)	\$123,957

### Project# 151072 BFA Attachement-F

# Queens Dialysis of South Flushing Pro Forma Balance Sheet

	Pro Forma	
Current assets	2,130,699	
P&E, net	307,534	
Goodwill and Other Intangibles, net	3,815,680	
Other assets	61,951	
Total assets	6,315,864	
Current Liabilities	606,225	
Long Term Debt	794,898	
Intercompany Account	(2,735,723)	
Other Liabilities	182,737	
Total liabilities	(1,151,863)	
Stockholders' equity	7,467,727	
Total liabilities & Stockholders' equity	6,315,864	

### Project# 151072 BFA Attachment-G

US Renal Care, Inc. USRC Tonawanda, Inc. Balance Sheet For Years Ending 12/31/12, 12/31/13, & 12/31/14

Loi icais chang tristitri tristitsi a tristita			
	Dec 2012	Dec 2013	Dec 2014
Assets			
Current Assets			
Cash	460,896	408,536	229,309
A/R, Net	69,398	172,085	355,358
Other Receivables	309,198	273,747	74,028
Other Current Assets	40,142	35,931	39,285
Total Current Assets	879,634	890,300	697,980
PP&E, Net	-	768,084	490,998
Other Assets		1,505	1,505
Total Assets	879,634	1,659,889	1,190,483
Liabilities			
Current Liabilities			
Accounts Payable and Accrued Expenses	81,053	492,749	95,091
Accrued Payroll	20,154	14,796	25,250
Total Current Liabilities	101,207	507,545	120,341
Long Term Liabilities			
Intercompany Payable	(259,225)	23,481	22,870
Total Long Term Liabilities	(259,225)	23,481	22,870
Total Liabilities	(158,018)	531,026	143,212
Equity			
Common Stock	187,000	187,000	41,178
Minority Interest	662,173	729,169	708,170
Retained Earnings	188,480	212,693	297,924
Total Equity	1,037,652	1,128,863	1,047,272
Total Liabilities & Equity	879,634	1,659,889	1,190,483

### Project# 151072 BFA Attachment-G Cont

#### US Renal Care, Inc. USRC Williamsville, Inc. Balance Sheet For Years Ending 12/31/12, 12/31/13, & 12/31/14

rui icais chung aristiar, aristias, ar aristia			
	Dec 2012	Dec 2013	Dec 2014
Assets			
Current Assets	4		
Cash	266,542	388,766	166,910
A/R, Net	371,131	622,604	691,123
Other Receivables	80,000	(61,724)	(59,167)
Other Current Assets	16,716	20,578	23,933
Total Current Assets	734,389	970,225	822,799
PP&E, Net	0	536,471	351,907
Other Assets	78,746	4,621	4,621
Total Assets	813,135	1,511,316	1,179,327
Liabilities			
Current Liabilities			
Accounts Payable and Accrued Expenses	764,564	769,181	40,794
Accrued Payroll	18,494	9,291	25,380
Total Current Liabilities	783,058	778,472	66,173
Long Term Liabilities			
Intercompany Payable	(158,386)	(34,975)	(493,908)
Total Long Term Liabilities	(158,386)	(34,975)	(493,908)
Total Liabilities	624,672	743,497	(427,735)
Equity			
Common Stock	187,000	187,000	96,876
Minority Interest	41,851	467,170	955,173
Retained Earnings	(40,388)	113,649	555,012
Total Equity	188,463	767,819	1,607,061
Total Liabilities & Equity	813,135	1,511,316	1,179,327

### Project# 151072 BFA Attachment-G Cont

US Renal Care, Inc. USRC Cheektowaga, Inc. & USRC Cheektowaga Home, Inc. Balance Sheet For Years Ending 12/31/12, 12/31/13, & 12/31/14

or Years Ending 12/31/12, 12/31/13, & 12/31/14			
	Dec 2012	Dec 2013	Dec 2014
Assets			
Current Assets			
Cash	299,400	270,521	632,610
A/R, Net	484,359	489,940	639,455
Other Receivables	209,561	45,518	52,231
Other Current Assets	44,384	60,649	64,003
Total Current Assets	1,037,704	866,628	1,388,299
PP&E, Net		997,419	666,417
Other Assets	•	1,557	1,557
Total Assets	1,037,704	1,865,604	2,056,273
Liabilities			
Current Liabilities			
Accounts Payable and Accrued Expenses	509,211	1,052,965	(81,951)
Accrued Payroll	27,834	24,268	36,880
Total Current Liabilities	537,045	1,077,233	(45,071)
Long Term Liabilities			
Intercompany Payable	(220,055)	(311,297)	(228,330)
Total Long Term Liabilities	(220,055)	(311,297)	(228,330)
Total Liabilities	316,990	765,936	(273,401)
Equity			
Common Stock	187,000	187,000	(51,580)
Minority Interest	434,847	710,911	1,458,829
Retained Earnings	98,867	201,759	922,426
Total Equity	720,714	1,099,670	2,329,675
Total Liabilities & Equity	1,037,704	1,865,606	2,056,274

Facility Name	Address	Star Rating
ARKANSAS		
Pine Bluff Dialysis, Inc. d/b/a Kidney Center of McGehee	610 Holly St Mc Gehee, AR 71654-2109	****
Pine Bluff Dialysis, Inc. d/b/a Pine Bluff - U.S. Renal Care	2800 W 28th Street Pine Bluff, AR 71603	****
U.S. Renal Care of Northeast Arkansas LLC d/b/a Paragould - U.S. Renal Care	901 W Kingshighway Paragould, AR 72450	****
CALIFORNIA		
300 S. Robertson Dialysis, LLC d/b/a U.S. Renal Care Westside Dialysis	300 S Robertson Blvd Los Angeles, CA 90048-3806	CMS determined that at least one measure for Star rating was not accurate.
Barnny Jepp, LLC d/b/a U.S. Renal Care Grand Avenue Dialysis	1400 S Grand Ave 105 Los Angeles CA 90015-3048	CMS determined that at least one measure for Star rating was not accurate.
Briggsmore Kidney Center, LLC d/b/a U.S. Renal Care Parkway Dialysis	2200 Plaza Pkwy Suites B1-B4 Modesto CA 95350-6222	***
Carson-Avalon Dialysis, LLC d/b/a U.S. Renal Care Carson Dialysis	930 E Dominguez St Ste B, C, D Carson, CA 90746-3625	****
Gala Dialysis, LLC	1666 W 3rd St Los Angeles, CA 90017-1138	****
Innovative Dialysis Center of Northridge, LLC d/b/a U.S. Renal Care Northridge Dialysis	18546 Roscoe Blvd Ste 108 Northridge CA 91324-4667	***
Innovative Dialysis Center of Verdugo Hills, LLC d/b/a U.S. Renal Care Verdugo Hills Dialysis	1808 Verdugo Blvd Ste 200 Glendale, CA 91208-1477	****
Innovative Dialysis Center of West Los Angeles, LLC d/b/a U.S. Renal Care West Los Angeles Dialysis	1801 S La Cienega Blvd Ste 100 Los Angeles, CA 90035-4660	****
Innovative Dialysis Centers of La Jolla, LLC d/b/a U.S. Renal Care Chula Vista Home Dialysis	2082 Otay Lakes Rd Ste A-1 Chula Vista, CA 91915-1367	Not enough data available to calculate a star rating.
Innovative Dialysis Centers of La Jolla, LLC d/b/a U.S. Renal Care Chula Vista Dialysis	2084 Otay Lakes Rd, Ste 101 Chula Vista CA 91915	Not enough data available to calculate a star rating.
Innovative Dialysis of Patterson, LLC d/b/a U.S. Renal Care Patterson Dialysis	1700 Keystone Pacific Highway, Suite A-1 Patterson, CA 95363	The facility wasn't open for the entire reporting period.
Kidney Center of Los Angeles, LLC d/b/a U.S. Renal Care Los Angeles Dialysis	1125 W Sixth St Ste 101 Los Angeles, CA 90017-1896	****
Kidney Center of Panorama City, Inc. d/b/a U.S. Renal Care Panorama City Dialysis	14600 W. Roscoe Blvd Panorama City, CA 91402	****

Facility Name	Address	Star Rating
Kidney Center of Sherman Oaks, Inc. d/b/a U.S. Renal Care Sherman Oaks Dialysis	4955 Van Nuys Blvd Ste # 111 Sherman Oaks, CA 91403-1850	****
Kidney Center of Van Nuys, Inc. d/b/a U.S. Renal Care Van Nuys Dialysis	14624 Sherman Way Ste # 106 Van Nuys, CA 91405-2287	**
Long Beach Dialysis Center, LLC d/b/a U.S. Renal Care Long Beach Dialysis	1045 Atlantic Ave Ste 108 Long Beach, CA 90813-3414	<b>☆☆●●●</b>
Metropolitan Dialysis Center, LLC d/b/a U.S. Renal Care Rosemead Dialysis	3100 Del Mar Ave Rosemead CA 91770-2326	***
Modesto Kidney Center, LLC d/b/a U.S. Renal Care Modesto Dialysis	305 E Granger Ave Modesto CA 95350-4345	<b>☆☆●●●</b>
Montebello Dialysis Center, LLC d/b/a U.S. Renal Care Montebello Dialysis	433 N. 4th Street, Ste Montebello CA 90640	***
Monterey Peninsula Dialysis, LLC d/b/a U.S. Renal Care Monterey Dialysis	2066 Fremont St Monterey, CA 93940-5237	***•
Northridge Dialysis Center, LLC	9325 Reseda Blvd Northridge , CA 91324-2983	CMS determined that at least one measure for Star rating was not accurate.
Oakdale Kidney Center, LLC d/b/a U.S. Renal Care Oakdale Dialysis	1405 W F St Oakdale, CA 95361-3573	****
Pacific South Bay Dialysis, LLC d/b/a U.S. Renal Care Earl Street Dialysis	20911 Earl Street Suite 160 Torrance, CA 90503	***•
Pacific South Bay Dialysis, LLC d/b/a U.S. Renal Care Gardena Dialysis	1045 W Redondo Beach Blvd Ste 105 Gardena, CA 90247-4184	***
Pacific South Bay Dialysis, LLC d/b/a U.S. Renal Care Lomita Dialysis	1830 Lomita Blvd Lomita, CA 90717-1906	****
Pacific South Bay Dialysis, LLC d/b/a U.S. Renal Care Redondo Beach Dialysis	514 N Prospect Ave Redondo Beach, CA 90277-3036	<b>☆☆●●●</b>
Pacific South Bay Dialysis, LLC d/b/a U.S. Renal Care Skypark Dialysis	3295 Skypark Dr Torrance, CA 90505-5004	**
Pacific South Bay Dialysis, LLC d/b/a U.S. Renal Care Pacific Gateway Dialysis	1149 W 190th St Ste 1004 Gardena, CA 90248-4321	**
Renal CarePartners of Los Angeles, Inc. d/b/a U.S. Renal Care Culver City Dialysis	9808 Venice Blvd Ste 200 Culver City, CA 90232-6809	<b>☆☆</b> ●●●
Simi Dialysis Center, LLC	1407 E Los Angeles Ave Ste G & H Simi Valley, CA 93065-2863	CMS determined that at least one measure for Star rating was not accurate.
Sylmar Dialysis, LLC	12151 San Fernando Road Sylmar, CA 91342	The facility wasn't open for the entire reporting period.

Facility Name	Address	Star Rating
Torrance Dialysis Center, LLC d/b/a U.S. Renal Care Torrance Dialysis	20430 Hawthorne Blvd Torrance, CA 90503-2404	****
West Coast Dialysis Center, LLC d/b/a U.S. Renal Care West Coast Dialysis	3780 Kilroy Airport Way Ste 110 Long Beach, CA 90806-2458	****
LORIDA	•	
RCP Home Program, Inc. d/b/a U.S. Renal Care Davie Dialysis	4970 SW 52nd Street Suite 302 Davie FL 33314-5524	<b>☆☆●●●</b>
Renal CarePartners at Memorial West, LLC d/b/a U.S. Renal Care Memorial West Dialysis	601 N Flamingo Road Ste 109 Hollywood, FI 33028	****
Renal CarePartners of Delray Beach, LLC d/b/a U.S. Renal Care Delray Beach Dialysis	15300 Jog Rd Unit 104-106 Delray Beach, FL 33446-2164	****
Renal CarePartners of West Palm Beach, LLC d/b/a U.S. Renal Care West Palm Beach Dialysis	300 Executive Center Dr Ste 101 West Palm Beach FL 33401-4842	****
EORGIA		
DCA of Adel, LLC d/b/a U.S. Renal Care Adel Dialysis	701 N. Hutchinson Ave Adel, GA 31620	***
DCA of Calhoun, LLC d/b/a U.S. Renal Care Calhoun Dialysis	105 Professional Pl Calhoun GA 30701	***
DCA of Central Valdosta, LLC d/b/a U.S. Renal Care Central Valdosta Dialysis	506 N. Patterson St Valdosta GA 31601	***
DCA of Fitzgerald, LLC d/b/a U.S. Renal Care Fitzgerald Dialysis	402 S Grant St Fitzgerald GA 31750	****
DCA of Hawkinsville, LLC d/b/a U.S. Renal Care Hawkinsville Dialysis	292 Industrial BLvd Suite 100 Hawkinsville GA 31036	***
Innovative Dialysis Centers of La Grange, LLC d/b/a U.S. Renal Care LaGrange Dialysis	1300 Lafayette Pkwy Ste D Lagrange, GA 30241-2612	****
DCA of Royston, LLC d/b/a U.S. Renal Care Royston Dialysis	611 Cook St Royston GA 30662	***•
DCA of SO GA, LLC d/b/a U.S. Renal Care South Georgia Dialysis	3564 N Crossing Cir Ste A Valdosta GA 31602	***
Innovative Dialysis Centers of La Grange, LLC d/b/a U.S. Renal Care LaGrange Dialysis	1300 Lafayette Pkwy Ste D Lagrange, GA 30241-2612	****
Innovative Home Dialysis of Georgia LLC d/b/a U.S. Renal Care Georgia Home Dialysis	3753 Marietta Hwy Suite 100 Canton GA 30114	Not enough data available to calculate a star rating.
Renal CarePartners of Cumming, LLC d/b/a U.S. Renal Care Cumming Dialysis	1370 Buford Hwy Ste 112 Cumming, GA 30041-2723	***•
Renal CarePartners of Dahlonega, LLC d/b/a U.S. Renal Care Dahlonega Dialysis	73 Maxwell Ln Ste 3 Dahlonega, GA 30533-7146	Facility Information Not Available
Renal CarePartners of Dunwoody, Inc. d/b/a U.S. Renal Care Dunwoody Dialysis	7840 Roswell Rd Suite 310 Sandy Springs, GA 30350-4889	* • • • •

Facility Name	Address	Star Rating
Renal CarePartners of Griffin, LLC d/b/a U.S. Renal Care Griffin Dialysis	1837 W McIntosh Rd Griffin, GA 30223-1787	***
Renal CarePartners of Roswell, LLC d/b/a U.S. Renal Care Roswell Dialysis	11660 Alpharetta Hwy Ste 650 Roswell, GA 30076-4968	***•
USRC Dalton, LLC d/b/a U.S. Renal Care Dalton Dialysis	1009 Professional Blvd Dalton GA 30720-2506	***
USRC Murray County, LLC d/b/a U.S. Renal Care Murray County Dialysis	108 Hospital Dr Chatsworth GA 30705-2058	***
USRC Valdosta Home Program, LLC	3564 N Crossing Cir Ste A Valdosta GA 31602	***
USRC Winder, LLC d/b/a U.S. Renal Care Winder Dialysis	429 Loganville Highway Ste 105 Winder, Georgia 30680-4014	The facility wasn't open for the entire reporting period.
GUAM		
Renal Centers of Guam, LLC d/b/a U.S. Renal Care Dededo Dialysis	600 Harmon Loop Rd Dededo, GU 96929-6536	***•
RSA-Guam, LLC d/b/a U.S. Renal Care Sinajana Dialysis	736 Route 4 Sinajana, GU 96910	***
RSA-Guam, LLC d/b/a U.S. Renal Care Tamuning Dialysis	633 Gov Carlos G Camacho Rd Ste 106 Tamuning, GU 96913-3143	CMS determined that at least one measure for Star rating was not accurate.
RSA-Tumon, LLC d/b/a U.S. Renal Care Tumon Dialysis	1406 N Marine Corp Dr Upper Tumon, GU 96913-1406	***•
ILLINOIS		
Northwestern Medical Faculty Foundation Dialysis Center, L	LC 201 E. Huron, Suite 12-240, Chicago, IL 60611	* • • • •
USRC Advanced Home Therapies, LLC d/b/a U.S. Renal Care Advanced Home Therapies Downers	1201-A Butterfield Road Grove Downers Grove, IL 60515	Not enough data available to calculate a star rating.
USRC Oak Brook, LLC d/b/a U.S. Renal Care Oak Brook Dialysis	1201-B Butterfield Road Downers Grove, IL 60515	****
USRC Streamwood, LLC d/b/a U.S. Renal Care Streamwood Dialysis	149 E Irving Park Rd Streamwood IL 60107	***
USRC Villa Park, LLC d/b/a U.S. Renal Care Villa Park Dialysis	200 E North Ave Villa Park IL 60181-1221	***•
USRC VP Home, LLC d/b/a U.S. Renal Care Villa Park Home Dialysis Program	202 E North Ave Villa Park IL 60181-1221	***
MARYLAND		
DCA of Chesapeake, LLC d/b/a U.S. Renal Care Chesapeake Dialysis	305 College Parkway Arnold MD 21012	***

Facility Name	Address	Star Rating
DCA of Chevy Chase, LLC d/b/a U.S. Renal Care Chevy Chase Dialysis	3 Bethesda Metro Center Suite B-005 Bethesda, MD 20814	☆☆☆☆●
DCA of Hyattsville, LLC d/b/a U.S. Renal Care Hyattsville Dialysis	4920 LaSalle Road Hyattsville, MD 20782	****
DCA of North Baltimore, LLC d/b/a U.S. Renal Care North Baltimore Dialysis	2700 N Charles St Suite 102 Baltimore MD 21218	****
DCA of Rockville, LLC d/b/a U.S. Renal Care Rockville Dialysis	11800 Nebel St Rockville MD 20852	***
DCA of West Baltimore, LLC d/b/a U.S. Renal Care West Baltimore Dialysis	22 S Athol St Baltimore MD 21229	****
Renal CarePartners of Prince Frederick, LLC d/b/a U.S. Renal Care Prince Frederick	205 Steeple Chase Dr Ste 201 Prince Frederick, MD 20678-4053	***
USRC Bethesda, LLC d/b/a U.S. Renal Care Bethesda Dialysis	4701 Sangamore Rd, Ste P017 Bethesda, MD 20816	***•
MISSOURI		
Renal Services of America, Inc. d/b/a U.S. Renal Care Creve Coeur Dialysis	1009 Executive Parkway Dr Creve Coeur, MO 63141-6324	<b>☆☆●●●</b>
Renal Services of America, Inc. d/b/a U.S. Renal Care Ellisville Dialysis	257 Clarkson Rd Ellisville, MO 63011-2219	***•
Renal Services of America, Inc. d/b/a U.S. Renal Care Fenton Dialysis	850 Horan Dr Fenton, MO 63026-2408	***
RSA-St. Louis, LLC d/b/a U.S. Renal Care St Charles Dialysis	2655 Muegge Rd Ste 101 & 102 Saint Charles, MO 63303-3145	***•
USRC Ferguson, LLC d/b/a U.S. Renal Care Ferguson Dialysis	800 Chambers Rd Ferguson, MO 63135	****
USRC West County, LLC d/b/a U.S. Renal Care West County Dialysis	13190 South Outer Forty Rd Town and Country, MO 63017	****
NEW JERSEY	· · ·	
DCA of Vineland, LLC d/b/a U.S. Renal Care Vineland Dialysis	1450 East Chestnut Ave Bldg 2 Suite C Vineland NJ 08361	***
NEW MEXICO		
Red Rocks Dialysis, LLC d/b/a U.S. Renal Care Crownpoint Dialysis	Junction of Highway 371 & Route 9 Crownpoint, NM 87313	****
Red Rocks Dialysis, LLC d/b/a U.S. Renal Care Gallup Dialysis	725 Hospital Dr Gallup, NM 87301-5682	****
Red Rocks Dialysis, LLC d/b/a U.S. Renal Care Zuni Dialysis	#20 DAve Zuni, NM 87327	****
Red Rocks Dialysis, LLC d/b/a U.S. Renal Care Gallup PD Dialysis	1801 Redrock Dr Gallup, NM 87301	****

Facility Name	Address	Star Rating
USRC Cheektowaga, Inc. d/b/a U.S. Renal Care Cheektowaga Dialysis	2875 Union Rd Suite 13 C/D Cheetowaga NY 14225	****
USRC Williamsville, Inc. d/b/a U.S. Renal Care Williamsville Dialysis	7964 Transit Rd Suite 8-A Williamsville NY 14221	***
USRC Tonawanda, Inc. d/b/a U.S. Renal Care Tonawanda Dialysis	3161 Eggert Rd Tonawanda NY 14150	★★★★●
ОНЮ		
Blanchard Valley Dialysis Services, LLC d/b/a Blanchard Valley Dialysis Services	1717 Medical Blvd Findlay, OH 45840-1338	***
DCA of Cincinnati, LLC d/b/a U.S. Renal Care Mt Healthy Dialysis	7600 Affinity Pl Mt Healthy OH 45231	****
DCA of Columbus, LLC d/b/a U.S. Renal Care Columbus Dialysis	2360 Citygate Dr Columbus OH 43219	Facility Information Not Available
DCA of Delaware County, LLC d/b/a U.S. Renal Care Delaware County Dialysis	1788 Columbus Pike Delaware OH 43015	<b>☆☆●●●</b>
DCA of Eastgate, LLC d/b/a U.S. Renal Care Eastgate Dialysis	4600 Beechwood Rd Suite 900 Cincinnati OH 45244	****
DCA of Kenwood, LLC d/b/a U.S. Renal Care Kenwood Dialysis	5150 E Galbraith Rd Cincinnati OH 45236	* • • • •
DCA of Norwood, LLC d/b/a U.S. Renal Care Norwood Dialysis	1721 Tennessee Ave Cincinnati OH 45229	****
DCA of Toledo, LLC d/b/a U.S. Renal Care Bowling Green Dialysis	1037 Conneaut Ave Suite 101 Bowling Green OH 43402	****
Defiance Dialysis Center, Ltd. d/b/a U.S. Renal Care Defiance Dialysis	220 Stadium Dr Defiance, OH 43512-4609	****
Dialysis Centers of Greater Toledo, LLC d/b/a U.S. Renal Care Sylvania Dialysis	7635 Sylvania Ave Sylvania, OH 43560-9517	****
Dialysis Centers of Northwest Ohio, Ltd. d/b/a U.S. Renal Care Alexis Dialysis	5719 Jackman Rd Toledo OH 43613-2332	****
Dialysis Centers of Northwest Ohio, Ltd. d/b/a U.S. Renal Care Fremont Dialysis	2400 Enterprise St Fremont OH 43420-8550	***
Dialysis Centers of Northwest Ohio, Ltd. d/b/a U.S. Renal Care Wildwood Dialysis	2249 N Reynolds Rd Toledo, OH 43615-2835	***
Innovative Dialysis Systems of Toledo, Ltd. d/b/a U.S. Renal Care Northwest Ohio	3829 Woodley Rd Bldg C-12 Toledo, OH 43606-1171	**
Innovative Dialysis Systems of Toledo, Ltd. d/b/a U.S. Renal Care Talmadge Road Dialysis	4447 Talmadge Rd Ste E Toledo, OH 43623-3517	***
USRC Barberton, LLC d/b/a U.S. Renal Care Barberton Dialysis	33 3rd St SE Ste 100 Barberton OH 44203-4284	***

Facility Name	Address	Star Rating Not enough data available to calculate a star rating.	
USRC Norton Home Therapies, LLC	3300 Greenwich Rd Ste 13 Norton OH 44203-5780		
OKLAHOMA			
USRC Grove, LLC d/b/a U.S. Renal Care Grove Dialysis	1200 NEO Loop Suite B&C Grove OK 74344	***•	
OREGON			
Dialysis Centers of Oregon, LLC d/b/a U.S. Renal Care Gresham Dialysis	1360 E Powell Blvd Gresham, OR 97030 -8004	**	
East Portland Peritoneal Dialysis Clinic, LLC d/b/a U.S. Renal Care East Portland Home	11300 NE Halsey St Ste 220 Portland, OR 97220-2058	☆☆☆☆●	
RSA-Portland, LLC d/b/a U.S. Renal Care Portland Dialysis	10595 SE Stark St Portland, OR 97216-2747	☆☆☆☆●	
Tillamook Dialysis Center, LLC d/b/a U.S. Renal Care Tillamook Dialysis	1000 3RD St Tillamook, OR 97141-3430	***•	
PENNSYLVANIA			
DCA of Camp Hill, LLC d/b/a U.S. Renal Care Camp Hill Dialysis	158 S 32nd St Suite 19 Camp Hill PA 17011	☆☆●●●	
DCA of Carlisle, Inc. d/b/a U.S. Renal Care Carlisle Dialysis	101 Noble Blvd Suite 103 Carlisle PA 17013	****	
DCA of Chambersburg, Inc. d/b/a U.S. Renal Care Chambersburg Dialysis	765 54th Ave, Park 5th Ave Professional Center Suite A Chambersburg PA 17201	****	
DCA of Mechanicsburg, LLC d/b/a U.S. Renal Care Mechanicsburg Dialysis	120 South Filbert St Mechanicsburg PA 17055	****	
DCA of Wellsboro, LLC. d/b/a U.S. Renal Care Wellsboro Dialysis	70 Plaza Ln Wellsboro PA 16901	***	
DCA of York, LLC d/b/a U.S. Renal Care York Dialysis	1975 Kenneth Rd York PA 17408	****	
Keystone Kidney Care, LLC d/b/a U.S. Renal Care Bedford Dialysis	141 Memorial Dr Everett PA 15537	****	
Keystone Kidney Care, LLC d/b/a U.S. Renal Care Huntingdon Dialysis	820 Bryan St Suite 4 Huntingdon PA 16652	**	
Renal CarePartners of Philadelphia, LLC d/b/a U.S. Renal Care Philadelphia Dialysis	2910 S 70th St Unit 3A Philadelphia, PA 19142-2505	****	
Renal CarePartners of St. Mary's, LLC d/b/a U.S. Renal Care St. Mary's Dialysis	753 Johnsonburg Rd St. Mary's, PA 15857-3417	***	
USRC Altoona, LLC d/b/a U.S. Renal Care Altoona Dialysis	118 E Chestnut Ave Altoona PA 16601	****	

Facility Name Address		Star Rating	
USRC Central York, LLC d/b/a U.S. Renal Care Central York Dialysis	1920 Queenswood Rd Ste 100 York, PA 17403	****	
USRC Hanover, LLC d/b/a U.S. Renal Care Hanover Dialysis	191 Wilson Avenue Hanover, PA 17331-1469	Facility Information Not Available	
USRC Pottstown, LLC d/b/a U.S. Renal Care Pottstown Dialysis	5 S Sunnybrook Rod Suite 500 Pottstown PA 19464	****	
SOUTH CAROLINA			
DCA of Barnwell, LLC d/b/a U.S. Renal Care Barnwell Dialysis	10708 Marlboro Ave Barnwell SC 29812	☆☆☆☆●	
DCA of Edgefield, LLC d/b/a U.S. Renal Care Edgefield Dialysis	306 Main St Edgefield SC 29824	☆☆☆☆●	
DCA of South Aiken, LLC d/b/a U.S. Renal Care South Aiken Dialysis	169 Crepe Myrtle Dr Aiken SC 29803	****	
USRC North Aiken, LLC d/b/a U.S. Renal Care North Aiken Dialysis	208 University Parkway Ste 208 Aiken, SC 29801	***	
TEXAS		-	
Renal CarePartners of Amarillo, LLC d/b/a U.S. Renal Care Amarillo Dialysis	1915 S Coulter St Ste B Amarillo, TX 79106-3706	****	
RSA-Schertz, LLP d/b/a U.S. Renal Care Schertz Dialysis	5000 Baptist Health Dr Ste 124 Schertz, TX 78154-1194	☆☆☆☆●	
RSA-South Plains, LLP d/b/a U.S. Renal Care Lubbock Dialysis	3801 21st St Lubbock, TX 79410-1006	***	
U.S. Renal Care Boerne, LLC d/b/a U.S. Renal Care Boerne Dialysis	1595 South Main Suite 107 Boerne, TX 78006	****	
U.S. Renal Care Home Therapies, LLC	1313 La Concha Ln Houston, TX 77054-1809	****	
USRC Atascosa County Dialysis, LLC d/b/a U.S. Renal Care Atascosa County Dialysis	1320 W Oaklawn Rd Ste G&H Pleasanton, TX 78064-4304	***	
USRC Azle, LP d/b/a U.S. Renal Care Tarrant Dialysis Azle	605 Northwest Parkway Suite 1 Azle TX 76020	**	
USRC Bryant Irvin, L.P. d/b/a U.S. Renal Care Tarrant Dialysis Bryant Irvin	5729 Bryant Irvin Rd, Fort Worth TX 76132	Not enough data available to calculate a star rating.	
USRC Canton, LLC d/b/a U.S. Renal Care Canton Dialysis	400 Highway 243 Suite 14 Canton TX 75103	****	
USRC Cleburne, LP d/b/a U.S. Renal Care Tarrant Dialysis Cleburne	1206 W Henderson Suite A Cleburne TX 76033	***•	
USRC College Partnership, LP d/b/a Baylor College of Medicine - Scott Street Dialysis	6120 Scott Street Ste F Houston TX 77021	***	

Facility Name	Facility Name Address	
USRC Delta, LP d/b/a U.S. Renal Care Delta Dialysis	400 East Edinburg Blvd Elsa, TX 78543	****
USRC Downtown San Antonio, LLC d/b/a U.S. Renal Care Downtown San Antonio Dialysis	343 W Houston St Ste 209 San Antonio TX 78205	***
USRC Eagle Pass, LLC d/b/a U.S. Renal Care Maverick County Dialysis	3420 Amy Street Eagle Pass, TX 78852	***
USRC East Ft Worth LP d/b/a U.S. Renal Care Tarrant Dialysis East Fort Worth	6450 Brentwood Stair Rd Fort Worth Texas 76112	****
USRC East Plano, LLC d/b/a U.S. Renal Care East Plano Dialysis	2721 Dobie Dr Plano TX 75074	Facility Information Not Available
USRC Edinburg, LP d/b/a U.S. Renal Care Edinburg Dialysis	206 Conquest Edinburg, TX 78539	***
USRC Kingwood, LP d/b/a U.S. Renal Care Kingwood Dialysis	24006 Hwy 59 North Kingwood TX 77339	***
USRC Laredo South LP d/b/a U.S. Renal Care Laredo South Dialysis	4602 Ben Cha Road Laredo, TX 78041	***•
USRC Laredo, LP d/b/a U.S. Renal Care Laredo Dialysis	6801 McPherson Road Suite 107 Laredo, TX 78041	***•
USRC McAllen, LP d/b/a U.S. Renal Care McAllen Dialysis	1301 East Ridge Road Suite C McAllen, TX 78503	***•
USRC Medina County Dialysis, LLC d/b/a U.S. Renal Care Medina County Dialysis	3202 Avenue G Hondo, TX 78861	****
USRC Flower Mound, L.P. d/b/a U.S. Renal Care Tarrant Dialysis Flower Mound	785 Cross Timbers, Suite 145 Flower Mound, TX 75028-1394	Not enough data available to calculate a star rating.
USRC Friendswood Dialysis, LLC d/b/a U.S. Renal Care Friendswood Dialysis	3324 E FM 528 Friendswood TX 77546	**
USRC Gateway Dialysis, LLC d/b/a U.S. Renal Care Gateway Dialysis	230 Knoll Wood Drive San Antonio, TX 78227	***
USRC Granbury, LP d/b/a U.S. Renal Care Tarrant Dialysis Granbury	3301 E Hwy 377 Ste 170 Granbury TX 76049	****
USRC Harlingen, LP d/b/a U.S. Renal Care Harlingen Dialysis	4302 E. Sesame Drive Harlingen, TX 78550	***•
USRC Keller, L.P. d/b/a U.S. Renal Care Tarrant Dialysis Keller	4420 Heritage Trace Pkwy, Suite 312 Fort Worth TX 76244-8903	Not enough data available to calculate a star rating.
USRC Kingwood, LP d/b/a U.S. Renal Care Kingwood Dialysis	24006 Hwy 59 North Kingwood TX 77339	***
USRC Laredo South LP d/b/a U.S. Renal Care Laredo South Dialysis	4602 Ben Cha Road Laredo, TX 78041	***•

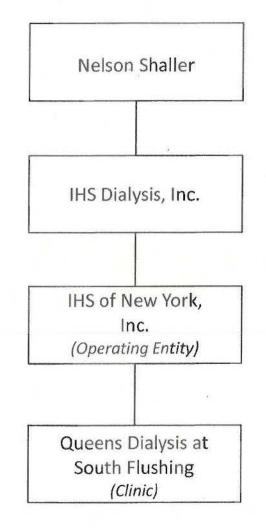
Facility Name Address		Star Rating	
USRC Laredo, LP d/b/a U.S. Renal Care Laredo Dialysis	6801 McPherson Road Suite 107 Laredo, TX 78041	***	
USRC McAllen, LP d/b/a U.S. Renal Care McAllen Dialysis	1301 East Ridge Road Suite C McAllen, TX 78503	***	
USRC Mid Valley Weslaco LP d/b/a U.S. Renal Care Mid Valley Weslaco Dialysis	1005 South Airport Drive Weslaco, TX 78596	★★★★●	
USRC Mineral Wells, LP d/b/a U.S. Renal Care Tarrant Dialysis Mineral Wells	2611 Highway 180 West Mineral Wells TX 76067	***•	
USRC Mission, LP d/b/a U.S. Renal Care Mission Dialysis	1300 S Bryan Rd Suite 107 Mission, TX 78572-6626	****	
USRC N Richland Hills LP d/b/a U.S. Renal Care Tarrant Dialysis North Richland Hills	6455 Hilltop Drive Suite 112 North Richland Hills, TX 76180-6039	***•	
USRC North Dallas, LLC d/b/a U.S. Renal Care North Dallas Dialysis	10740 N Central Expy Ste 150 Dallas, TX 75231	The facility wasn't open for the entire reporting period.	
USRC Plano, LLC d/b/a U.S. Renal Care Plano Dialysis	4108 W 15th St Ste 100 Plano, TX 75093	Not enough data available to calculate a star rating.	
USRC Rio Grande LP d/b/a U.S. Renal Care Rio Grande Dialysis	2787 Pharmacy Road Rio Grande City, TX 78582	<b>☆☆</b> ●●●	
USRC SA Bandera Road LLC d/b/a U.S. Renal Care Bandara Road Dialysis	7180 Bandera Road San Antonio, TX 78238	***	
USRC SA Houston Street, LLC d/b/a U.S. Renal Care Houston Street Dialysis	2011 East Houston Street Suite 102d San Antonio, TX 78202	<b>☆☆●●●</b>	
USRC SA Pleasanton Road, LLC d/b/a U.S. Renal Care Pleasanton Road Dialysis	1515 Pleasanton Road San Antonio, TX 78221	****	
USRC SA Tri County LLC d/b/a U.S. Renal Care Tri County Dialysis	14832 Main Street Lytle, TX 78052	***	
USRC San Antonio Home Therapies, LLC	343 West Houston St Ste 105 San Antonio TX 78205	Not enough data available to calculate a star rating.	
USRC San Benito Dialysis Ltd d/b/a U.S. Renal Care San Benito Dialysis	295 North Sam Houston San Benito, TX 78586	***•	
USRC South San Antonio, LLC d/b/a U.S. Renal Care South San Antonio	137 Palo Alto Rd San Antonio, TX 78211	Not enough data available to calculate a star rating.	
USRC SW Ft Worth LP d/b/a U.S. Renal Care Tarrant Dialysis Southwest Fort Worth	5127 Old Granbury Road Fort Worth, TX 76133-2017	***	

Facility Name	Facility Name Address	
USRC Tarrant, LP d/b/a U.S. Renal Care Tarrant Dialysis Arlington	203 West Randol Mill Road Arlington, TX 76011	***
USRC Tarrant LP d/b/a U.S. Renal Care Tarrant Dialysis Central Fort Worth	4201 East Berry Street Suite 8 Fort Worth, TX 76105	***
USRC Tarrant LP d/b/a U.S. Renal Care Tarrant Dialysis Fort Worth	501 College, Suite 100 Fort Worth, TX 76104	***•
USRC Tarrant LP d/b/a U.S. Renal Care Tarrant Dialysis Grand Prairie	1006 North Carrier Parkway Grand Prairie, TX 75050	****
USRC Tarrant LP d/b/a U.S. Renal Care Tarrant Dialysis Mansfield	1800 Hwy 157 North Suite 101 Mansfield, TX 76063-3930	***•
USRC Tarrant LP d/b/a U.S. Renal Care Tarrant Dialysis North Fort Worth	1978 Ephriham Avenue Fort Worth, TX 76106-6670	***•
USRC Tarrant LP d/b/a U.S. Renal Care Tarrant Dialysis South Fort Worth	12201 Bear Plaza Burleson, TX 76028	***•
USRC Tarrant, LP d/b/a U.S. Renal Care Tarrant Dialysis Tarrant County	501 College, Suite 200 Fort Worth, TX 76104	****
USRC Valley McAllen LP d/b/a U.S. Renal Care Valley McAllen Dialysis	2000 S. Cynthia McAllen, TX 78503	***•
USRC Weatherford LP d/b/a U.S. Renal Care Tarrant Dialysis Weatherford	504 Santa Fe Drive Weatherford, TX 76086-6503	***•
USRC West Fort Worth Dialysis LP d/b/a U.S. Renal Care Tarrant Dialysis West Fort Worth	1704 S Cherry Lane Suite 200 White Settlement, TX 76108-3629	***
USRC Westover Hills, LLC d/b/a U.S. Renal Care Westover Hills Dialysis	11212 State Highway Bldg Two Suite 100 San Antonio TX 78251	***•
VIRGINIA		
DCA of Ashland, LLC d/b/a U.S. Renal Care Ashland Dialysis	113 N Washington St Ashland VA 23005	***•
DCA of Warsaw, LLC d/b/a U.S. Renal Care Warsaw Dialysis	4709 Richmond Rd Warsaw VA 22572	**
Renal CarePartners of Arlington-Alexandria, LLC d/b/a U.S. Renal Care Arlington County Dialysis	2445 Army Navy Dr 2nd Floor Arlington, VA 22206-2905	<b>☆☆●●●</b>
Renal CarePartners of Fairfax, LLC d/b/a U.S. Renal Care Fairfax Dialysis	3930 Walnut St Fairfax, VA 22030	☆☆●●●
Renal CarePartners of Reston, LLC d/b/a U.S. Renal Care Reston Dialysis	12330 Pinecrest Rd Reston, VA 20191-1652	***
Renal CarePartners of Woodbridge, LLC d/b/a U.S. Renal Care Woodbridge Dialysis	14000 Crown Ct Ste 110 Woodbridge, VA 22193-1463	
USRC Colonial Heights, LLC d/b/a U.S. Renal Care Colonial Heights Dialysis	1617 Boulevard Ste B&C Colonial Heights, VA 23834 – 2329	***•

Facility Name	Address	Star Rating		
USRC Petersburg, LLC d/b/a U.S. Renal Care Petersburg Dialysis	1964 S. Crater Rd Petersburg, Virginia, 23805	The facility wasn't open for the entire reporting period.		
WYOMING	WYOMING			
, , , , , , , , , , , , , , , , , , ,	1141 Wilkins Cir	CMS determined that at least one measure for Star rating was not accurate.		

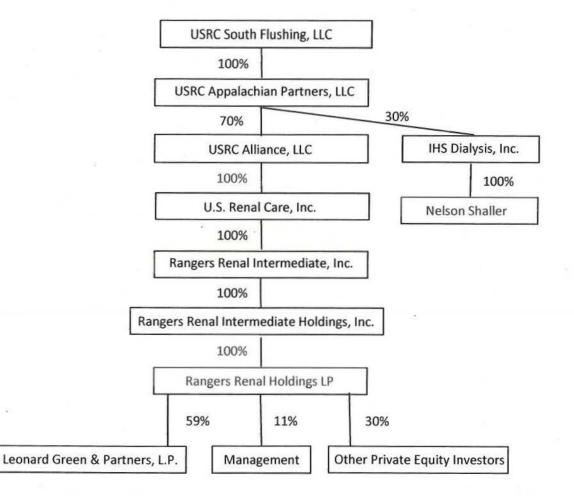
### Project# 151072 BFA Attachment-A

# Pre-Closing Organizational Chart for Queens Dialysis at South Flushing



### Post-Closing Organizational Chart for USRC South Flushing, LLC (with USRC South Flushing, LLC at the top)

Project# 151072 BFA Attachment-B



Project#151072 BFA Attachment-C

### U.S. RENAL CARE, INC. AND SUBSIDIARIES

Consolidated Balance Sheets

December 31, 2013 and 2012

Assets		2013	2012
Cash and cash equivalents Accounts receivable, net of allowances of \$16,612,315 and \$4,623,240 Inventories Other receivables Deferred tax asset Other current assets	\$	45,946,996 94,398,379 14,671,116 29,551,325 12,634,908 5,757,898	20,046,162 46,296,267 2,402,054 13,736,414 6,529,063 3,333,736
Total current assets		202,960,622	92,343,696
Property and equipment, net Investments in unconsolidated affiliates Amortizable intangibles, net Other intangibles Goodwill Other long-term assets		108,217,337 10,526,186 73,743,730 11,894,000 1,174,682,640 2,686,098	63,153,517 
Total assets	. \$	1,584,710,613	741,967,255
Liabilities and Equity			
Accounts payable Accrued expenses Current portion of long-term debt and capital lease obligations	\$	11,712,032 82,428,237 13,284,079	4,964,460 27,265,371 4,828,240
Total current liabilities	:+	107,424,348	37,058,071
Long-term debt and capital lease obligations, net of current portion Other long-term liabilities Deferred tax liability		914,727,944 4,078,921 22,938,503	425,517,572 1,721,994 5,128,919
Total liabilities		1,049,169,716	469,426,556
Commitments and contingencies			
<ul> <li>U.S. Renal Care, Inc. equity: Common stock (\$0.01 par value. Authorized shares 100; issued and outstanding 100 shares) Additional paid-in capital Accumulated deficit</li> </ul>		1 346,429,171 (19,020,074)	1 188,396,314 (18,591,156)
Total U.S. Renal Care, Inc. stockholders' equity		327,409,098	169,805,159
Noncontrolling interests (including redeemable interests with redemption values of \$224,106,533 and \$66,783,721)		208,131,799	102,735,540
Total equity		535,540,897	272,540,699
Total liabilities and equity	\$	1,584,710,613	741,967,255

#### Project# 151072 BFA Attachment-C cont

#### U.S. RENAL CARE, INC. AND SUBSIDIARIES

#### Consolidated Statements of Operations

#### Year ended December 31, 2013 (Successor), Period from July 4, 2012 to December 31, 2012 (Successor), and Period from January 1, 2012 to July 3, 2012 (Predecessor)

	Successor		Predecessor
	Year ended December 31, 2013	Period from July 4 through December 31, 2012	Period from January 1 through July 3, 2012
Net operating revenues: Net operating revenues before provision for doubtful accounts Less provision for doubtful accounts	\$ 461,592,967 12,107,483	158,611,605 5,990,251	159,345,031 4,877,031
Net operating revenues	449,485,484	152,621,354	154,468,000
Operating expenses: Patient care costs General and administrative Legal cost/settlement Transaction costs Depreciation and amortization Equity in earnings of unconsolidated affiliates	271,868,473 39,434,219 67,449 5,288,139 34,495,949 (423,219)	98,554,372 14,069,902 7,774,206 19,775,961 11,202,604	97,270,104 20,279,947 39,398 1,005,411 9,330,660
Total operating expenses	350,731,010	151,377,045	127,925,520
Operating income	98,754,474	1,244,309	26,542,480
Interest expense, net Loss on early retirement of debt	47,194,835 20,085,618	18,008,599	13,570,937
Income (loss) before income taxes	31,474,021	(16,764,290)	12,971,543
Income tax provision (benefit)	4,856,516	(5,359,165)	724,922
Net income (loss)	26,617,505	(11,405,125)	12,246,621
Less net income attributable to noncontrolling interests	27,046,423	7,186,031	8,196,651
Net income (loss) attributable to U.S. Renal Care, Inc.	\$ (428,918)	(18,591,156)	4,049,970

#### Project#151072 BFA Attachment-D

#### U.S. RENAL CARE, INC. AND SUBSIDIARIES

Consolidated Balance Sheets

December 31, 2014 and 2013

Assets	2014	2013
Cash and cash equivalents Accounts receivable, net of allowances of \$31,293746 and \$16,612,315 Inventories Other receivables Deferred tax asset Other current assets	\$ 60,289,420 113,440,182 6,111,260 32,868,284 3,774,158 7,003,218	45,946,996 94,398,379 14,671,116 29,551,325 12,634,908 5,757,898
Total current assets	223,486,522	202,960,622
Property and equipment, net Investments in unconsolidated affiliates Amortizable intangibles, net Other intangibles Goodwill Other long-term assets	119,868,834 20,966,855 60,120,062 11,894,000 1,264,142,972 1,868,019	108,217,337 10,526,186 73,743,730 11,894,000 1,174,682,640 2,686,098
Total assets	\$ 1,702,347,264	1,584,710,613
Liabilities and Equity	Distance of procession	
Accounts payable Accrued expenses Current portion of long-term debt and capital lease obligations	\$ 12,150,843 55,040,083 11,220,967	11,712,032 82,428,237 13,284,079
Total current liabilities	78,411,893	107,424,348
Long-term debt and capital lease obligations, net of current portion Other long-term liabilities Deferred tax liability	1,227,219,914 1,658,327 22,238,894	914,727,944 4,078,921 22,938,503
Total liabilities	1,329,529,028	1,049,169,716
Commitments and contingencies		
U.S. Renal Care, Inc. equity: Common stock (\$0.01 par value. Authorized shares 100; issued and outstanding 100 shares) Additional paid-in capital Retained earnings (accumulated deficit)	1 83,146,633 29,632,250	1 346,429,171 (19,020,074)
Total U.S. Renal Care, Inc. stockholders' equity	112,778,884	327,409,098
Noncontrolling interests (including redeemable interests with redemption values of \$255,931,876 and \$224,106,533)	260,039,352	208,131,799
Total equity	372,818,236	535,540,897
Total liabilities and equity	\$ 1,702,347,264	1,584,710,613

Project# 151072 BFA Attachment-D-cont

#### U.S. RENAL CARE, INC. AND SUBSIDIARIES

Consolidated Statements of Operations

Years ended December 31, 2014 and 2013

		2014	2013
Net operating revenues: Net operating revenues before provision for doubtful accounts Less provision for doubtful accounts	\$	696,463,435 23,800,473	462,729,184 12,107,483
Net operating revenues		672,662,962	450,621,701
Operating expenses: Patient care costs General and administrative Legal cost/settlement Transaction costs Depreciation and amortization Equity in earnings of unconsolidated affiliates		389,112,529 45,551,867 1,091,008 3,510,148 41,478,591 (1,958,815)	271,868,473 40,570,436 67,449 5,288,139 34,495,949 (423,219)
Total operating expenses	-	478,785,328	351,867,227
Operating income		193,877,634	98,754,474
Interest expense, net Loss on early retirement of debt	8	69,104,556	47,194,835 20,085,618
Income before income taxes		124,773,078	31,474,021
Income tax provision		30,772,535	4,856,516
Net income		94,000,543	26,617,505
Less net income attributable to noncontrolling interests		45,348,219	27,046,423
Net income (loss) attributable to U.S. Renal Care, Inc.	\$	48,652,324	(428,918)

#### IHS Dialysis, Inc - Consolidated Balance Sheet December 31, 2014

	Dec	cember 2014
Cash	\$	590,190
Net Accounts Receivable		3,339,814
Other Current Assets		4,011,830
Property, plant & equipment		7,305,337
Less: Accumulated depreciation		(4,649,230)
Net PP&E		2,656,107
TOTAL ASSETS	\$	10,597,941
Accounts Payable		1,365,426
Accrued Payroll Liabilities	and the second	504,857
Other Accrued Liabilities		5,131,139
TOTAL LIABILITIES	A STALL	7,001,422
Owners' Equity		3,596,519
Total Liabilities & Equity	\$	10,597,941

### Project# 151072 BFA Attachment-E-cont

#### IHS Dialysis, Inc - Consolidated

#### Income Statement

For the Twelve Months Ended December 31, 2014

and the

dist.

	YTD 12/31/14
Revenue:	and and a state of the state of
Chronic	17,506,079
Home	2,598,841
Total treatment revenue	20,104,920
Pharmaceutical & other ancillary	3,331,939
Total gross revenue	23,436,859
Revenue adjustments:	
Write offs & bad debts	(1,042,596)
Contractual allowances	(245,545)
Total revenue adjustments	(1,288,141)
Net revenue	22,148,718
Expenses:	
Salaries, wages & benefits:	1931 - 「「「」
Variable salaries & wages	1022 020 Mil
Fixed salaries & wages	4,032,820 3,528,176
Blomed salaries & wages	288,587
Contract	179.741
Total salaries & wages	8,029,324
Benefits & taxes	1,601,225
Total salaries, wages & benefits	9,630,550
	3,030,330
Pharmaceutical expenses	3,578,874
Other medical supplies	2,535,838

#### Project# 151072 BFA Attachment-E-cont

#### IHS Dialysis, Inc - Consolidated

#### Income Statement

For the Twelve Months Ended December 31, 2014

.

	YTD 12/31/14
Other clinic operating expenses:	
Building rent	1,190,127
Depreciation	589,075
Machine maint & repair	8,952
Facility maint & repair	123.512
Utilities	391.342
Office supplies/minor equip	74,218
Travel & entertainment	116,273
Medical director fees	758,302
Professional fees	1,310,234
Taxes & licenses	48,408
Insurance	173.623
Other	1,474,933
Total other clinic operating expenses	6,259,000
Total operating expenses	22,004,262
Operating income (loss)	144,457
Income taxes	20,500
Net income (Loss)	\$123,957

### Project# 151072 BFA Attachement-F

# Queens Dialysis of South Flushing Pro Forma Balance Sheet

	Pro Forma
Current assets	2,130,699
P&E, net	307,534
Goodwill and Other Intangibles, net	3,815,680
Other assets	61,951
Total assets	6,315,864
Current Lizbilities	606,225
Long Term Debt	794,898
Intercompany Account	(2,735,723)
Other Liabilities	182,737
Total liabilities	(1,151,863)
Stockholders' equity	7,467,727
Total liabilities & Stockholders' equity	6,315,864

#### Project# 151072 BFA Attachment-G

US Renal Care, Inc. USRC Tonawanda, Inc. Balance Sheet For Years Ending 12/31/12, 12/31/13, & 12/31/14

for rears chang 12/32/12, 12/32/13, 0 22/32/14			
	Dec 2012	Dec 2013	Dec 2014
Assets			
Current Assets			
Cash	460,896	408,536	229,309
A/R, Net	69,398	172,085	355,358
Other Receivables	309,198	273,747	74,028
Other Current Assets	40,142	35,931	39,285
Total Current Assets	879,634	890,300	697,980
PP&E, Net	-	768,084	490,998
Other Assets	8	1,505	1,505
Total Assets	879,634	1,659,889	1,190,483
Liabilities			
Current Liabilities			
Accounts Payable and Accrued Expenses	81,053	492,749	95,091
Accrued Payroll	20,154	14,796	25,250
Total Current Liabilities	101,207	507,545	120,341
Long Term Liabilities			
Intercompany Payable	(259,225)	23,481	22,870
Total Long Term Liabilities	(259,225)	23,481	22,870
Total Liabilities	(158,018)	531,026	143,212
Equity			
Common Stock	187,000	187,000	41,178
Minority Interest	662,173	729,169	708,170
Retained Earnings	188,480	212,693	297,924
Total Equity	1,037,652	1,128,863	1,047,272
Total Liabilities & Equity	879,634	1,659,889	1,190,483

#### Project# 151072 BFA Attachment-G Cont

#### US Renal Care, Inc. USRC Williamsville, Inc. Balance Sheet For Years Ending 12/31/12, 12/31/13, & 12/31/14

or rears change where we we are a set as a set			
	Dec 2012	Dec 2013	Dec 2014
Assets			
Current Assets	ā — — — — — — — — — — — — — — — — — — —		
Cash	266,542	388,766	166,910
A/R, Net	371,131	622,604	691,123
Other Receivables	80,000	(61,724)	(59,167)
Other Current Assets	16,716	20,578	23,933
Total Current Assets	734,389	970,225	822,799
PP&E, Net	0	536,471	351,907
Other Assets	78,745	4,621	4,621
Total Assets	813,135	1,511,316	1,179,327
Liabilities			
Current Liabilities			
Accounts Payable and Accrued Expenses	764,564	769,181	40,794
Accrued Payroll	18,494	9,291	25,380
Total Current Liabilities	783,058	778,472	66,173
Long Term Liabilities			
Intercompany Payable	(158,386)	(34,975)	(493,908)
Total Long Term Liabilities	(158,386)	(34,975)	(493,908)
Total Liabilities	624,672	743,497	(427,735)
Equity			
Common Stock	187,000	187,000	96,876
Minority Interest	41,851	467,170	955,173
Retained Earnings	(40,388)	113,649	555,012
Total Equity	188,463	767,819	1,607,061
Total Liabilities & Equity	813,135	1,511,316	1,179,327

#### Project# 151072 BFA Attachment-G Cont

US Renal Care, Inc. USRC Cheektowaga, Inc. & USRC Cheektowaga Home, Inc. Balance Sheet For Years Ending 12/31/12, 12/31/13, & 12/31/14

or Years Ending 12/31/12, 12/31/13, & 12/31/14			
	Dec 2012	Dec 2013	Dec 2014
Assets			
Current Assets			
Cash	299,400	270,521	632,610
A/R, Net	484,359	489,940	639,455
Other Receivables	209,561	45,518	52,231
Other Current Assets	44,384	60,649	64,003
Total Current Assets	1,037,704	866,628	1,388,299
PP&E, Net	-	997,419	666,417
Other Assets	-	1,557	1,557
Total Assets	1,037,704	1,865,604	2,056,273
Liabilities			
Current Liabilities			
Accounts Payable and Accrued Expenses	509,211	1,052,965	(81,951)
Accrued Payroll	27,834	24,268	36,880
Total Current Liabilities	537,045	1,077,233	(45,071)
Long Term Liabilities			
Intercompany Payable	(220,055)	(311,297)	(228,330)
Total Long Term Liabilities	(220,055)	(311,297)	(228,330)
Total Liabilities	316,990	765,936	(273,401)
Equity			
Common Stock	187,000	187,000	(51,580)
Minority Interest	434,847	710,911	1,458,829
Retained Earnings	98,867	201,759	922,426
Total Equity	720,714	1,099,670	2,329,675
Total Liabilities & Equity	1,037,704	1,865,606	2,056,274

Facility Name	Address	Star Rating
ARIZONA		
Estrella Mountain Dialysis LLC (opened 3/6/13)	9250 West Thomas Road, Suite 120 Phoenix, AZ 85037	***
CALIFORNIA		
ARA – Yuba City Dialysis LLC (opened 11/20/01) d/b/a Yuba Sutter Dialysis	2115 E. Onstott Road Yuba City, CA 95991	☆☆●●●
Dialysis Center of Porterville, LLC (opened 12/17/13)	841 Henderson Ave. Porterville, CA 93257	**
Madera Kidney Center, LLC (opened 9/28/12) d/b/a Madera Dialysis Center	1560 Country Club Drive, Ste. 101 Madera, CA 93638	☆☆☆☆●
COLORADO		
Kidney Center of Arvada LL (opened 7/9/08)	5265 Vance Street Arvada, CO 80002	****
Kidney Center of Bear Creek (opened 6/13/11)	11058 W. Jewell Avenue Lakewood, CO 80227	****
Kidney Center of Lafayette LLC (opened 7/10/08)	2655 Crescent Drive, Suite C Lafayette, CO 80026	****
Kidney Center of Lakewood LLC (opened 7/14/08)	6166 W. Alameda Ave. Lakewood, CO 80266	***•
Kidney Center of Longmont LLC (opened 7/8/08)	1960 Ken Pratt Blvd., Suite A Longmont, CO 80501	☆☆☆☆●
Kidney Center of North Denver LLC (opened 7/31/15) d/b/a The Kidney Center of Wheatridge	6920 West 38th Avenue Denver, CO 90033	The facility wasn't open for the entire reporting period.
Kidney Center of Westminster LLC (opened 8/26/08)	8410 Decatur Street Westminster, CO 80031	***
Kidney Center on Main (opened 3/16/12)	2144 North Main Street, Ste.2 Longmont, CO 80501	****
Parker Kidney Center, LLC (opened 12/18/13)	18320 Cottonwood Drive Parker, CO 80138	**
Thornton Kidney Center, LLC (opened 10/12/11)	8451 Pearl Street Thornton, CO 80229	**●●
Westminster Renal Dialysis, LLC (opened 8/23/13) d/b/a Kidney Center of Northridge	1865 West 121st Avenue, Ste. 300-C Westminster, CO 80234	**
CONNECTICUT		
Comprehensive Dialysis Care LLC (opened 5/11/11)	61 Pomeroy Avenue Meriden, CT 06450	***•
DELAWARE		
American Universal LLC (opened 8/1/14) d/b/a American Kidney Care	1415 Pulaski Highway, Suite B Newark, DE 19702	Not enough data available to calculate a star rating.

Facility Name	Address	Star Rating
American Universal - Hockessin LLC (MCR pending, first patient 7/8/15) d/b/a American Kidney Care Hockessin	5936 Limestone Road, Ste. 101 Hockessin, DE 19707	The facility wasn't open for the entire reporting period.
LORIDA		
ARA – Aventura LLC (opened 9/20/95) d/b/a Aventura Dialysis Center	19010 N.E. 29th Avenue Aventura, FL 33180	***•
ARA – Daytona Beach Dialysis LLC (opened 11/04/05) d/b/a Dialysis Care Center of Daytona	720 Clyde Morris Blvd. Daytona Beach, FL 32114	****
ARA – Naples Dialysis Center LLC (opened 5/4/07)	4529 Executive Drive Naples, FL 34119	***
ARA – Orange Park LLC (opened 02/ /88) d/b/a Northeast Florida Dialysis Center	2141 Loch Rane Boulevard, Ste. 115 Orange Park, FL 32073	****
ARA – Sebring Dialysis LLC (opened 4/1/05) d/b/a Highland Dialysis Center	4245 Sun N Lake Blvd Sebring, FL 33872	****
ARA – Sun City Dialysis LLC (opened 9/24/04) d/b/a Cypress Creek Dialysis Center	952 Cypress Village Blvd. Ruskin, FL 33573	****
ARA – Titusville Dialysis LLC (opened 2/24/93) d/b/a Titusville Dialysis and Kidney Center	801 Garden Street Titusville, FL 32796	***
ARA – West Jacksonville LLC (opened 10/30/02)	425 N. Lee Street, Ste.103 Jacksonville, FL 32204	***
ARA –Boca Raton Dialysis LLC (opened 09/22/00) d/b/a Renal Associates of Boca Raton	1905 Clint Moore Road, Suite 211 Boca Raton, FL 33496	**
ARA Naples South Dialysis Center LLC (opened 2/7/11)	4270 Tamiami Trail East, Suite 1 Naples, FL 34112	***
Arlington Dialysis Center, LLC (opened 2/10/14)	7645 Merrill Road Jacksonville, FL 32277	***
Atlantic Kidney Center LLC (opened 11/1/05)	4700 N. Congress Avenue, Suite 104 West Palm Beach, FL 33407	***
Belle Glade Dialysis Center, LLC (acquired 12/1/14)	933 S.E. 1st Street Belle Glade, FL 33430	<b>☆☆●●●</b>
Big Lake Kidney Center, LLC (opened 11/8/11)	3240 South Highway 441 Okeechobee, FL 34974	***•
Bradenton Dialysis Center LLC (opened 9/12/07)	5837 West 21st Avenue Bradenton, FL 34209	**••
Clewiston Dialysis Center, LLC (acquired 12/1/14)	851 West Ventura Ave. Clewiston, FL 33440	****
Continental Dialysis Care Center, LLC (acquired 8/1/13)	2000 Continental Drive, Suite A West Palm Beach, FL 33407	**
Delray Beach Dialysis Center (opened 6/13/07)	5130 Linton Boulevard Delray Beach, FL 33484	***•

Facility Name	Facility Name Address		Facility Name Address			
Dialysis Care Center of Palm Coast LLC (opened 11/12/08)	Roma Court Unit # 2, 3 & 4 515 Palm Coast Parkway SW Palm Coast, FL 32137	***•				
Florida Dialysis Center of Celebration, LLC (opened 5/27/15)	5051 West Irlo Bronson Memorial Hwy Kissimmee, FL 24746	The facility wasn't open for the entire reporting period.				
Florida Dialysis Center of Haines City, LLC (opened 7/1/15)	2340 North Boulevard West Davenport, FL 32837	The facility wasn't open for the entire reporting period.				
Florida Dialysis Center of Orlando, LLC (opened 10/11/10)	1711 35th Street, Units 109 & 110 Orlando, FL 32839	****				
Fort Lauderdale Renal Dialysis (acquired 4/1/12)	6264 N. Federal Hwy Fort Lauderdale, FL 33308	****				
Fort Myers Kidney Center, LLC (opened 12/12/13)	14181 South Tamiami Trail Fort Myers, FL 33912	***•				
Goldtree Kidney Dialysis LLC (opened 4/23/08)	1407 Southeast Goldtree Drive Port St, Lucie, FL 34952	****				
Greenacres Dialysis Center, LLC (opened 8/12/13)	5702 Lake Worth Road, Suite 1 Greenacres, FL 33463	***•				
Hilliard Dialysis Center LLC (opened 3/27/06)	551858 US Highway 1, Suite 118 Hilliard, Florida 32046	***				
Hollywood Dialysis, LLC (opened 5/19/14)	4000 Hollywood Blvd. Hollywood, FL 33021	***•				
Jupiter Kidney Center LLC (acquired 11/1/05)	1701 Military Trail, Suite 140 Jupiter, FL 33458	****				
Lehigh Acres Dialysis Center LLC (opened 6/22/09) d/b/a Lehigh Kidney Care Center	3227 Lee Boulevard Lehigh Acres, FL 33971	****				
Miami – ARA LLC (opened 2/8/00) d/b/a Miami Regional Dialysis Center	100 N.W.170th Street, Ste. 106 North Miami Beach, FL 33169	***•				
Miami Regional Dialysis Center West (opened 9/14/11)	900 Park Centre Boulevard, Suite 400-C Miami, FL 33169	***•				
Middleburg Dialysis LLC (opened 3/20/06)	2070 Palmetto Street, Suite B-1 Middleburg, FL 32068	☆☆●●●				
Northwest Jacksonville Dialysis Center LLC (opened 4/10/09) d/b/a ARA – North Jacksonville	1725 Oakhurst Avenue Jacksonville, FL 32208	***•				
Palmetto Dialysis Center LLC (opened 6/6/12) d/b/a Plantation Dialysis	3820 US Highway 301N Ellenton, FL 34222	**••				
Southwest Jacksonville Dialysis Center LLC (opened 12/3/08) d/b/a Normandy Village Dialysis Center	1584 Normandy Village Parkway Jacksonville, FL 32221	****				

Facility Name	Facility Name Address	
St. Petersburg Kidney Care, LLC (opened 7/16/12)	810 Third Avenue South St. Petersburg, FL 33701	***
St. Petersburg Kidney Care South, LLC (opened 10/24/14) d/b/a St. Petersburg Kidney Care South		
Western Community Dialysis Center LLC (opened 3/11/09)	11301 Okeechobee Boulevard Royal Palm Beach, FL 33411	****
GEORGIA	· ·	
ARA – Augusta Clinic LLC (opened 7/1/02) d/b/a NCA – Augusta	1000 Telfair Street Augusta, GA 30901	***
ARA – South Augusta Clinic LLC (opened 5/8/02) d/b/a NCA – South Augusta	1649 Gordon Highway Augusta, GA 30906	****
Athens Renal Center, LLC (opened 6/26/14)	2047 Prince Avenue, Suite A Athens, GA 30606	Not enough data available to calculate a star rating.
Dialysis Center of Macon, LLC (opened 6/3/15)	866 Second Street, 1st Fl. Macon, GA 31201	The facility wasn't open for the entire reporting period.
Dublin Dialysis Center, LLC (opened 11/9/11)	2400 Bellevue Road, Suite 29A Dublin, GA 31021	<b>☆☆●●●</b>
Grovetown Dialysis Clinic, L.L.C. (opened 6/2/95) d/b/a NCA - Grovetown	442 Park West Drive Grovetown, GA 30813	**
Hephzibah Dialysis Clinic, LLC(opened 12/18/13)	2516 Tabacco Road Hephzibah, GA 30815	***
Lake Oconee Dialysis Center, LLC (opened 12/22/11)	The Spruce Building Cowles Clinic Campus 1000 Cowles Clinic Way Greensboro, GA 30642	☆☆☆☆●
Louisville Dialysis Clinic, LLC (opened 5/1/09) d/b/a NCA - Louisville	817 Peachtree Street Louisville, GA 30434	***•
Louisville Dialysis Center - Peachtree, LLC (acquired 12/1/14) d/b/a RAI Peachtree St Louisville	1069 Peachtree Street Louisville, GA 30434	****
Macon Southside Dialysis Center, LLC (opened 4/15/15)	2101-2121 Eisenhower Parkway Suite 2117 Macon, GA 31206	The facility wasn't open for the entire reporting period.
Millen Dialysis Center, LLC (acquired 12/1/14) d/b/a BMA of Millen Inc	242 N. Masonic Street Millen, GA 30442	****
Sandersville Dialysis Clinic, LLC (acquired 12/1/14) d/b/a RAI Sandersville	614 South Harris St. Sandersville, GA 31082	***

Facility Name	Facility Name Address		Facility Name Address Star I	
South Augusta Dialysis Clinic, LLC (acquired 12/1/14) d/b/a RAI Dialysis Services South Augusta	3206 Peach Orchard Road Augusta, GA 30906	***		
Swainsboro Dialysis Clinic, LLC (acquired 12/1/14) d/b/a RAI Dialysis Services Swainsboro	3 Medical Center Drive Swainsboro, GA 30401	***		
Warner Robbins Dialysis Center, LLC (opened 2/10/15)	105 Tommy Stalnaker Drive, Suite 100 Warner Robbins, GA 30188	The facility wasn't open for the entire reporting period.		
Waynesboro Dialysis Clinic, L.L.C. (opened 1993 ) d/b/a Waynesboro Dialysis	163 Liberty St. Waynesboro, GA 30380	****		
ILLINOIS				
ARA – Crystal Lake Dialysis LLC (opened 5/16/05) d/b/a Crystal Lake Dialysis Center	6298 Northwest Highway, Suite 300 Crystal Lake, II 60014	★ ● ● ● ●		
ARA – South Barrington Dialysis LLC (opened 4/6/05) d/b/a South Barrington Dialysis Center	33 W. Higgins Road, Suites 920-945 South Barrington, IL 60010	☆☆●●●		
McHenry Dialysis Center, LLC(opened 9/26/12)	4209 Shamrock Lane, Suite A McHenry, IL 60050	***		
KENTUCKY				
Dialysis Services of London, LLC (opened 6/27/13)	306 South Plaza London, KY 40741	****		
Dialysis Services of Pineville, LLC (opened 2/13/13)	12904 Robert L. Madon Bypass, Suite 1 Pineville, KY 40977	**		
University Kidney Center Blue Grass, LLC (opened 1/3/14)	1935 Bluegrass Avenue, Suite 100 Louisville, KY 40215	★★★●●		
University Kidney Center Broadway, LLC (opened 1/2/14)	2821 West Broadway Louisville, KY 40211	***		
University Kidney Center Hikes Lane, LLC (opened 1/3/14)	2271 Hikes Lane Louisville, KY 40218	****		
University Kidney Center, LLC (acquired 7/1/12) d/b/a University of Louisville Dialysis Center	615 Preston Street Louisville, KY 40202	***		
LOUISIANA				
New Orleans Kidney Center LLC (opened 7/2/07)	3434 Prytania Street New Orleans, LA 70115	***•		
MARYLAND				
ARA – Adelphi, LLC (took possession 3/1/02)	1801 Metzerott Road Adelphi, MD 20783	***		
Ellicott City Dialysis Center LLC (opened 5/25/1995)	3419 Plum Tree Drive, Stes. 103-106 Ellicott City, MD 21042	****		
Ellicott Kidney Care LLC (opened 7/8/14)	3000 N. Ridge Road, Suite A Ellicott City, MD 21043	Not enough data available to calculate a star rating.		

Facility Name Address		Star Rating		
Universal Dialysis Center LLC (opened 2/16/11)	3804 Bladenburgs Road Cottage City, MD 20722	***•		
ASSACHUSETTS	•			
ARA - Ludlow Dialysis, LLC (opened 12/12/13)	14 Chestnut Place, Ste. B Ludlow, MA 01056	☆☆☆☆●		
ARA – Springfield Dialysis LLC (opened 7/15/03) d/b/a Springfield Dialysis Center	125 Liberty Street Springfield, MA 01103	***		
Brockton Dialysis Center (acquired 12/11/11)	375 Westgate Drive Brockton, MA 02301	****		
Brockton Healthcare Clinic LLC (opened 8/11/10) d/b/a Brockton Regional Kidney Center	79 Campanelli Industrial Drive Brockton, MA 02301	***		
Dialysis Center of Western Massachusetts LLC (opened 9/29/08)	601 Memorial Drive, Suite H Chicopee, MA 01020	****		
Fall River Kidney Center LLC (acquired 6/1/12)	48 Weaver Street Fall River, MA 02720	***•		
Hawthorn Kidney Center – Wareham LLC (opened 7/12/13)	2991 Cranberry Highway, Suite F1 Wareham, MA 02538	****		
Hawthorn Kidney Center LLC (opened 11/15/11)	537 Faunce Corner Road Dartmouth, MA 02747	***•		
Heritage Dialysis Center LLC (opened 11/24/09)	65 Cooper Street Agawam, MA 01001	***•		
Taunton Healthcare Clinic LLC (opened 7/22/10) d/b/a Taunton Regional Dialysis Center	Mill River Place 1 Washington Street Taunton, MA 02780	★★★★●		
The Dialysis Center of Attleboro, LLC (opened 10/1/14)	Attleboro Crossing 217 South Main St., Store 7 Attleboro, MA 02702	The facility wasn't open for the entire reporting period.		
Waltham Dialysis LLC (opened 3/6/06) d/b/a The Dialysis Center at Waltham	135 Beaver Street Waltham, MA 02452	***•		
Wellesley Dialysis LLC (acquired 11/1/11)	195 Worcester Street Wellesley, MA 02481	***		
HIGAN				
Dearborn Kidney Center, LLC (opened 8/15/14)	5111 Auto Club Drive, Suite 120 Dearborn, MI 48126	Not enough data available to calculate a star rating.		
Nephrology Center of Detroit LLC (opened 7/27/10) d/b/a Wayne County Dialysis Center	20001 Livernois Avenue, Suite 500 Detroit, MI 48221	**		
SOURI				
Gateway St. Louis LLC (opened 2/9/11)	4100 Union Boulevard St. Louis, MO 63115	***•		

Facility Name Address		Star Rating
Metro St. Louis Dialysis – Florissant LLC (opened 7/30/03) d/b/a Metro St. Louis Dialysis - Florissant	10160 FlorissantAvenue St. Louis, MO 63136	***
NEW JERSEY		
Dialysis Center of West Orange, LLC (opened 12/31/13)	101 Old Short Hills Road West Orange, NJ 07052	****
Great Falls Dialysis, LLC (opened 9/18/13)	498 East 30th Street Patterson, NJ 07504	****
Woodbridge Dialysis Center, LLC (opened 2/20/15) d/b/a Garden State Kidney Center	345 Main Street Woodbridge, NJ 07095	The facility wasn't open for the entire reporting period.
Woodland Park Dialysis Center, LLC (opened 5/23/11)	1225 McBride Avenue Woodland Park, NJ 07424	****
IEW YORK		• 
Elizabethtown Center, LLC (acquired 4/1/14)	75 Park St. Elizabethtown, N.Y. 12932	☆☆●●●
Massena Center, LLC (acquired 1/1/15) d/b/a Massena Dialysis Center	290 Main Street Massena, NY 13662	****
Mohawk Valley Dialysis Center, LLC (opened 9/19/12)	115 Town Square Drive Amsterdam, NY 12010	**●●
Plattsburgh Associates, LLC (acquired 12/6/13) d/b/a H.K. Freedman Renal Center	91 Plaza Blvd Plattsburgh, N.Y. 12901	***•
Plattsburgh Associates, LLC (acquired 8/1/14) d/b/a Hastings Hemodialysis Center	20 Fourth Street Malone, NY 12953	***
ОНЮ		
ARA – Bexley LLC (opened 2/5/03) d/b/a Kidney Center of Columbus East	1805 East Main Street Columbus, Ohio 43205	<b>☆☆●●●</b>
ARA – Chillicothe Dialysis LLC (opened 5/17/05) d/b/a Chillicothe Regional Dialysis Center	465 Shawnee Lane Chillicothe, OH 45601	***
ARA – Jackson Dialysis LLC (opened 7/11/12) d/b/a Jackson Regional Dialysis Center	3 Acy Avenue Jackson, Ohio 43640	☆☆●●●
ARA – South Columbus Dialysis LLC (opened 7/14/03) d/b/a Kidney Center of Columbus South	2046 Lockbourne Road Columbus, Ohio 43207	***•
ARA-North Columbus Dialysis LLC (opened 11/26/02) d/b/a Kidney Center of Columbus North	5700 Karl Road Columbus, OH 43229	**●●
ARA-Piketon Dialysis LLC (opened 6/26/07) d/b/a Piketon Regional Dialysis Center	7143 US Route 23 South Piketon, OH 45661	**●●
Boardman Dialysis Center LLC (opened 7/22/10)	7153 Tiffany Blvd Boardman, Ohio 44514	***•
Champion Dialysis Center LLC	4554 Mahoning Ave., NW Warren, OH 44483	**●●

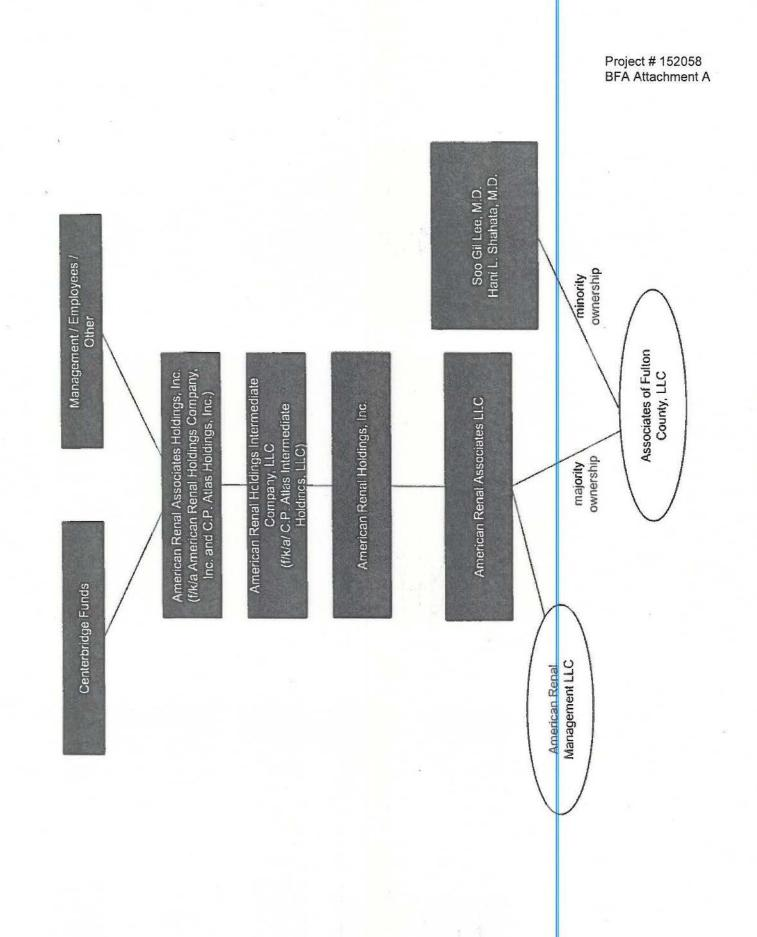
Facility Name	Address	Star Rating
Fairfield Kidney Center LLC (opened 3/7/07)	618 Pleasantville Road Lancaster, OH 43130	****
Kidney Care Centers of Cambridge Ohio LLC (opened 2/21/13)	6901 Glenn Highway, Suite A Cambridge, OH 43725	***
Kidney Care Centers of Coshocton Ohio LLC (opened 10/17/12)	23649 Airport Road Coshocton, OH 43812	****
Kidney Care Centers of Zanesville Ohio LLC (opened 12/17/08) d/b/a Kidney Care Centers of Zanesville	3239 Maple Avenue Zanesville, Ohio 43701	****
Kidney Center of Bexley LLC (opened 4/3/12)	1151 College Avenue Columbus, Ohio 43209	****
Pickaway Dialysis Center LLC (opened 6/8/07)	1180 North Court Street Circleville, OH 43113	****
Warren Dialysis Center LLC (opened 2/24/10)	8720 East Market Street, Suite 1A Howland, OH 44484	***
Youngstown-Warren Home Dialysis LLC(opened 4/19/11)	4531 Belmont Avenue Youngstown, Ohio 44505	Not enough data available to calculate a star rating.
PENNSYLVANIA		
ARA – Hazleton LLC (opened 8/13/01) d/b/a The Kidney Center of Greater Hazleton	426 Airport Road 2 Beltway commons Hazle Township, PA 18202	* • • • •
ARA Dialysis Unit at Ohio Valley Hospital LLC (opened 6/12/09)	27 Heckel Road, Suite 113 McKees Rocks, PA 15136	****
ARA –Newcastle Dialysis LLC (opened 11/3/04) d/b/a New Castle Dialysis Center	100 Jefferson Street, Ste. 187 New Castle, PA 16101	**
Bensalem Dialysis Center LLC (opened 11/19/07)	1336 Bristol Avenue, Suite 130 Bensalem, PA 19020	***
Bristol Dialysis LLC (opened 1/3/07) d/b/a Dialysis Center of Bucks County	1900 Frost Road, Keystone Park Bristol, PA 19007	***•
Butler – AR A LLC (opened 12/13/00) d/b/a Butler County Dialysis Center	229 W. Diamond Street Butler, Pennsylvania 16001	***•
Central Kittanning Dialysis Center LLC (opened 3/22/88)	One Nolte Drive, Suite 720 Kittanning, PA 16201	***
Langhorne Dialysis LLC (opened 3/08/07)	880 Town Center Drive Langhorne, PA 19047	☆☆☆☆●
The Dialysis Center of North Philadelphia, LLC (opened 6/29/15)	1300 West Lehigh Avenue, Ste. 106 Philadelphia, PA 19132	The facility wasn't open for the entire reporting period.
The Kidney Center of South Philadelphia, LLC (opened 7/10/15)	1930 South Broad St., Unit 7 Philadelphia, PA 19145	The facility wasn't open for the entire reporting period.

Facility Name Address		Star Rating		
Woodhaven Dialysis Center LLC (opened 12/28/09)	sis Center LLC (opened 12/28/09) 1336 Bristol Pike, Suite 110 Bensalem. PA 19020			
RHODE ISLAND	·			
ARA – East Providence Dialysis LLC (opened 6/4/04) d/b/a Dialysis Center of East Providence	318 Waterman Avenue East Providence, RI 02914	★☆☆☆●		
ARA – Johnston Dialysis LLC (opened 4/29/05) d/b/a Dialysis Center of Johnston	1526 Atwood Avenue Johnston, RI 02919	***•		
ARA – Pawtucket Dialysis LLC (opened 4/9/99) d/b/a Dialysis Center of Pawtucket	201 Armistice Blvd. Pawtucket, RI 02860	***		
ARA – Providence Dialysis LLC (opened 8/13/99) d/b/a Dialysis Center of Providence	9 Plenty Street Providence, R.I. 02907	****		
ARA – Tiverton Dialysis LLC (opened 9/3/98) d/b/a Dialysis Center of Tiverton	22 Hurst Lane Tiverton, RI 02878	***		
Dialysis Center of Wakefield LLC (acquired 5/1/06)	10 High Street, Suites C, D & E Wakefield, RI 02879	****		
Dialysis Center of West Warwick LLC (acquired 5/1/06) d/b/a Dialysis Center of Warwick	1775 Bald Hill Road Warwick, RI 02886	***•		
Dialysis Center of Westerly LLC (acquired 5/1/06)	1 Rhody Road Westerly, RI 02891	***		
Dialysis Center of Woonsocket LLC (acquired 5/1/06)	2100 Diamond Hill Road Woonsocket, RI 02895	☆☆☆☆●		
OUTH CAROLINA				
Carolina Dialysis LLC (opened 11/16/06)	115 Interstate Park Spartanburg, SC 29303	***		
Central Columbia Kidney Center LLC (acquired 12/1/10)	3511 Medical Drive, Suite 200 Columbia, SC 29203	****		
Columbia Northeast Kidney Center LLC (acquired 12/1/10)	7499 Parklane Road, suite 136 Columbia, SC 29223	***		
Dentsville Kidney Center, LLC (opened 12/29/14)	201 Columbia Mall Blvd., Ste. 141 Columbia, SC 29223	The facility wasn't open for the entire reporting period.		
Greenville Dialysis Clinic LLC (opened 10/18 /12)	220 Howe Street Greenville, SC 29601	***		
Keowee Dialysis Center LLC (opened 9/7/12)	537 Highway 123 Seneca, SC 29678	***		
North Main Kidney Center LLC (opened 1/7/11)	3900 North Main Street Columbia, SC 29203	<b>☆☆●●●</b>		
Seneca Dialysis Center, LLC (acquired 12/1/14)	685 South Oak Street Seneca, SC 29678	***		
Spartanburg Dialysis, LLC (opened 5/16/12)	128 Dillon Drive Spartanburg, SC 29307	***•		

Facility Name	Facility Name Address		Facility Name     Address     Star Rational Star Rationa Star Rat	
TEXAS				
Ameri Tech Kidney Center - Arlington, LLC (acquired 8/1/13)	Arlington, LLC (acquired 8/1/13) 1138 S. Bowen Road Arlington, TX 76013			
Ameri Tech Kidney Center - Bedford, LLC (acquired 8/1/13)	1600 Central Drive, suite 130 Bedford, TX 76022	****		
Bay City Dialysis LLP (opened 4/1/11) d/b/a Bay City Regional Dialysis Center	200 Medical Center Court, Suite 200 Bay City, TX 77414	***		
Beaumont – ARA Dialysis LLP (opened 10/24/01) d/b/a Beaumont Kidney Center Kidney Center of Beaumont	1085 South 23rd Street Beaumont, Texas 77707	***•		
Brazoria County Dialysis LLP (opened 11/29/11)	405 This Way Street Lake Jackson, TX 77566	****		
Complete Dialysis Care, LLC (opened 10/15/14)	7th Street Medical Building Odessa, TX 79761	Not enough data available to calculate a star rating.		
DeSoto Regional Dialysis Center, LLC (Medicare certification pending -First patient started 11/17/14)	2651 Bolton Boone Drive, Bldg. B DeSoto, TX 75115	The facility wasn't open for the entire reporting period.		
Grand Prairie Dialysis Center, LLC (acquired 12/1/12)	550 South Carrier Parkway, Ste. 450 Grand Prairie, TX 76015	☆☆☆☆●		
Irving Regional Dialysis Center, LLC (Medicare certification pending -First patient started 6/17/15)	2535 Airport Fwy Irving, TX 75602	The facility wasn't open for the entire reporting period.		
Jasper – ARA Dialysis LLP (opened 8/03/01) d/b/a Kidney Center of Jasper	930 Marvin Hancock Drive Jasper, Texas 75951	***		
Matagorda Dialysis Care, LLP(acquired 12/1/13)	1105 Avenue H Bay City, TX 77414	****		
North Arlington Dialysis Center, LLC (acquired 10/14/14) d/b/a Eastchase Dialysis Center	1451 Eastchase Parkway Fort Worth, Texas 76120	Not enough data available to calculate a star rating.		
Regional Dialysis Center of Lancaster, LLC (Medicare certification pending -First patient started 9/22/14)	2500 West Pleasant Run road, Suite 100 Lancaster, TX 75146	The facility wasn't open for the entire reporting period.		
Regional Dialysis Center of Mesquite, LLC (Medicare certification pending -First patient started 10/8/14)	1650 Republic Parkway Mesquite, TX 75150	The facility wasn't open for the entire reporting period.		
South Arlington Dialysis Center, LLC (acquired 12/1/12)	3295 South Cooper St., Ste. 137 Arlington, TX 76015	☆☆☆☆●		
Space City Dialysis Center LLC (opened 10/31/13)	6518 Memorial Drive Texas City, TX 77591	**		

Facility Name	Address	Star Rating
Wharton Dialysis Care, LLP (opened 3/24/15)	207 N. Alabama Road Wharton, TX 77488	The facility wasn't open for the entire reporting period.
Woodville Dialysis Center LLP (opened 5/2/07)	Pecan Plaza, 1900 Bluff Street U.S. Highway 109 Woodville, TX 75979	★★★★●
VIRGINIA		•
ARA – Forest Park Dialysis LLC (opened 2/3/05) d/b/a Forest Park Dialysis Center	1603 Santa Rosa Road Richmond, VA 23229	***•
ARA – Richmond Dialysis LLC d/b/a Westhampton Dialysis Center (opened 4/22/98)	5320 Patterson Ave. Richmond, VA 23226	**
ARA Mechanicsville Dialysis LLC Date Associated: (acquired 8/1/03) d/b/a Mechanicsville Dialysis Center	8400 North Run Medical Drive Mechanicsville, VA 23116	***
ARA-South Laburnum Dialysis LLC (opened 8/15/07)	4817 S. Laburnum Avenue Richmond, VA 23231	***•
Westhampton Regional Dialysis Center LLC(opened 8/6/12) d/b/a Raceway Dialysis Center	500 East Laburnum Ave. Richmond, VA 23222	* • • • •
WASHINGTON DC		
Capitol Dialysis LLC (opened 05/21/01) d/b/a Capitol Dialysis	140 Q Street N. E., Suite 100 Washington, DC 20002	***
Howard University Dialysis Center (acquired 3/1/12)	2041 Georgia Avenue NW Washington, DC 20060	***
WISCONSIN		
ARA – Milwaukee Dialysis LLC (opened 12/5/2005) d/b/a Milwaukee Dialysis Center	4775 North Green Bay Avenue Milwaukee, WI 53209	***•

Information retrieved on 10/15/2015 from http://www.medicare.gov/DialysisFacilityCompare/search.html



#### AMERICAN RENAL HOLDINGS INC. AND SUBSIDIARIES

Consolidated Balance Sheets

As of December 31, 2014 and 2013 (in thousands, except share data)

		2014	2013
Assets			
Current assets:			
Cash	\$	46,046 \$	32,864
Accounts receivable, less allowance for doubiful accounts of \$6,648		allowing and here"	
and \$4,149 at December 31, 2014 and 2013, respectively		70,932	69,242
Inventories		4,829	4,440
Prepaid expenses and other current assets		14,813	9,155
Income tax receivable		858	1,155
Deferred tax asset		5,137	6,592
Total current assets		142,615	123,448
Property and equipment, net		126,539	109,774
Deferred financing costs, net		2,345	2,549
Intangible assets, net		27,366	31,759
Other long-term assets		6,630	7,134
Goodwill		566,851	563,200
	2 <b>-</b>		
Total assets	s	872,346 \$	837,864
Liabilities and Equity			
Current liabilities:			
Accounts payable	5	22,052 \$	27,372
Accrued compensation and benefits		18,472	17,104
Accrued expenses and other current liabilities		28,213	34,002
Current portion of long-term debt		15,943	11,001
Current portion of capital lease obligations		5	57
Total current liabilities		84,685	89,536
Long-term debt, less current portion		646,657	637,053
Capital lease obligations, less current portion			5
Other long-term labdines		9,221	6,444
Deferred tax liabilities		20,052	14,461
Total liabilities		760,615	747,499
Commitments and contingencies			
Noncontrolling interests subject to put provisions		90,972	82,539
Equity:			
Common stock, no par value, 1,000 shares authorized, issued and outstanding at December 31, 2014 and 2013			
Additional paid-in capital			4,443
Receivable from noncontrolling interest holders		(657)	(271)
Accumulated deficit		(156,951)	(171,140)
Accumulated other comprehensive income, net of tax		276	835
Total American Renal Holdings Inc. deficit		(157,332)	(166,133)
Noncontrolling interests not subject to put provisions		157,552)	
			173,959
Total equity		20,759	7,826
Total habilities and equity	s	872,346 \$	83*,864

#### AMERICAN RENAL HOLDINGS INC. AND SUBSIDIARIES

Consolidated Statements of Operations Years ended December 31, 2014 and 2013 (in thousands)

		2014	2013
Patient service operating revenues	\$	563,550	\$ 498,699
Provision for uncollectible accounts		2,816	2,773
Net patient service operating revenues		560,734	495,926
Operating expenses:			
Patient care costs		329,847	288,384
General and administrative		62,954	72,450
Transaction-related costs		-	533
Depreciation and amortization		28,527	23,707
Total operating expenses	1993	421,328	385,074
Operating income	3	139,406	110,852
Interest expense, net		(44,079)	(39,396)
Loss on early extinguishment of debt		-	(21,503)
Income before income taxes		95,327	49,953
Income tax expense (benefit)		12,843	(3,194)
Net income		82,484	53,147
Less: Net income attributable to noncontrolling interests		(66,209)	(62,074)
Net income (loss) attributable to American Renal Holdings Inc.	\$	6,275	\$ (8,927)

#### AMERICAN RENAL HOLDINGS INC. AND SUBSIDIARIES

Consolidated Statements of Comprehensive Income (Loss)

Years ended December 31, 2014 and 2013 (in thousands)

	5	2014		~	2013
Net income	\$	82,	484	\$	53,147
Unrealized (loss) gain on interest rate swaps, net of tax		(	559)		835
Total comprehensive income		81,	25		53,982
Less: Comprehensive income attributable to noncontrolling interests		(66,	209)		(62,074)
Total comprehensive income (loss) attributable to					
American Renal Holdings Inc.	\$	15,	716	\$	(8,092)

#### Gloversville Dialysis Center Pro Forma Balance Sheet

Assets	Day 1
Current Assets	
Cash	\$300,000
Total Current Assets	\$300,000
Net Propertry, Plant & Equipment	<u>\$1,359,254</u>
Total Assets	\$1,659,254
Liabilities & Equity	
Liabilities	
Total Current Liabilities	\$0
Long and Short Term Debt	
Facility	<u>\$1,359,254</u>
Total Liabilities	\$1,359,254
Equity	
Equity - ARA	\$153,000
Equity- Partners	\$147,000
Net Equity	\$300,000
Total Liabilities & Equity	\$1,659,254

Balan	hawk Valley Dialysis Cen ice Sheet and Income Sta or the period 1/1/13-8/3	atements		Bafance Sheet	irgh Dialysis, LLC and Income Statemen iod 1/1/14-8/31/15	5	Balance Sheet a	town Center, LLC and Income Statem ad 4/1/14-8/31/15	
	Balance Sheet							r	
· · · · · · · · · · · · · · · · · · ·	Int Fin Stat for the period 1/1/15- 8/31/15	Int Fin Stat for 2014	2013		Int Fin Stat for the period 1/1/15- 8/31/15	Int Fin Stat for 2014		Int Fin Stat for the period 1/1/15-8/31/15	Int Fin Stat for th period 4/1/14- 12/31/14
Assets				Assets			Assets		
Cash	\$157,252	\$141,701	\$762,233	Cath	\$358,802	\$677,380	Cach	\$24,645	
Total Accounts Receivable &	3137,132		1	Total Accounts Receivable &	* \$330,002	2011,200	Total Accounts Receivable &	324,043	\$23,36
Other Current Assets	\$472,334			Other Current Assets	\$595,436	\$889,483	Other Current Assets	\$1\$5,937	\$157,9
Total Fixed Assets	\$1,135,611		\$1,333,477	Total Fixed Assets	\$2,597,663	\$2,671,642	Total Fixed Assets	\$370,453	\$377,49
Total Other Assets	\$28,742		\$25,353	Total Other Assets	\$21,580	\$18,905	Total Other Assets	56,187	\$2.5
Total Assets	<u>\$1.793.939</u>	\$1,919,607	52,299,387	Total Assets	\$3,573,481	\$4,257,410	Total Assets	\$557.222	<u>\$\$61.3</u>
Liabilities and Equity	*		•	Liabilities and Equity			Liabilities and Equity		
Total Accounts Payable	589,455	\$95,348	\$149.614	Total Accounts Payable	\$152,215	\$347,278	Total Accounts Payable	\$50,372	\$40,15
Total Other Current Liabilitie		\$452,433		Total Other Current Liabilities	\$938,558	\$866,626	Total Other Current Liabilities	\$230,633	\$165,41
Total Current Liabilities	\$\$77,445	\$547,781	B	Total Current Liabilities	\$1,090,773	\$1,213,904	Total Current Liabilities	\$281,005	\$205,5
Tatablana Tara Labitara	C 101 C 10	6602.052	C020 407		(1. )r( 100)	C1 CC 4 C22			
Total Long Term Liabilities Total Liabilities	<u>\$401,648</u> \$979,093	\$583,852 \$1,131,633	\$820,487 \$1,556,848	Total Long Term Liabilities Total Liabilities	<u>\$1,356,182</u> \$2,446,955	\$2,868,726	Total Long Term Liabilities	\$218,224 \$499,229	<u>\$263,76</u> \$469,33
Equity				Equity		_	Equity	+ *	
Total Equity	\$814,846	\$787,974	\$742,539	Fotal Equity	\$1,126,526	\$1,388,684	Total Equity	<u>\$57,993</u>	\$92,02
Total Liabilities and Equity	<u>\$1.793.939</u>	<u>\$1,919,607</u>	52,299,387	Total Liabilities and Equity	\$3,573,481	\$4.257.410	Total Liabilities and Equity	\$557,222	\$561,36
	Income Statement		•	Incon	ne Statement		Incom	e Statement	
Revenues	\$2,486,582	\$4,028,060	\$4,053,322	Revenues	\$5,533,415	\$8,707,924	Revenues	\$692,876	\$905,74
Expenses	\$1,937,733	Contra	52,194,206	and the second se	\$3,528,365		Expenses	\$768,395	\$901,59
Total Other Income/(Expense	10 # 41	(\$555.053)	And a second	Total Other Income/(Expense)	\$32,7901		Total Other Income/(Expense)	(\$8,518)	(\$11.01
Total Net Income/(Loss)	5426,871	and a second second second second	and the second	Total Net Income/(Loss)	52,037,840	Carl and the local data	Total Net Income/(Loss)	(\$84.037)	(\$6.80

Plattsburgh Assoc	tiates, LLC d/b/a Hastings Hem	Massena Center, LLC				
Balar	Balance Sheet and Income Statements			Balance Sheet and Income Statement		
f	or the period -8/1/14-8/31/15	for the period 1/1/2015-8/31/15				
	Balance Sheet					
	Int Fin State for the period 1/1/15-8/31/15	Int Fin Stat for the period 8/1/14-12/31/14		Int Fin Stat for the period 1/1/2015-8/31/15		
Assets			Assets	~~~~		
Cash	\$14,951	\$21,971	Cash	\$17,93		
Total Accounts Receivable & Other Current Assets	\$274,049	\$346,826	Total Accounts Receivable & Other Current Assets			
Total Fixed Assets	\$729,637	A data data data data data data data dat	Total Fixed Assets	\$392,999		
Total Other Assets	\$19,187	\$24,523	Total Other Assets	\$25,36		
Total Assets	\$1.037.824	<u>\$1.100.017</u>	Total Assets	\$1.160.087		
Liabilities and Equity			Liabilities and Equity			
Total Accounts Payable	\$62,641	\$91,255	Total Accounts Payable	\$93,765		
Total Other Current Liabilities	\$553,120	\$338,117	Total Other Current Liabilities	\$545,93		
Total Current Liabilities	\$615,761	\$429,372	Total Current Liabilities	\$639,700		
Total Long Term Liabilities	\$556,049	<u>\$661,657</u>	Total Long Term Liabilities	\$575,87		
Total Liabilities	\$1,171,810	\$1,091,029	Total Liabilities	\$1,215,571		
Equity			Equity			
Total Equity	(\$133,986)	<u>\$8,988</u>	Total Equity	(\$55,484		
Total Liabilities and Equity	\$1,037,824	\$1,100,017	Total Liabilities and Equity	\$1,160,087		
1.200	Income Statement		Income Sta	tement		
Revenues	\$977,827	\$738,856	Revenues	\$1,275,853		
Expenses	\$1,345,549	\$895,447		\$1,598,133		
Total Other Income/(Expense)	(\$25,252)		Total Other Income/(Expense)	(\$25,365		
Total Net Income/(Loss)	(\$392,974)		Total Net Income/(Loss)	(\$347,645		

Facility Name	Address	Star Rating
ARKANSAS		
Pine Bluff Dialysis, Inc. d/b/a Kidney Center of McGehee	610 Holly St Mc Gehee, AR 71654-2109	****
Pine Bluff Dialysis, Inc. d/b/a Pine Bluff - U.S. Renal Care	2800 W 28th Street Pine Bluff, AR 71603	****
U.S. Renal Care of Northeast Arkansas LLC d/b/a Paragould - U.S. Renal Care	901 W Kingshighway Paragould, AR 72450	****
CALIFORNIA		
300 S. Robertson Dialysis, LLC d/b/a U.S. Renal Care Westside Dialysis	300 S Robertson Blvd Los Angeles, CA 90048-3806	CMS determined that at least one measure for Star rating was not accurate.
Barnny Jepp, LLC d/b/a U.S. Renal Care Grand Avenue Dialysis	1400 S Grand Ave 105 Los Angeles CA 90015-3048	CMS determined that at least one measure for Star rating was not accurate.
Briggsmore Kidney Center, LLC d/b/a U.S. Renal Care Parkway Dialysis	2200 Plaza Pkwy Suites B1-B4 Modesto CA 95350-6222	***
Carson-Avalon Dialysis, LLC d/b/a U.S. Renal Care Carson Dialysis	930 E Dominguez St Ste B, C, D Carson, CA 90746-3625	****
Gala Dialysis, LLC	1666 W 3rd St Los Angeles, CA 90017-1138	****
Innovative Dialysis Center of Northridge, LLC d/b/a U.S. Renal Care Northridge Dialysis	18546 Roscoe Blvd Ste 108 Northridge CA 91324-4667	***
Innovative Dialysis Center of Verdugo Hills, LLC d/b/a U.S. Renal Care Verdugo Hills Dialysis	1808 Verdugo Blvd Ste 200 Glendale, CA 91208-1477	****
Innovative Dialysis Center of West Los Angeles, LLC d/b/a U.S. Renal Care West Los Angeles Dialysis	1801 S La Cienega Blvd Ste 100 Los Angeles, CA 90035-4660	****
Innovative Dialysis Centers of La Jolla, LLC d/b/a U.S. Renal Care Chula Vista Home Dialysis	2082 Otay Lakes Rd Ste A-1 Chula Vista, CA 91915-1367	Not enough data available to calculate a star rating.
Innovative Dialysis Centers of La Jolla, LLC d/b/a U.S. Renal Care Chula Vista Dialysis	2084 Otay Lakes Rd, Ste 101 Chula Vista CA 91915	Not enough data available to calculate a star rating.
Innovative Dialysis of Patterson, LLC d/b/a U.S. Renal Care Patterson Dialysis	1700 Keystone Pacific Highway, Suite A-1 Patterson, CA 95363	The facility wasn't open for the entire reporting period.
Kidney Center of Los Angeles, LLC d/b/a U.S. Renal Care Los Angeles Dialysis	1125 W Sixth St Ste 101 Los Angeles, CA 90017-1896	****
Kidney Center of Panorama City, Inc. d/b/a U.S. Renal Care Panorama City Dialysis	14600 W. Roscoe Blvd Panorama City, CA 91402	***

Facility Name	Address	Star Rating
Kidney Center of Sherman Oaks, Inc. d/b/a U.S. Renal Care Sherman Oaks Dialysis	4955 Van Nuys Blvd Ste # 111 Sherman Oaks, CA 91403-1850	****
Kidney Center of Van Nuys, Inc. d/b/a U.S. Renal Care Van Nuys Dialysis	14624 Sherman Way Ste # 106 Van Nuys, CA 91405-2287	**
Long Beach Dialysis Center, LLC d/b/a U.S. Renal Care Long Beach Dialysis	1045 Atlantic Ave Ste 108 Long Beach, CA 90813-3414	<b>☆☆</b> ●●●
Metropolitan Dialysis Center, LLC d/b/a U.S. Renal Care Rosemead Dialysis	3100 Del Mar Ave Rosemead CA 91770-2326	***
Modesto Kidney Center, LLC d/b/a U.S. Renal Care Modesto Dialysis	305 E Granger Ave Modesto CA 95350-4345	<b>☆☆</b> ●●●
Montebello Dialysis Center, LLC d/b/a U.S. Renal Care Montebello Dialysis	433 N. 4th Street, Ste Montebello CA 90640	***
Monterey Peninsula Dialysis, LLC d/b/a U.S. Renal Care Monterey Dialysis	2066 Fremont St Monterey, CA 93940-5237	***
Northridge Dialysis Center, LLC	9325 Reseda Blvd Northridge , CA 91324-2983	CMS determined that at least one measure for Star rating was not accurate.
Oakdale Kidney Center, LLC d/b/a U.S. Renal Care Oakdale Dialysis	1405 W F St Oakdale, CA 95361-3573	****
Pacific South Bay Dialysis, LLC d/b/a U.S. Renal Care Earl Street Dialysis	20911 Earl Street Suite 160 Torrance, CA 90503	***
Pacific South Bay Dialysis, LLC d/b/a U.S. Renal Care Gardena Dialysis	1045 W Redondo Beach Blvd Ste 105 Gardena, CA 90247-4184	***
Pacific South Bay Dialysis, LLC d/b/a U.S. Renal Care Lomita Dialysis	1830 Lomita Blvd Lomita, CA 90717-1906	****
Pacific South Bay Dialysis, LLC d/b/a U.S. Renal Care Redondo Beach Dialysis	514 N Prospect Ave Redondo Beach, CA 90277-3036	**
Pacific South Bay Dialysis, LLC d/b/a U.S. Renal Care Skypark Dialysis	3295 Skypark Dr Torrance, CA 90505-5004	**
Pacific South Bay Dialysis, LLC d/b/a U.S. Renal Care Pacific Gateway Dialysis	1149 W 190th St Ste 1004 Gardena, CA 90248-4321	<b>☆☆●●●</b>
Renal CarePartners of Los Angeles, Inc. d/b/a U.S. Renal Care Culver City Dialysis	9808 Venice Blvd Ste 200 Culver City, CA 90232-6809	<b>☆☆●●●</b>
Simi Dialysis Center, LLC	1407 E Los Angeles Ave Ste G & H Simi Valley, CA 93065-2863	CMS determined that at least one measure for Star rating was not accurate.
Sylmar Dialysis, LLC	12151 San Fernando Road Sylmar, CA 91342	The facility wasn't open for the entire reporting period.

Facility Name	Address	Star Rating
Torrance Dialysis Center, LLC d/b/a U.S. Renal Care Torrance Dialysis	20430 Hawthorne Blvd Torrance, CA 90503-2404	****
West Coast Dialysis Center, LLC d/b/a U.S. Renal Care West Coast Dialysis	3780 Kilroy Airport Way Ste 110 Long Beach, CA 90806-2458	**
LORIDA	· · · ·	÷
RCP Home Program, Inc. d/b/a U.S. Renal Care Davie Dialysis	4970 SW 52nd Street Suite 302 Davie FL 33314-5524	****
Renal CarePartners at Memorial West, LLC d/b/a U.S. Renal Care Memorial West Dialysis	601 N Flamingo Road Ste 109 Hollywood, FI 33028	****
Renal CarePartners of Delray Beach, LLC d/b/a U.S. Renal Care Delray Beach Dialysis	15300 Jog Rd Unit 104-106 Delray Beach, FL 33446-2164	****
Renal CarePartners of West Palm Beach, LLC d/b/a U.S. Renal Care West Palm Beach Dialysis	300 Executive Center Dr Ste 101 West Palm Beach FL 33401-4842	****
GEORGIA		
DCA of Adel, LLC d/b/a U.S. Renal Care Adel Dialysis	701 N. Hutchinson Ave Adel, GA 31620	***
DCA of Calhoun, LLC d/b/a U.S. Renal Care Calhoun Dialysis	105 Professional Pl Calhoun GA 30701	****
DCA of Central Valdosta, LLC d/b/a U.S. Renal Care Central Valdosta Dialysis	506 N. Patterson St Valdosta GA 31601	***
DCA of Fitzgerald, LLC d/b/a U.S. Renal Care Fitzgerald Dialysis	402 S Grant St Fitzgerald GA 31750	****
DCA of Hawkinsville, LLC d/b/a U.S. Renal Care Hawkinsville Dialysis	292 Industrial BLvd Suite 100 Hawkinsville GA 31036	***
Innovative Dialysis Centers of La Grange, LLC d/b/a U.S. Renal Care LaGrange Dialysis	1300 Lafayette Pkwy Ste D Lagrange, GA 30241-2612	****
DCA of Royston, LLC d/b/a U.S. Renal Care Royston Dialysis	611 Cook St Royston GA 30662	***
DCA of SO GA, LLC d/b/a U.S. Renal Care South Georgia Dialysis	3564 N Crossing Cir Ste A Valdosta GA 31602	***
Innovative Dialysis Centers of La Grange, LLC d/b/a U.S. Renal Care LaGrange Dialysis	1300 Lafayette Pkwy Ste D Lagrange, GA 30241-2612	****
Innovative Home Dialysis of Georgia LLC d/b/a U.S. Renal Care Georgia Home Dialysis	3753 Marietta Hwy Suite 100 Canton GA 30114	Not enough data available to calculate a star rating.
Renal CarePartners of Cumming, LLC d/b/a U.S. Renal Care Cumming Dialysis	1370 Buford Hwy Ste 112 Cumming, GA 30041-2723	***
Renal CarePartners of Dahlonega, LLC d/b/a U.S. Renal Care Dahlonega Dialysis	73 Maxwell Ln Ste 3 Dahlonega, GA 30533-7146	Facility Information Not Available
Renal CarePartners of Dunwoody, Inc. d/b/a U.S. Renal Care Dunwoody Dialysis	7840 Roswell Rd Suite 310 Sandy Springs, GA 30350-4889	* • • • •

Facility Name	Address	Star Rating
Renal CarePartners of Griffin, LLC d/b/a U.S. Renal Care Griffin Dialysis	1837 W McIntosh Rd Griffin, GA 30223-1787	***
Renal CarePartners of Roswell, LLC d/b/a U.S. Renal Care Roswell Dialysis	11660 Alpharetta Hwy Ste 650 Roswell, GA 30076-4968	***
USRC Dalton, LLC d/b/a U.S. Renal Care Dalton Dialysis	1009 Professional Blvd Dalton GA 30720-2506	<b>☆☆●●●</b>
USRC Murray County, LLC d/b/a U.S. Renal Care Murray County Dialysis	108 Hospital Dr Chatsworth GA 30705-2058	***
USRC Valdosta Home Program, LLC	3564 N Crossing Cir Ste A Valdosta GA 31602	***
USRC Winder, LLC d/b/a U.S. Renal Care Winder Dialysis	429 Loganville Highway Ste 105 Winder, Georgia 30680-4014	The facility wasn't open for the entire reporting period.
GUAM	·	
Renal Centers of Guam, LLC d/b/a U.S. Renal Care Dededo Dialysis	600 Harmon Loop Rd Dededo, GU 96929-6536	***
RSA-Guam, LLC d/b/a U.S. Renal Care Sinajana Dialysis	736 Route 4 Sinajana, GU 96910	***
RSA-Guam, LLC d/b/a U.S. Renal Care Tamuning Dialysis	633 Gov Carlos G Camacho Rd Ste 106 Tamuning, GU 96913-3143	CMS determined that at least one measure for Star rating was not accurate.
RSA-Tumon, LLC d/b/a U.S. Renal Care Tumon Dialysis	1406 N Marine Corp Dr Upper Tumon, GU 96913-1406	***
ILLINOIS		
Northwestern Medical Faculty Foundation Dialysis Center, LLC	201 E. Huron, Suite 12-240, Chicago, IL 60611	****
USRC Advanced Home Therapies, LLC d/b/a U.S. Renal Care Advanced Home Therapies Downers Grove	1201-A Butterfield Road Downers Grove, IL 60515	Not enough data available to calculate a star rating.
USRC Oak Brook, LLC d/b/a U.S. Renal Care Oak Brook Dialysis	1201-B Butterfield Road Downers Grove, IL 60515	****
USRC Streamwood, LLC d/b/a U.S. Renal Care Streamwood Dialysis	149 E Irving Park Rd Streamwood IL 60107	***•
USRC Villa Park, LLC d/b/a U.S. Renal Care Villa Park Dialysis	200 E North Ave Villa Park IL 60181-1221	***
USRC VP Home, LLC d/b/a U.S. Renal Care Villa Park Home Dialysis Program	202 E North Ave Villa Park IL 60181-1221	***
MARYLAND		
DCA of Chesapeake, LLC d/b/a U.S. Renal Care Chesapeake Dialysis	305 College Parkway Arnold MD 21012	***

Facility Name	Address	Star Rating
DCA of Chevy Chase, LLC d/b/a U.S. Renal Care Chevy Chase Dialysis	3 Bethesda Metro Center Suite B-005 Bethesda, MD 20814	****
DCA of Hyattsville, LLC d/b/a U.S. Renal Care Hyattsville Dialysis	4920 LaSalle Road Hyattsville, MD 20782	****
DCA of North Baltimore, LLC d/b/a U.S. Renal Care North Baltimore Dialysis	2700 N Charles St Suite 102 Baltimore MD 21218	****
DCA of Rockville, LLC d/b/a U.S. Renal Care Rockville Dialysis	11800 Nebel St Rockville MD 20852	***
DCA of West Baltimore, LLC d/b/a U.S. Renal Care West Baltimore Dialysis	22 S Athol St Baltimore MD 21229	****
Renal CarePartners of Prince Frederick, LLC d/b/a U.S. Renal Care Prince Frederick	205 Steeple Chase Dr Ste 201 Prince Frederick, MD 20678-4053	***
USRC Bethesda, LLC d/b/a U.S. Renal Care Bethesda Dialysis	4701 Sangamore Rd, Ste P017 Bethesda, MD 20816	****
IISSOURI	·	
Renal Services of America, Inc. d/b/a U.S. Renal Care Creve Coeur Dialysis	1009 Executive Parkway Dr Creve Coeur, MO 63141-6324	<b>☆☆●●●</b>
Renal Services of America, Inc. d/b/a U.S. Renal Care Ellisville Dialysis	257 Clarkson Rd Ellisville, MO 63011-2219	***•
Renal Services of America, Inc. d/b/a U.S. Renal Care Fenton Dialysis	850 Horan Dr Fenton, MO 63026-2408	***
RSA-St. Louis, LLC d/b/a U.S. Renal Care St Charles Dialysis	2655 Muegge Rd Ste 101 & 102 Saint Charles, MO 63303-3145	****
USRC Ferguson, LLC d/b/a U.S. Renal Care Ferguson Dialysis	800 Chambers Rd Ferguson, MO 63135	****
USRC West County, LLC d/b/a U.S. Renal Care West County Dialysis	13190 South Outer Forty Rd Town and Country, MO 63017	****
EW JERSEY		
DCA of Vineland, LLC d/b/a U.S. Renal Care Vineland Dialysis	1450 East Chestnut Ave Bldg 2 Suite C Vineland NJ 08361	***
EW MEXICO		
Red Rocks Dialysis, LLC d/b/a U.S. Renal Care Crownpoint Dialysis	Junction of Highway 371 & Route 9 Crownpoint, NM 87313	****
Red Rocks Dialysis, LLC d/b/a U.S. Renal Care Gallup Dialysis	725 Hospital Dr Gallup, NM 87301-5682	****
Red Rocks Dialysis, LLC d/b/a U.S. Renal Care Zuni Dialysis	#20 DAve Zuni, NM 87327	****
Red Rocks Dialysis, LLC d/b/a U.S. Renal Care Gallup PD Dialysis	1801 Redrock Dr Gallup, NM 87301	****

Facility Name	Address	Star Rating
USRC Cheektowaga, Inc. d/b/a U.S. Renal Care Cheektowaga Dialysis	2875 Union Rd Suite 13 C/D Cheetowaga NY 14225	****
USRC Williamsville, Inc. d/b/a U.S. Renal Care Williamsville Dialysis	7964 Transit Rd Suite 8-A Williamsville NY 14221	***
USRC Tonawanda, Inc. d/b/a U.S. Renal Care Tonawanda Dialysis	3161 Eggert Rd Tonawanda NY 14150	***
ОНЮ		
Blanchard Valley Dialysis Services, LLC d/b/a Blanchard Valley Dialysis Services	1717 Medical Blvd Findlay, OH 45840-1338	***•
DCA of Cincinnati, LLC d/b/a U.S. Renal Care Mt Healthy Dialysis	7600 Affinity PI Mt Healthy OH 45231	****
DCA of Columbus, LLC d/b/a U.S. Renal Care Columbus Dialysis	2360 Citygate Dr Columbus OH 43219	Facility Information Not Available
DCA of Delaware County, LLC d/b/a U.S. Renal Care Delaware County Dialysis	1788 Columbus Pike Delaware OH 43015	**
DCA of Eastgate, LLC d/b/a U.S. Renal Care Eastgate Dialysis	4600 Beechwood Rd Suite 900 Cincinnati OH 45244	****
DCA of Kenwood, LLC d/b/a U.S. Renal Care Kenwood Dialysis	5150 E Galbraith Rd Cincinnati OH 45236	* • • • •
DCA of Norwood, LLC d/b/a U.S. Renal Care Norwood Dialysis	1721 Tennessee Ave Cincinnati OH 45229	****
DCA of Toledo, LLC d/b/a U.S. Renal Care Bowling Green Dialysis	1037 Conneaut Ave Suite 101 Bowling Green OH 43402	<b>☆ ☆ ● ● ●</b>
Defiance Dialysis Center, Ltd. d/b/a U.S. Renal Care Defiance Dialysis	220 Stadium Dr Defiance, OH 43512-4609	****
Dialysis Centers of Greater Toledo, LLC d/b/a U.S. Renal Care Sylvania Dialysis	7635 Sylvania Ave Sylvania, OH 43560-9517	**
Dialysis Centers of Northwest Ohio, Ltd. d/b/a U.S. Renal Care Alexis Dialysis	5719 Jackman Rd Toledo OH 43613-2332	****
Dialysis Centers of Northwest Ohio, Ltd. d/b/a U.S. Renal Care Fremont Dialysis	2400 Enterprise St Fremont OH 43420-8550	***•
Dialysis Centers of Northwest Ohio, Ltd. d/b/a U.S. Renal Care Wildwood Dialysis	2249 N Reynolds Rd Toledo, OH 43615-2835	***•
Innovative Dialysis Systems of Toledo, Ltd. d/b/a U.S. Renal Care Northwest Ohio	3829 Woodley Rd Bldg C-12 Toledo, OH 43606-1171	****
Innovative Dialysis Systems of Toledo, Ltd. d/b/a U.S. Renal Care Talmadge Road Dialysis	4447 Talmadge Rd Ste E Toledo, OH 43623-3517	***
USRC Barberton, LLC d/b/a U.S. Renal Care Barberton Dialysis	33 3rd St SE Ste 100 Barberton OH 44203-4284	***

Facility Name	Address	Star Rating
USRC Norton Home Therapies, LLC	3300 Greenwich Rd Ste 13 Norton OH 44203-5780	Not enough data available to calculate a star rating.
OKLAHOMA		
USRC Grove, LLC d/b/a U.S. Renal Care Grove Dialysis	1200 NEO Loop Suite B&C Grove OK 74344	***•
OREGON		
Dialysis Centers of Oregon, LLC d/b/a U.S. Renal Care Gresham Dialysis	1360 E Powell Blvd Gresham, OR 97030 -8004	****
East Portland Peritoneal Dialysis Clinic, LLC d/b/a U.S. Renal Care East Portland Home	11300 NE Halsey St Ste 220 Portland, OR 97220-2058	☆☆☆☆●
RSA-Portland, LLC d/b/a U.S. Renal Care Portland Dialysis	10595 SE Stark St Portland, OR 97216-2747	☆☆☆☆●
Tillamook Dialysis Center, LLC d/b/a U.S. Renal Care Tillamook Dialysis	1000 3RD St Tillamook, OR 97141-3430	***•
PENNSYLVANIA		
DCA of Camp Hill, LLC d/b/a U.S. Renal Care Camp Hill Dialysis	158 S 32nd St Suite 19 Camp Hill PA 17011	****
DCA of Carlisle, Inc. d/b/a U.S. Renal Care Carlisle Dialysis	101 Noble Blvd Suite 103 Carlisle PA 17013	****
DCA of Chambersburg, Inc. d/b/a U.S. Renal Care Chambersburg Dialysis	765 54th Ave, Park 5th Ave Professional Center Suite A Chambersburg PA 17201	****
DCA of Mechanicsburg, LLC d/b/a U.S. Renal Care Mechanicsburg Dialysis	120 South Filbert St Mechanicsburg PA 17055	****
DCA of Wellsboro, LLC. d/b/a U.S. Renal Care Wellsboro Dialysis	70 Plaza Ln Wellsboro PA 16901	***
DCA of York, LLC d/b/a U.S. Renal Care York Dialysis	1975 Kenneth Rd York PA 17408	****
Keystone Kidney Care, LLC d/b/a U.S. Renal Care Bedford Dialysis	141 Memorial Dr Everett PA 15537	****
Keystone Kidney Care, LLC d/b/a U.S. Renal Care Huntingdon Dialysis	820 Bryan St Suite 4 Huntingdon PA 16652	**
Renal CarePartners of Philadelphia, LLC d/b/a U.S. Renal Care Philadelphia Dialysis	2910 S 70th St Unit 3A Philadelphia, PA 19142-2505	****
Renal CarePartners of St. Mary's, LLC d/b/a U.S. Renal Care St. Mary's Dialysis	753 Johnsonburg Rd St. Mary's, PA 15857-3417	***
USRC Altoona, LLC d/b/a U.S. Renal Care Altoona Dialysis	118 E Chestnut Ave Altoona PA 16601	****

Facility Name	Address	Star Rating
USRC Central York, LLC d/b/a U.S. Renal Care Central York Dialysis	1920 Queenswood Rd Ste 100 York, PA 17403	****
USRC Hanover, LLC d/b/a U.S. Renal Care Hanover Dialysis	191 Wilson Avenue Hanover, PA 17331-1469	Facility Information Not Available
USRC Pottstown, LLC d/b/a U.S. Renal Care Pottstown Dialysis	5 S Sunnybrook Rod Suite 500 Pottstown PA 19464	****
SOUTH CAROLINA		
DCA of Barnwell, LLC d/b/a U.S. Renal Care Barnwell Dialysis	10708 Marlboro Ave Barnwell SC 29812	****
DCA of Edgefield, LLC d/b/a U.S. Renal Care Edgefield Dialysis	306 Main St Edgefield SC 29824	☆☆☆☆●
DCA of South Aiken, LLC d/b/a U.S. Renal Care South Aiken Dialysis	169 Crepe Myrtle Dr Aiken SC 29803	****
USRC North Aiken, LLC d/b/a U.S. Renal Care North Aiken Dialysis	208 University Parkway Ste 208 Aiken, SC 29801	***•
TEXAS	÷	
Renal CarePartners of Amarillo, LLC d/b/a U.S. Renal Care Amarillo Dialysis	1915 S Coulter St Ste B Amarillo, TX 79106-3706	****
RSA-Schertz, LLP d/b/a U.S. Renal Care Schertz Dialysis	5000 Baptist Health Dr Ste 124 Schertz, TX 78154-1194	☆☆☆☆●
RSA-South Plains, LLP d/b/a U.S. Renal Care Lubbock Dialysis	3801 21st St Lubbock, TX 79410-1006	****
U.S. Renal Care Boerne, LLC d/b/a U.S. Renal Care Boerne Dialysis	1595 South Main Suite 107 Boerne, TX 78006	****
U.S. Renal Care Home Therapies, LLC	1313 La Concha Ln Houston, TX 77054-1809	****
USRC Atascosa County Dialysis, LLC d/b/a U.S. Renal Care Atascosa County Dialysis	1320 W Oaklawn Rd Ste G&H Pleasanton, TX 78064-4304	***
USRC Azle, LP d/b/a U.S. Renal Care Tarrant Dialysis Azle	605 Northwest Parkway Suite 1 Azle TX 76020	****
USRC Bryant Irvin, L.P. d/b/a U.S. Renal Care Tarrant Dialysis Bryant Irvin	5729 Bryant Irvin Rd, Fort Worth TX 76132	Not enough data available to calculate a star rating.
USRC Canton, LLC d/b/a U.S. Renal Care Canton Dialysis	400 Highway 243 Suite 14 Canton TX 75103	****
USRC Cleburne, LP d/b/a U.S. Renal Care Tarrant Dialysis Cleburne	1206 W Henderson Suite A Cleburne TX 76033	***•
USRC College Partnership, LP d/b/a Baylor College of Medicine - Scott Street Dialysis	6120 Scott Street Ste F Houston TX 77021	***•

Facility Name	Address	Star Rating
USRC Delta, LP d/b/a U.S. Renal Care Delta Dialysis	400 East Edinburg Blvd Elsa, TX 78543	☆☆☆☆●
USRC Downtown San Antonio, LLC d/b/a U.S. Renal Care Downtown San Antonio Dialysis	343 W Houston St Ste 209 San Antonio TX 78205	***
USRC Eagle Pass, LLC d/b/a U.S. Renal Care Maverick County Dialysis	3420 Amy Street Eagle Pass, TX 78852	☆☆☆☆●
USRC East Ft Worth LP d/b/a U.S. Renal Care Tarrant Dialysis East Fort Worth	6450 Brentwood Stair Rd Fort Worth Texas 76112	****
USRC East Plano, LLC d/b/a U.S. Renal Care East Plano Dialysis	2721 Dobie Dr Plano TX 75074	Facility Information Not Available
USRC Edinburg, LP d/b/a U.S. Renal Care Edinburg Dialysis	206 Conquest Edinburg, TX 78539	***
USRC Kingwood, LP d/b/a U.S. Renal Care Kingwood Dialysis	24006 Hwy 59 North Kingwood TX 77339	***•
USRC Laredo South LP d/b/a U.S. Renal Care Laredo South Dialysis	4602 Ben Cha Road Laredo, TX 78041	***
USRC Laredo, LP d/b/a U.S. Renal Care Laredo Dialysis	6801 McPherson Road Suite 107 Laredo, TX 78041	***
USRC McAllen, LP d/b/a U.S. Renal Care McAllen Dialysis	1301 East Ridge Road Suite C McAllen, TX 78503	***•
USRC Medina County Dialysis, LLC d/b/a U.S. Renal Care Medina County Dialysis	3202 Avenue G Hondo, TX 78861	****
USRC Flower Mound, L.P. d/b/a U.S. Renal Care Tarrant Dialysis Flower Mound	785 Cross Timbers, Suite 145 Flower Mound, TX 75028-1394	Not enough data available to calculate a star rating.
USRC Friendswood Dialysis, LLC d/b/a U.S. Renal Care Friendswood Dialysis	3324 E FM 528 Friendswood TX 77546	**
USRC Gateway Dialysis, LLC d/b/a U.S. Renal Care Gateway Dialysis	230 Knoll Wood Drive San Antonio, TX 78227	***
USRC Granbury, LP d/b/a U.S. Renal Care Tarrant Dialysis Granbury	3301 E Hwy 377 Ste 170 Granbury TX 76049	****
USRC Harlingen, LP d/b/a U.S. Renal Care Harlingen Dialysis	4302 E. Sesame Drive Harlingen, TX 78550	***•
USRC Keller, L.P. d/b/a U.S. Renal Care Tarrant Dialysis Keller	4420 Heritage Trace Pkwy, Suite 312 Fort Worth TX 76244-8903	Not enough data available to calculate a star rating.
USRC Kingwood, LP d/b/a U.S. Renal Care Kingwood Dialysis	24006 Hwy 59 North Kingwood TX 77339	***
USRC Laredo South LP d/b/a U.S. Renal Care Laredo South Dialysis	4602 Ben Cha Road Laredo, TX 78041	***

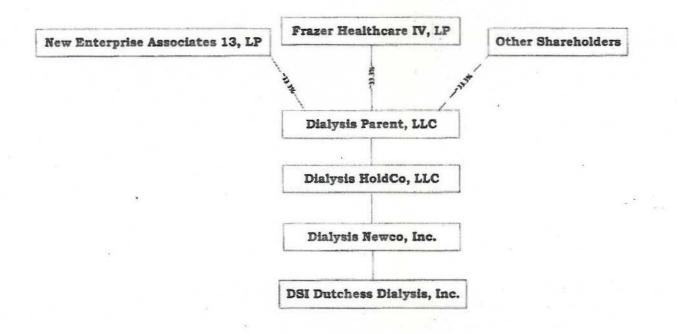
Facility Name	Address	Star Rating
USRC Laredo, LP d/b/a U.S. Renal Care Laredo Dialysis	6801 McPherson Road Suite 107 Laredo, TX 78041	***
USRC McAllen, LP d/b/a U.S. Renal Care McAllen Dialysis	1301 East Ridge Road Suite C McAllen, TX 78503	***•
USRC Mid Valley Weslaco LP d/b/a U.S. Renal Care Mid Valley Weslaco Dialysis	1005 South Airport Drive Weslaco, TX 78596	★★★★●
USRC Mineral Wells, LP d/b/a U.S. Renal Care Tarrant Dialysis Mineral Wells	2611 Highway 180 West Mineral Wells TX 76067	***
USRC Mission, LP d/b/a U.S. Renal Care Mission Dialysis	1300 S Bryan Rd Suite 107 Mission, TX 78572-6626	***
USRC N Richland Hills LP d/b/a U.S. Renal Care Tarrant Dialysis North Richland Hills	6455 Hilltop Drive Suite 112 North Richland Hills, TX 76180-6039	***
USRC North Dallas, LLC d/b/a U.S. Renal Care North Dallas Dialysis	10740 N Central Expy Ste 150 Dallas, TX 75231	The facility wasn't open for the entire reporting period.
USRC Plano, LLC d/b/a U.S. Renal Care Plano Dialysis	4108 W 15th St Ste 100 Plano, TX 75093	Not enough data available to calculate a star rating.
USRC Rio Grande LP d/b/a U.S. Renal Care Rio Grande Dialysis	2787 Pharmacy Road Rio Grande City, TX 78582	***
USRC SA Bandera Road LLC d/b/a U.S. Renal Care Bandara Road Dialysis	7180 Bandera Road San Antonio, TX 78238	***
USRC SA Houston Street, LLC d/b/a U.S. Renal Care Houston Street Dialysis	2011 East Houston Street Suite 102d San Antonio, TX 78202	****
USRC SA Pleasanton Road, LLC d/b/a U.S. Renal Care Pleasanton Road Dialysis	1515 Pleasanton Road San Antonio, TX 78221	***
USRC SA Tri County LLC d/b/a U.S. Renal Care Tri County Dialysis	14832 Main Street Lytle, TX 78052	***
USRC San Antonio Home Therapies, LLC	USRC San Antonio Home Therapies, LLC 343 West Houston St Ste 105 San Antonio TX 78205	
USRC San Benito Dialysis Ltd d/b/a U.S. Renal Care San Benito Dialysis	295 North Sam Houston San Benito, TX 78586	***•
USRC South San Antonio, LLC d/b/a U.S. Renal Care South San Antonio	137 Palo Alto Rd San Antonio, TX 78211	Not enough data available to calculate a star rating.
USRC SW Ft Worth LP d/b/a U.S. Renal Care Tarrant Dialysis Southwest Fort Worth	5127 Old Granbury Road Fort Worth, TX 76133-2017	***

Facility Name	Address	Star Rating
USRC Tarrant, LP d/b/a U.S. Renal Care Tarrant Dialysis Arlington	203 West Randol Mill Road Arlington, TX 76011	***•
USRC Tarrant LP d/b/a U.S. Renal Care Tarrant Dialysis Central Fort Worth	4201 East Berry Street Suite 8 Fort Worth, TX 76105	***
USRC Tarrant LP d/b/a U.S. Renal Care Tarrant Dialysis Fort Worth	501 College, Suite 100 Fort Worth, TX 76104	***•
USRC Tarrant LP d/b/a U.S. Renal Care Tarrant Dialysis Grand Prairie	1006 North Carrier Parkway Grand Prairie, TX 75050	****
USRC Tarrant LP d/b/a U.S. Renal Care Tarrant Dialysis Mansfield	1800 Hwy 157 North Suite 101 Mansfield, TX 76063-3930	***•
USRC Tarrant LP d/b/a U.S. Renal Care Tarrant Dialysis North Fort Worth	1978 Ephriham Avenue Fort Worth, TX 76106-6670	***
USRC Tarrant LP d/b/a U.S. Renal Care Tarrant Dialysis South Fort Worth	12201 Bear Plaza Burleson, TX 76028	***•
USRC Tarrant, LP d/b/a U.S. Renal Care Tarrant Dialysis Tarrant County	501 College, Suite 200 Fort Worth, TX 76104	★★★★●
USRC Valley McAllen LP d/b/a U.S. Renal Care Valley McAllen Dialysis	2000 S. Cynthia McAllen, TX 78503	***•
USRC Weatherford LP d/b/a U.S. Renal Care Tarrant Dialysis Weatherford	504 Santa Fe Drive Weatherford, TX 76086-6503	***
USRC West Fort Worth Dialysis LP d/b/a U.S. Renal Care Tarrant Dialysis West Fort Worth	1704 S Cherry Lane Suite 200 White Settlement, TX 76108-3629	***
USRC Westover Hills, LLC d/b/a U.S. Renal Care Westover Hills Dialysis	11212 State Highway Bldg Two Suite 100 San Antonio TX 78251	***
VIRGINIA		
DCA of Ashland, LLC d/b/a U.S. Renal Care Ashland Dialysis	113 N Washington St Ashland VA 23005	***
DCA of Warsaw, LLC d/b/a U.S. Renal Care Warsaw Dialysis	4709 Richmond Rd Warsaw VA 22572	****
Renal CarePartners of Arlington-Alexandria, LLC d/b/a U.S. Renal Care Arlington County Dialysis	2445 Army Navy Dr 2nd Floor Arlington, VA 22206-2905	****
Renal CarePartners of Fairfax, LLC d/b/a U.S. Renal Care Fairfax Dialysis	3930 Walnut St Fairfax, VA 22030	****
Renal CarePartners of Reston, LLC d/b/a U.S. Renal Care Reston Dialysis	12330 Pinecrest Rd Reston, VA 20191-1652	***
Renal CarePartners of Woodbridge, LLC d/b/a U.S. Renal Care Woodbridge Dialysis	14000 Crown Ct Ste 110 Woodbridge, VA 22193-1463	***•
USRC Colonial Heights, LLC d/b/a U.S. Renal Care Colonial Heights Dialysis	1617 Boulevard Ste B&C Colonial Heights, VA 23834 – 2329	***•

Facility Name	Address	Star Rating
USRC Petersburg, LLC d/b/a U.S. Renal Care Petersburg Dialysis	1964 S. Crater Rd Petersburg, Virginia, 23805	The facility wasn't open for the entire reporting period.
WYOMING	•	
Wyoming Kidney Center, LLC d/b/a U.S. Renal Care Wyoming Dialysis	1141 Wilkins Cir Casper, WY 82601-1332	CMS determined that at least one measure for Star rating was not accurate.

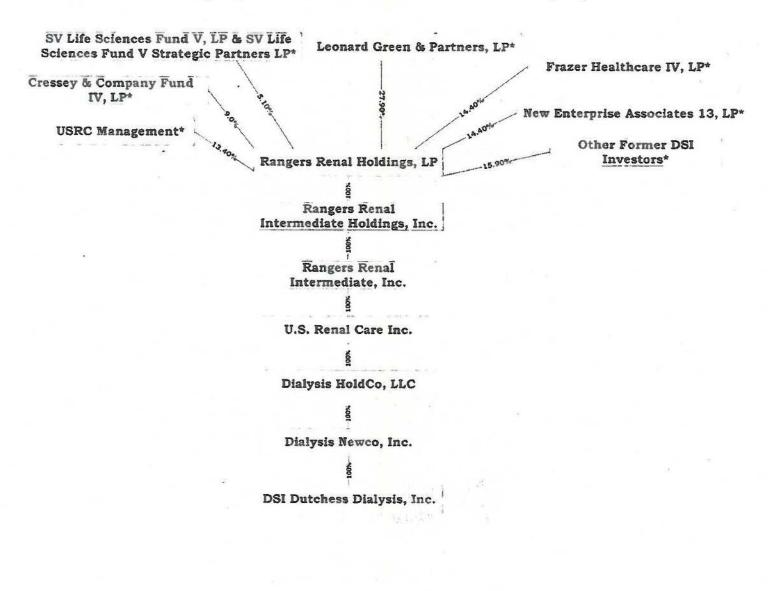
#### CONFIDENTIAL DOCUMENT BELONGING TO US RENAL CARE INC.

### Pre-Closing Organizational Chart for DSI Dutchess Dialysis, Inc.



#### CONFIDENTIAL DOCUMENT BELONGING TO US RENAL CARE INC.

#### Post-Closing Organizational Chart for DSI Dutchess Dialysis, Inc.



\* Percentages add to slightly more than 100% because of rounding



Summary Balance Sheet Dutchess UNAUDITED

Statute -

	2013 December	2014 December -	2015 Atteust
Assets	en Com Participation de la contraction de la contraction	A dada in Alinder and a second in the	Withman, Jacober St. Miller
Cash and Cash Equivalents		343	4
Accounts Receivable	1,849,251	2,092,148	2,520,173
Other Receivables	58,765	90,992	110,410
Inventory	173,926	111,840	93,515
Prepaid Expenses	52,425	54,196	36,243
Other Current Assets	140,306	•	•
Total Current Assets	2,274,673	2,349,176	2,760,341
Property, Plant and Equipment	659,167	852,857	2,540,139
Less: Accumulated Depreciation	(88,333)	(269,948)	Same Same
cess: Accumulated Depreciation	(00,333)	(209,948)	(424,742)
Property, Plant and Equipment, net	570,834	582,909	2,115,397
Goodwill			-
Other Intangibles, net	•	878	878
Deferred Financing Costs, net		•	
Deposits	9,500	9,500	9,500
Other Long-Term Assets	(140,306)	•	· · .
Total Assets	2,714,701	2,942,462	4,886,116
Liabilities and Stockholders' Equity			
Accounts Payable	(5,444)	2,184	85,033
Intercompany	(3,444)	(7,879,575)	(9,483,983)
Due to Third Parties	116,127	654,130	749,994
Accrued Expenses	157,300	11,490	16,388
	50,593	74,906	100,577
Accrued Wages & Benefits	1000-1 <b>0</b> 0-11-00012	74,500	100,577
Current Portion of Long-Term Debt	64,112		51
Current Portion of Capital Lease Obligation Accrued Income Taxes			
Other Current Liabilities	< 60 and	-	
Total Current Liabilities	382,688	(7,136,865)	(8,531,990)
Senior Debt First Lien		-	
Senior Debt Second Lien	.•)	-	-
Other Long Term Liabilities	11,537	25,562	30,911
Total Liabilities	394,225	(7,111,304)	(8,501,079)
Total Equity	2,320,476	10,053,766	13,387,195
Total Liabilities and Stockholders' Equity	2,714,701	2,942,462	4,886,116



Consolidated Income Statement Dutchess UNAUDITED

	Actuality	arto Date	
	Strange strange of the Link of an and a second second second	Actual	Actual
	December-13%	December 14	August-15
Revenue	7,627,742	16,279,413	9,850,385
Bad Debt Expense	281,000	338,000	849,082
Revenue, Net	7,346,742	15,941,413	9,001,303
Operating Expenses:			
Patient Care Costs	4,871,002	8,027,544	5,514,649
G&A Costs	0	0	0
Depreciation and Amortization	88,333	181,615	154,794
Total Operating Expense	4,959,335	8,209,158	5,669,443
Net Operating Income	2,387,407	7,732,255	3,331,861
Other Expenses, net	0	0	0
Interest Expense, net	0	(1,035)	(1,568)
Total Costs and Expenses	4,959,335	8,208,123	5,667,875
Income before noncontrolling int, tax, and trans fees	2,387,407	7,733,290	3,333,429
Noncontrolling Interest	0	0	0
Income before income tax and trans fees	2,387,407	7,733,290	3,333,429
Transaction Expenses	0	0	0
Integration Expenses	62,206	0	0
Management Fees	0	0	0
Provision for Income Tax	0	0	0
Net Income	2,325,201	7,733,290	3,333,429
EBITDA (Pre-Corporate)	2,475,740	7,913,870	3,486,654
EBITDA (Pre-Corporate) %	33.7%	49.6%	38.7%
EBITDA (Pre-Transaction Exp)	2,475,740	7,913,870	3,486,654
EBITDA (Pre-Transaction Exp) %	33.7%	49.6%	38.7%
Treatments	17,841	31,318	21,451
Patients	220	214	212

#### U.S. RENAL CARE, INC. AND SUBSIDIARIES

Consolidated Balance Sheets

December 31, 2014 and 2013

Assets	2014	2013
Cash and cash equivalents Accounts receivable, net of allowances of \$31,293746 and \$16,612,315 Inventories Other receivables Deferred tax asset Other current assets	\$ 60,289,420 113,440,182 6,111,260 32,868,284 3,774,158 7,003,218	45,946,996 94,398,379 14,671,116 29,551,325 12,634,908 5,757,898
Total current assets	223,486,522	202,960,622
Property and equipment, net Investments in unconsolidated affiliates Amortizable intangibles, net Other intangibles Goodwill Other long-term assets	119,868,834 20,966,855 60,120,062 11,894,000 1,264,142,972 1,868,019	108,217,337 10,526,186 73,743,730 11,894,000 1,174,682,640 2,686,098
Total assets	\$ 1,702,347,264	1,584,710,613
Liabilities and Equity		and a contract of the second
Accounts payable Accrued expenses Current portion of long-term debt and capital lease obligations	\$ 12,150,843 55,040,083 11,220,967	11,712,032 82,428,237 13,284,079
Total current liabilities	78,411,893	107,424,348
Long-term debt and capital lease obligations, net of current portion Other long-term liabilities Deferred tax liability	1,227,219,914 1,658,327 22,238,894	914,727,944 4,078,921 22,938,503
Total liabilities	1,329,529,028	1,049,169,716
Commitments and contingencies		
U.S. Renal Care, Inc. equity: Common stock (\$0.01 par value. Authorized shares 100; issued and outstanding 100 shares) Additional paid-in capital Retained earnings (accumulated deficit)	l 83,146,633 29,632,250	l 346,429,171 (19,020,074)
Total U.S. Renal Care, Inc. stockholders' equity	112,778,884	327,409,098
Noncontrolling interests (including redeemable interests with redemption values of \$255,931,876 and \$224,106,533)	260,039,352	208,131,799
Total equity	372,818,236	535,540,897
Total liabilities and equity	\$ 1,702,347,264	1,584,710,613

#### U.S. RENAL CARE, INC. AND SUBSIDIARIES

Consolidated Statements of Operations

Years ended December 31, 2014 and 2013

		2014	2013	
Net operating revenues: Net operating revenues before provision for doubtful accounts Less provision for doubtful accounts	\$	696,463,435 23,800,473	462,729,184 12,107,483	5
Net operating revenues		672,662,962	450,621,701	
Operating expenses: Patient care costs General and administrative Legal cost/settlement Transaction costs Depreciation and amortization Equity in earnings of unconsolidated affiliates	a.	389,112,529 45,551,867 1,091,008 3,510,148 41,478,591 (1,958,815)	271,868,473 40,570,436 67,449 5,288,139 34,495,949 (423,219)	
Total operating expenses		478,785,328	351,867,227	
Operating income		193,877,634	98,754,474	
Interest expense, net Loss on early retirement of debt		69,104,556	47,194,835 20,085,618	
Income before income taxes		124,773,078	31,474,021	
Income tax provision		30,772,535	4,856,516	
Net income		94,000,543	26,617,505	
Less net income attributable to noncontrolling interests		45,348,219	27,046,423	
Net income (loss) attributable to U.S. Renal Care, Inc.	\$	48,652,324	(428,918)	

## U.S. RENAL CARE, INC. AND SUBSIDIARIES

Consolidated Balance Sheets

December 31, 2013 and 2012

Assets	2013	2012
Cash and cash equivalents Accounts receivable, net of allowances of \$16,612,315 and \$4,623,240 Inventories Other receivables Deferred tax asset Other current assets	\$ 45,946,996 94,398,379 14,671,116 29,551,325 12,634,908 5,757,898	20,046,162 46,296,267 2,402,054 13,736,414 6,529,063 3,333,736
Total current assets	202,960,622	92,343,696
Property and equipment, net Investments in unconsolidated affiliates Amortizable intangibles, net Other intangibles Goodwill Other long-term assets	108,217,337 10,526,186 73,743,730 11,894,000 1,174,682,640 _2,686,098	63,153,517 47,236,105 9,900,000 528,701,611 632,326
Total assets	\$ 1,584,710,613	741,967,255
Liabilities and Equity		
Accounts payable Accrued expenses Current portion of long-term debt and capital lease obligations	\$ 11,712,032 82,428,237 13,284,079	4,964,460 27,265,371 4,828,240
Total current liabilities	107,424,348	37,058,071
Long-term debt and capital lease obligations, net of current portion Other long-term liabilities Deferred tax liability	914,727,944 4,078,921 22,938,503	425,517,572 1,721,994 5,128,919
Total liabilities	1,049,169,716	469,426,556
Commitments and contingencies		
U.S. Renal Care, Inc. equity: Common stock (\$0.01 par value. Authorized shares 100; issued and outstanding 100 shares) Additional paid-in capital Accumulated deficit	l 346,429,171 (19,020,074)	1 188,396,314 (18,591,156)
Total U.S. Renal Care, Inc. stockholders' equity	327,409,098	169,805,159
Noncontrolling interests (including redeemable interests with redemption values of \$224,106,533 and \$66,783,721)	208,131,799	_102,735,540
Total equity	535,540,897	272,540,699
Total liabilities and equity	\$ 1,584,710,613	741,967,255

.

I

#### U.S. RENAL CARE, INC. AND SUBSIDIARIES

#### Consolidated Statements of Operations

#### Year ended December 31, 2013 (Successor), Period from July 4, 2012 to December 31, 2012 (Successor), and Period from January 1, 2012 to July 3, 2012 (Predecessor)

		Succ	essor	Predecessor
		Year ended December 31, 2013	Period from July 4 through December 31, 2012	Period from January 1 through July 3, 2012
Net operating revenues: Net operating revenues before provision for doubtful accounts Less provision for doubtful accounts	\$	461,592,967 12,107,483	158,611,605 5,990,251	159,345,031
Net operating revenues		449,485,484	152,621,354	154,468,000
Operating expenses: Patient care costs General and administrative Legal cost/settlement Transaction costs Depreciation and amortization Equity in earnings of unconsolidated affiliates		271,868,473 39,434,219 67,449 5,288,139 34,495,949 (423,219)	98,554,372 14,069,902 7,774,206 19,775,961 11,202,604	97,270,104 20,279,947 39,398 1,005,411 9,330,660
Total operating expenses		350,731,010	151,377.045	127,925,520
Operating income		98,754,474	1,244,309	26,542,480
Interest expense, net Loss on early retirement of debt		47,194,835 20,085,618	18,008,599	13,570,937
Income (loss) before income taxes		31,474,021	(16,764,290)	12,971,543
Income tax provision (benefit)		4.856,516	(5,359,165)	724,922
Net income (loss)		26,617,505	(11,405,125)	12,246,621
Less net income attributable to noncontrolling interests	e.	27,046,423	7,186,031	8,196,651
Net income (loss) attributable to U.S. Renal Care, Inc.	\$	(428,918)	(18,591,156)	4,049,970

4 .....

US Renal Care, Inc.	
USRC Williamsville, Inc.	4
Balance Sheet	
For Years Ending 12/31/12,	12/31/13, & 12/31/14

or rears chang 12/31/12, 12/31/13, 02 12/31/14			
	Dec 2012	Dec 2013	Dec 2014
ssets			
Current Assets			
Cash	266,542	388,766	166,910
A/R, Net	371,131	622,604	691,123
Other Receivables	80,000	(61,724)	(59,167)
Other Current Assets	16,716	20,578	23,933
Total Current Assets	734,389	970,225	822,799
PP&E, Net	0	536,471	351,907
Other Assets	78,746	4,621	4,621
Total Assets	813,135	1,511,316	1,179,327
Liabilities			
Current Liabilities			
Accounts Payable and Accrued Expenses	764,564	769,181	40,794
Accrued Payroll	18,494	9,291	25,380
Total Current Liabilities	783,058	778,472	66,173
Long Term Liabilities			
Intercompany Payable	(158,386)	(34,975)	(493,908)
Total Long Term Liabilities	(158,386)	(34,975)	(493,908)
Total Liabilities	624,672	743,497	(427,735)
Equity			
Common Stock	187,000	187,000	96,876
Minority Interest	41,851	467,170	955,173
Retained Earnings	(40,388)	113,649	555,012
Total Equity	188,463	767,819	1,607,061
Total Liabilities & Equity	813,135	1,511,316	1,179,327

US Renal Care, Inc. USRC Tonawanda, Inc. Balance Sheet For Years Ending 12/31/12, 12/31/13, & 12/31/14

or Years Ending 12/31/12, 12/31/13, & 12/31/14			
	Dec 2012	Dec 2013	Dec 2014
Assets			
Current Assets			
Cash	460,896	408,536	229,309
A/R, Net	69,398	172,085	355,358
Other Receivables	309,198	273,747	74,028
Other Current Assets	40,142	35,931	39,285
Total Current Assets	879,634	890,300	697,980
PP&E, Net		768,084	490,998
Other Assets		1,505	1,505
Total Assets	879,634	1,659,889	1,190,483
Liabilities			
Current Liabilities			
Accounts Payable and Accrued Expenses	81,053	492,749	95,091
Accrued Payroli	20,154	14,796	25,250
Total Current Liabilities	101,207	507,545	120,341
Long Term Liabilities			
Intercompany Payable	(259,225)	23,481	22,870
Total Long Term Liabilities	(259,225)	23,481	22,870
Total Liabilities	(158,018)	531,026	143,212
Equity			
Common Stock	187,000	187,000	41,178
Minority Interest	662,173	. 729,169	708,170
Retained Earnings	188,480	212,693	297,924
Total Equity	1,037,652	1,128,863	1,047,272
Total Liabilities & Equity	879,634	1,659,889	1,190,483

.....

US Renal Care, Inc.

USRC Cheektowaga, Inc. & USRC Cheektowaga Home, Inc.

Balance Sheet For Years Ending 12/31/12, 12/31/13, & 12/31/14

or Years Ending 12/31/12, 12/31/13, & 12/31/14			
	Dec 2012	Dec 2013	Dec 2014
ssets			
Current Assets			
Cash	299,400	270,521	632,610
A/R, Net	484,359	489,940	639,455
Other Receivables	209,561	45,518	52,231
Other Current Assets	44,384	60,649	64,003
Total Current Assets	1,037,704	866,628	1,388,299
PP&E, Net	•	997,419	666,417
Other Assets		1,557	1,557
Total Assets	1,037,704	1,865,604	2,056,273
iabilities			
Current Liabilities			
Accounts Payable and Accrued Expenses	509,211	1,052,965	(81,951)
Accrued Payroll	27,834	24,268	36,880
Total Current Liabilities	537,045	1,077,233	(45,071)
Long Term Liabilities			
Intercompany Payable	(220,055)	(311,297)	(228,330)
Total Long Term Liabilities	(220,055)	(311,297)	(228,330)
Total Liabilities	316,990	765,936	(273,401)
Equity	273		
Common Stock	187,000	187,000	(\$1,580)
Minority Interest	434,847	710,911	1,458,829
Retained Earnings	98,867	201,759	922,426
Total Equity	720,714	1,099,670	2,329,675
Total Liabilities & Equity	1,037,704	1,865,606	2,056,274

Facility Name	Address	Star Rating
ARIZONA		
Estrella Mountain Dialysis LLC (opened 3/6/13)	9250 West Thomas Road, Suite 120 Phoenix, AZ 85037	****
CALIFORNIA		
ARA – Yuba City Dialysis LLC (opened 11/20/01) d/b/a Yuba Sutter Dialysis	2115 E. Onstott Road Yuba City, CA 95991	<b>☆☆●●●</b>
Dialysis Center of Porterville, LLC (opened 12/17/13)	841 Henderson Ave. Porterville, CA 93257	**
Madera Kidney Center, LLC (opened 9/28/12) d/b/a Madera Dialysis Center	1560 Country Club Drive, Ste. 101 Madera, CA 93638	☆☆☆☆●
COLORADO		
Kidney Center of Arvada LL (opened 7/9/08)	5265 Vance Street Arvada, CO 80002	****
Kidney Center of Bear Creek (opened 6/13/11)	11058 W. Jewell Avenue Lakewood, CO 80227	****
Kidney Center of Lafayette LLC (opened 7/10/08)	2655 Crescent Drive, Suite C Lafayette, CO 80026	****
Kidney Center of Lakewood LLC (opened 7/14/08)	6166 W. Alameda Ave. Lakewood, CO 80266	***•
Kidney Center of Longmont LLC (opened 7/8/08)	1960 Ken Pratt Blvd., Suite A Longmont, CO 80501	★★★★●
Kidney Center of North Denver LLC (opened 7/31/15) d/b/a The Kidney Center of Wheatridge	6920 West 38th Avenue Denver, CO 90033	The facility wasn't open for the entire reporting period.
Kidney Center of Westminster LLC (opened 8/26/08)	8410 Decatur Street Westminster, CO 80031	***
Kidney Center on Main (opened 3/16/12)	2144 North Main Street, Ste.2 Longmont, CO 80501	****
Parker Kidney Center, LLC (opened 12/18/13)	18320 Cottonwood Drive Parker, CO 80138	**
Thornton Kidney Center, LLC (opened 10/12/11)	8451 Pearl Street Thornton, CO 80229	**
Westminster Renal Dialysis, LLC (opened 8/23/13) d/b/a Kidney Center of Northridge	1865 West 121st Avenue, Ste. 300-C Westminster, CO 80234	**
CONNECTICUT		
Comprehensive Dialysis Care LLC (opened 5/11/11)	61 Pomeroy Avenue Meriden, CT 06450	***
DELAWARE		
American Universal LLC (opened 8/1/14) d/b/a American Kidney Care	1415 Pulaski Highway, Suite B Newark, DE 19702	Not enough data available to calculate a star rating.

Facility Name	Address	Star Rating
American Universal - Hockessin LLC (MCR pending, first patient 7/8/15) d/b/a American Kidney Care Hockessin	5936 Limestone Road, Ste. 101 Hockessin, DE 19707	The facility wasn't open for the entire reporting period.
LORIDA		
ARA – Aventura LLC (opened 9/20/95) d/b/a Aventura Dialysis Center	19010 N.E. 29th Avenue Aventura, FL 33180	***•
ARA – Daytona Beach Dialysis LLC (opened 11/04/05) d/b/a Dialysis Care Center of Daytona	720 Clyde Morris Blvd. Daytona Beach, FL 32114	****
ARA – Naples Dialysis Center LLC (opened 5/4/07)	4529 Executive Drive Naples, FL 34119	***
ARA – Orange Park LLC (opened 02/ /88) d/b/a Northeast Florida Dialysis Center	2141 Loch Rane Boulevard, Ste. 115 Orange Park, FL 32073	****
ARA – Sebring Dialysis LLC (opened 4/1/05) d/b/a Highland Dialysis Center	4245 Sun N Lake Blvd Sebring, FL 33872	****
ARA – Sun City Dialysis LLC (opened 9/24/04) d/b/a Cypress Creek Dialysis Center	952 Cypress Village Blvd. Ruskin, FL 33573	****
ARA – Titusville Dialysis LLC (opened 2/24/93) d/b/a Titusville Dialysis and Kidney Center	801 Garden Street Titusville, FL 32796	***
ARA – West Jacksonville LLC (opened 10/30/02)	425 N. Lee Street, Ste.103 Jacksonville, FL 32204	***
ARA –Boca Raton Dialysis LLC (opened 09/22/00) d/b/a Renal Associates of Boca Raton	1905 Clint Moore Road, Suite 211 Boca Raton, FL 33496	**
ARA Naples South Dialysis Center LLC (opened 2/7/11)	4270 Tamiami Trail East, Suite 1 Naples, FL 34112	***
Arlington Dialysis Center, LLC (opened 2/10/14)	7645 Merrill Road Jacksonville, FL 32277	***
Atlantic Kidney Center LLC (opened 11/1/05)	4700 N. Congress Avenue, Suite 104 West Palm Beach, FL 33407	***
Belle Glade Dialysis Center, LLC (acquired 12/1/14)	933 S.E. 1st Street Belle Glade, FL 33430	<b>☆☆●●●</b>
Big Lake Kidney Center, LLC (opened 11/8/11)	3240 South Highway 441 Okeechobee, FL 34974	***•
Bradenton Dialysis Center LLC (opened 9/12/07)	5837 West 21st Avenue Bradenton, FL 34209	**••
Clewiston Dialysis Center, LLC (acquired 12/1/14)	851 West Ventura Ave. Clewiston, FL 33440	****
Continental Dialysis Care Center, LLC (acquired 8/1/13)	2000 Continental Drive, Suite A West Palm Beach, FL 33407	**
Delray Beach Dialysis Center (opened 6/13/07)	5130 Linton Boulevard Delray Beach, FL 33484	***•

Facility Name	Address	Star Rating
Dialysis Care Center of Palm Coast LLC (opened 11/12/08)	Roma Court Unit # 2, 3 & 4 515 Palm Coast Parkway SW Palm Coast, FL 32137	***•
Florida Dialysis Center of Celebration, LLC (opened 5/27/15)	5051 West Irlo Bronson Memorial Hwy Kissimmee, FL 24746	The facility wasn't open for the entire reporting period.
Florida Dialysis Center of Haines City, LLC (opened 7/1/15)	2340 North Boulevard West Davenport, FL 32837	The facility wasn't open for the entire reporting period.
Florida Dialysis Center of Orlando, LLC (opened 10/11/10)	1711 35th Street, Units 109 & 110 Orlando, FL 32839	****
Fort Lauderdale Renal Dialysis (acquired 4/1/12)	6264 N. Federal Hwy Fort Lauderdale, FL 33308	****
Fort Myers Kidney Center, LLC (opened 12/12/13)	14181 South Tamiami Trail Fort Myers, FL 33912	***
Goldtree Kidney Dialysis LLC (opened 4/23/08)	1407 Southeast Goldtree Drive Port St, Lucie, FL 34952	****
Greenacres Dialysis Center, LLC (opened 8/12/13)	5702 Lake Worth Road, Suite 1 Greenacres, FL 33463	***•
Hilliard Dialysis Center LLC (opened 3/27/06)	551858 US Highway 1, Suite 118 Hilliard, Florida 32046	***
Hollywood Dialysis, LLC (opened 5/19/14)	4000 Hollywood Blvd. Hollywood, FL 33021	***•
Jupiter Kidney Center LLC (acquired 11/1/05)	1701 Military Trail, Suite 140 Jupiter, FL 33458	****
Lehigh Acres Dialysis Center LLC (opened 6/22/09) d/b/a Lehigh Kidney Care Center	3227 Lee Boulevard Lehigh Acres, FL 33971	**
Miami – ARA LLC (opened 2/8/00) d/b/a Miami Regional Dialysis Center	100 N.W.170th Street, Ste. 106 North Miami Beach, FL 33169	***
Miami Regional Dialysis Center West (opened 9/14/11)	900 Park Centre Boulevard, Suite 400-C Miami, FL 33169	***
Middleburg Dialysis LLC (opened 3/20/06)	2070 Palmetto Street, Suite B-1 Middleburg, FL 32068	****
Northwest Jacksonville Dialysis Center LLC (opened 4/10/09) d/b/a ARA – North Jacksonville	1725 Oakhurst Avenue Jacksonville, FL 32208	***
Palmetto Dialysis Center LLC (opened 6/6/12) d/b/a Plantation Dialysis	3820 US Highway 301N Ellenton, FL 34222	**••
Southwest Jacksonville Dialysis Center LLC (opened 12/3/08) d/b/a Normandy Village Dialysis Center	1584 Normandy Village Parkway Jacksonville, FL 32221	***

Facility Name	Address	Star Rating
St. Petersburg Kidney Care, LLC (opened 7/16/12)	810 Third Avenue South St. Petersburg, FL 33701	***
St. Petersburg Kidney Care South, LLC (opened 10/24/14) d/b/a St. Petersburg Kidney Care South	4050 34th St. South St. Petersburg, FL 33711	Not enough data available to calculate a star rating.
Western Community Dialysis Center LLC (opened 3/11/09)	11301 Okeechobee Boulevard Royal Palm Beach, FL 33411	****
GEORGIA	· ·	
ARA – Augusta Clinic LLC (opened 7/1/02) d/b/a NCA – Augusta	1000 Telfair Street Augusta, GA 30901	***
ARA – South Augusta Clinic LLC (opened 5/8/02) d/b/a NCA – South Augusta	1649 Gordon Highway Augusta, GA 30906	****
Athens Renal Center, LLC (opened 6/26/14)	2047 Prince Avenue, Suite A Athens, GA 30606	Not enough data available to calculate a star rating.
Dialysis Center of Macon, LLC (opened 6/3/15)	866 Second Street, 1st Fl. Macon, GA 31201	The facility wasn't open for the entire reporting period.
Dublin Dialysis Center, LLC (opened 11/9/11)	2400 Bellevue Road, Suite 29A Dublin, GA 31021	<b>☆☆●●●</b>
Grovetown Dialysis Clinic, L.L.C. (opened 6/2/95) d/b/a NCA - Grovetown	442 Park West Drive Grovetown, GA 30813	**
Hephzibah Dialysis Clinic, LLC(opened 12/18/13)	2516 Tabacco Road Hephzibah, GA 30815	***
Lake Oconee Dialysis Center, LLC (opened 12/22/11)	The Spruce Building Cowles Clinic Campus 1000 Cowles Clinic Way Greensboro, GA 30642	☆☆☆☆●
Louisville Dialysis Clinic, LLC (opened 5/1/09) d/b/a NCA - Louisville	817 Peachtree Street Louisville, GA 30434	***•
Louisville Dialysis Center - Peachtree, LLC (acquired 12/1/14) d/b/a RAI Peachtree St Louisville	1069 Peachtree Street Louisville, GA 30434	****
Macon Southside Dialysis Center, LLC (opened 4/15/15)	2101-2121 Eisenhower Parkway Suite 2117 Macon, GA 31206	The facility wasn't open for the entire reporting period.
Millen Dialysis Center, LLC (acquired 12/1/14) d/b/a BMA of Millen Inc	242 N. Masonic Street Millen, GA 30442	****
Sandersville Dialysis Clinic, LLC (acquired 12/1/14) d/b/a RAI Sandersville	614 South Harris St. Sandersville, GA 31082	***

Facility Name	Address	Star Rating
South Augusta Dialysis Clinic, LLC (acquired 12/1/14) d/b/a RAI Dialysis Services South Augusta	3206 Peach Orchard Road Augusta, GA 30906	***
Swainsboro Dialysis Clinic, LLC (acquired 12/1/14) d/b/a RAI Dialysis Services Swainsboro	3 Medical Center Drive Swainsboro, GA 30401	***
Warner Robbins Dialysis Center, LLC (opened 2/10/15)	105 Tommy Stalnaker Drive, Suite 100 Warner Robbins, GA 30188	The facility wasn't open for the entire reporting period.
Waynesboro Dialysis Clinic, L.L.C. (opened 1993 ) d/b/a Waynesboro Dialysis	163 Liberty St. Waynesboro, GA 30380	****
ILLINOIS		
ARA – Crystal Lake Dialysis LLC (opened 5/16/05) d/b/a Crystal Lake Dialysis Center	6298 Northwest Highway, Suite 300 Crystal Lake, II 60014	★ ● ● ● ●
ARA – South Barrington Dialysis LLC (opened 4/6/05) d/b/a South Barrington Dialysis Center	33 W. Higgins Road, Suites 920-945 South Barrington, IL 60010	☆☆●●●
McHenry Dialysis Center, LLC(opened 9/26/12)	4209 Shamrock Lane, Suite A McHenry, IL 60050	***
KENTUCKY		
Dialysis Services of London, LLC (opened 6/27/13)	306 South Plaza London, KY 40741	****
Dialysis Services of Pineville, LLC (opened 2/13/13)	12904 Robert L. Madon Bypass, Suite 1 Pineville, KY 40977	**
University Kidney Center Blue Grass, LLC (opened 1/3/14)	1935 Bluegrass Avenue, Suite 100 Louisville, KY 40215	★★★●●
University Kidney Center Broadway, LLC (opened 1/2/14)	2821 West Broadway Louisville, KY 40211	***
University Kidney Center Hikes Lane, LLC (opened 1/3/14)	2271 Hikes Lane Louisville, KY 40218	****
University Kidney Center, LLC (acquired 7/1/12) d/b/a University of Louisville Dialysis Center	615 Preston Street Louisville, KY 40202	***
LOUISIANA		
New Orleans Kidney Center LLC (opened 7/2/07)	3434 Prytania Street New Orleans, LA 70115	***•
MARYLAND		
ARA – Adelphi, LLC (took possession 3/1/02)	1801 Metzerott Road Adelphi, MD 20783	***
Ellicott City Dialysis Center LLC (opened 5/25/1995)	3419 Plum Tree Drive, Stes. 103-106 Ellicott City, MD 21042	****
Ellicott Kidney Care LLC (opened 7/8/14)	3000 N. Ridge Road, Suite A Ellicott City, MD 21043	Not enough data available to calculate a star rating.

Facility Name	Address	Star Rating
Universal Dialysis Center LLC (opened 2/16/11)	3804 Bladenburgs Road Cottage City, MD 20722	***•
ASSACHUSETTS	•	
ARA - Ludlow Dialysis, LLC (opened 12/12/13)	14 Chestnut Place, Ste. B Ludlow, MA 01056	☆☆☆☆●
ARA – Springfield Dialysis LLC (opened 7/15/03) d/b/a Springfield Dialysis Center	125 Liberty Street Springfield, MA 01103	****
Brockton Dialysis Center (acquired 12/11/11)	375 Westgate Drive Brockton, MA 02301	****
Brockton Healthcare Clinic LLC (opened 8/11/10) d/b/a Brockton Regional Kidney Center	79 Campanelli Industrial Drive Brockton, MA 02301	****
Dialysis Center of Western Massachusetts LLC (opened 9/29/08)	601 Memorial Drive, Suite H Chicopee, MA 01020	****
Fall River Kidney Center LLC (acquired 6/1/12)	48 Weaver Street Fall River, MA 02720	***•
Hawthorn Kidney Center – Wareham LLC (opened 7/12/13)	2991 Cranberry Highway, Suite F1 Wareham, MA 02538	****
Hawthorn Kidney Center LLC (opened 11/15/11)	537 Faunce Corner Road Dartmouth, MA 02747	***•
Heritage Dialysis Center LLC (opened 11/24/09)	65 Cooper Street Agawam, MA 01001	***•
Taunton Healthcare Clinic LLC (opened 7/22/10) d/b/a Taunton Regional Dialysis Center	Mill River Place 1 Washington Street Taunton, MA 02780	☆☆☆☆●
The Dialysis Center of Attleboro, LLC (opened 10/1/14)	Attleboro Crossing 217 South Main St., Store 7 Attleboro, MA 02702	The facility wasn't open for the entire reporting period.
Waltham Dialysis LLC (opened 3/6/06) d/b/a The Dialysis Center at Waltham	135 Beaver Street Waltham, MA 02452	***•
Wellesley Dialysis LLC (acquired 11/1/11)	195 Worcester Street Wellesley, MA 02481	***•
CHIGAN	•	
Dearborn Kidney Center, LLC (opened 8/15/14)	5111 Auto Club Drive, Suite 120 Dearborn, MI 48126	Not enough data available to calculate a star rating.
Nephrology Center of Detroit LLC (opened 7/27/10) d/b/a Wayne County Dialysis Center	20001 Livernois Avenue, Suite 500 Detroit, MI 48221	**●●
SSOURI		
Gateway St. Louis LLC (opened 2/9/11)	4100 Union Boulevard St. Louis, MO 63115	***•

Facility Name	Address	Star Rating
Metro St. Louis Dialysis – Florissant LLC (opened 7/30/03) d/b/a Metro St. Louis Dialysis - Florissant	10160 FlorissantAvenue St. Louis, MO 63136	***
NEW JERSEY		
Dialysis Center of West Orange, LLC (opened 12/31/13)	101 Old Short Hills Road West Orange, NJ 07052	****
Great Falls Dialysis, LLC (opened 9/18/13)	498 East 30th Street Patterson, NJ 07504	****
Woodbridge Dialysis Center, LLC (opened 2/20/15) d/b/a Garden State Kidney Center	345 Main Street Woodbridge, NJ 07095	The facility wasn't open for the entire reporting period.
Woodland Park Dialysis Center, LLC (opened 5/23/11)	1225 McBride Avenue Woodland Park, NJ 07424	****
IEW YORK		• 
Elizabethtown Center, LLC (acquired 4/1/14)	75 Park St. Elizabethtown, N.Y. 12932	☆☆●●●
Massena Center, LLC (acquired 1/1/15) d/b/a Massena Dialysis Center	290 Main Street Massena, NY 13662	****
Mohawk Valley Dialysis Center, LLC (opened 9/19/12)	115 Town Square Drive Amsterdam, NY 12010	**●●
Plattsburgh Associates, LLC (acquired 12/6/13) d/b/a H.K. Freedman Renal Center	91 Plaza Blvd Plattsburgh, N.Y. 12901	***•
Plattsburgh Associates, LLC (acquired 8/1/14) d/b/a Hastings Hemodialysis Center	20 Fourth Street Malone, NY 12953	***
ОНЮ		
ARA – Bexley LLC (opened 2/5/03) d/b/a Kidney Center of Columbus East	1805 East Main Street Columbus, Ohio 43205	<b>☆☆●●●</b>
ARA – Chillicothe Dialysis LLC (opened 5/17/05) d/b/a Chillicothe Regional Dialysis Center	465 Shawnee Lane Chillicothe, OH 45601	***
ARA – Jackson Dialysis LLC (opened 7/11/12) d/b/a Jackson Regional Dialysis Center	3 Acy Avenue Jackson, Ohio 43640	☆☆●●●
ARA – South Columbus Dialysis LLC (opened 7/14/03) d/b/a Kidney Center of Columbus South	2046 Lockbourne Road Columbus, Ohio 43207	***•
ARA-North Columbus Dialysis LLC (opened 11/26/02) d/b/a Kidney Center of Columbus North	5700 Karl Road Columbus, OH 43229	**●●
ARA-Piketon Dialysis LLC (opened 6/26/07) d/b/a Piketon Regional Dialysis Center	7143 US Route 23 South Piketon, OH 45661	**●●
Boardman Dialysis Center LLC (opened 7/22/10)	7153 Tiffany Blvd Boardman, Ohio 44514	***•
Champion Dialysis Center LLC	4554 Mahoning Ave., NW Warren, OH 44483	**●●

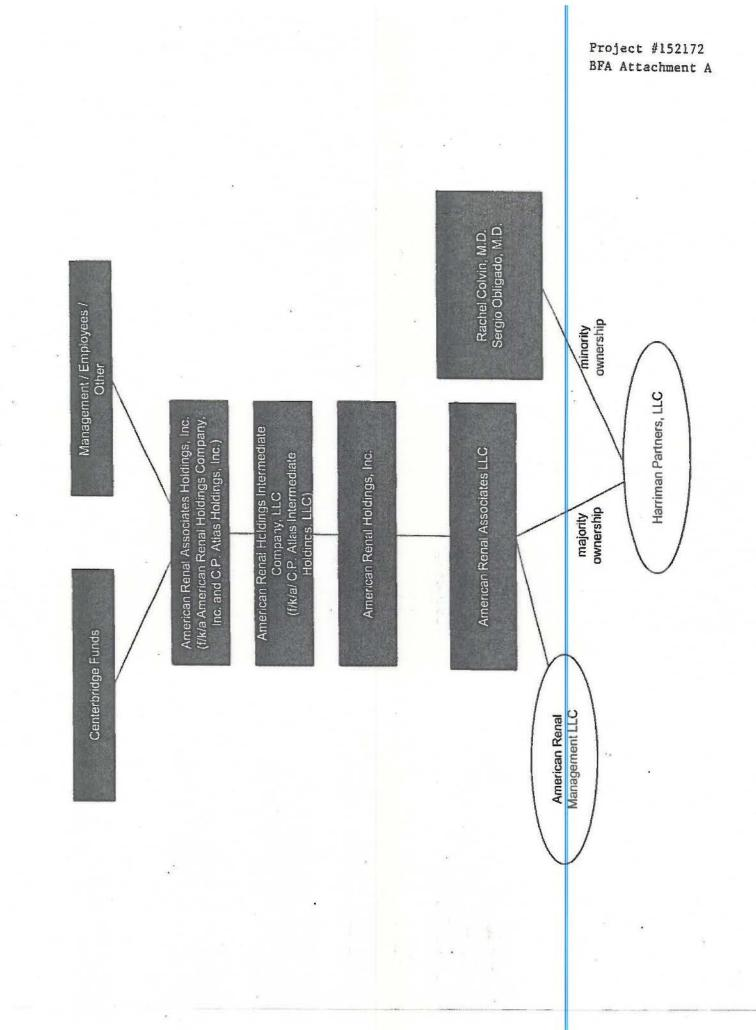
Facility Name	Address	Star Rating
Fairfield Kidney Center LLC (opened 3/7/07)	618 Pleasantville Road Lancaster, OH 43130	****
Kidney Care Centers of Cambridge Ohio LLC (opened 2/21/13)	6901 Glenn Highway, Suite A Cambridge, OH 43725	***
Kidney Care Centers of Coshocton Ohio LLC (opened 10/17/12)	23649 Airport Road Coshocton, OH 43812	****
Kidney Care Centers of Zanesville Ohio LLC (opened 12/17/08) d/b/a Kidney Care Centers of Zanesville	3239 Maple Avenue Zanesville, Ohio 43701	****
Kidney Center of Bexley LLC (opened 4/3/12)	1151 College Avenue Columbus, Ohio 43209	****
Pickaway Dialysis Center LLC (opened 6/8/07)	1180 North Court Street Circleville, OH 43113	****
Warren Dialysis Center LLC (opened 2/24/10)	8720 East Market Street, Suite 1A Howland, OH 44484	***
Youngstown-Warren Home Dialysis LLC(opened 4/19/11)	4531 Belmont Avenue Youngstown, Ohio 44505	Not enough data available to calculate a star rating.
PENNSYLVANIA		
ARA – Hazleton LLC (opened 8/13/01) d/b/a The Kidney Center of Greater Hazleton	426 Airport Road 2 Beltway commons Hazle Township, PA 18202	* • • • •
ARA Dialysis Unit at Ohio Valley Hospital LLC (opened 6/12/09)	27 Heckel Road, Suite 113 McKees Rocks, PA 15136	****
ARA –Newcastle Dialysis LLC (opened 11/3/04) d/b/a New Castle Dialysis Center	100 Jefferson Street, Ste. 187 New Castle, PA 16101	**
Bensalem Dialysis Center LLC (opened 11/19/07)	1336 Bristol Avenue, Suite 130 Bensalem, PA 19020	***
Bristol Dialysis LLC (opened 1/3/07) d/b/a Dialysis Center of Bucks County	1900 Frost Road, Keystone Park Bristol, PA 19007	***•
Butler – AR A LLC (opened 12/13/00) d/b/a Butler County Dialysis Center	229 W. Diamond Street Butler, Pennsylvania 16001	***•
Central Kittanning Dialysis Center LLC (opened 3/22/88)	One Nolte Drive, Suite 720 Kittanning, PA 16201	***
Langhorne Dialysis LLC (opened 3/08/07)	880 Town Center Drive Langhorne, PA 19047	☆☆☆☆●
The Dialysis Center of North Philadelphia, LLC (opened 6/29/15)	1300 West Lehigh Avenue, Ste. 106 Philadelphia, PA 19132	The facility wasn't open for the entire reporting period.
The Kidney Center of South Philadelphia, LLC (opened 7/10/15)	1930 South Broad St., Unit 7 Philadelphia, PA 19145	The facility wasn't open for the entire reporting period.

Facility Name	Address	Star Rating
Woodhaven Dialysis Center LLC (opened 12/28/09)	1336 Bristol Pike, Suite 110 Bensalem. PA 19020	****
RHODE ISLAND	·	
ARA – East Providence Dialysis LLC (opened 6/4/04) d/b/a Dialysis Center of East Providence	318 Waterman Avenue East Providence, RI 02914	★☆☆☆●
ARA – Johnston Dialysis LLC (opened 4/29/05) d/b/a Dialysis Center of Johnston	1526 Atwood Avenue Johnston, RI 02919	***•
ARA – Pawtucket Dialysis LLC (opened 4/9/99) d/b/a Dialysis Center of Pawtucket	201 Armistice Blvd. Pawtucket, RI 02860	***
ARA – Providence Dialysis LLC (opened 8/13/99) d/b/a Dialysis Center of Providence	9 Plenty Street Providence, R.I. 02907	****
ARA – Tiverton Dialysis LLC (opened 9/3/98) d/b/a Dialysis Center of Tiverton	22 Hurst Lane Tiverton, RI 02878	★★★★●
Dialysis Center of Wakefield LLC (acquired 5/1/06)	10 High Street, Suites C, D & E Wakefield, RI 02879	****
Dialysis Center of West Warwick LLC (acquired 5/1/06) d/b/a Dialysis Center of Warwick	1775 Bald Hill Road Warwick, RI 02886	***•
Dialysis Center of Westerly LLC (acquired 5/1/06)	1 Rhody Road Westerly, RI 02891	***
Dialysis Center of Woonsocket LLC (acquired 5/1/06)	2100 Diamond Hill Road Woonsocket, RI 02895	☆☆☆☆●
OUTH CAROLINA		
Carolina Dialysis LLC (opened 11/16/06)	115 Interstate Park Spartanburg, SC 29303	***
Central Columbia Kidney Center LLC (acquired 12/1/10)	3511 Medical Drive, Suite 200 Columbia, SC 29203	****
Columbia Northeast Kidney Center LLC (acquired 12/1/10)	7499 Parklane Road, suite 136 Columbia, SC 29223	***
Dentsville Kidney Center, LLC (opened 12/29/14)	201 Columbia Mall Blvd., Ste. 141 Columbia, SC 29223	The facility wasn't open for the entire reporting period.
Greenville Dialysis Clinic LLC (opened 10/18 /12)	220 Howe Street Greenville, SC 29601	***
Keowee Dialysis Center LLC (opened 9/7/12)	537 Highway 123 Seneca, SC 29678	***
North Main Kidney Center LLC (opened 1/7/11)	3900 North Main Street Columbia, SC 29203	<b>☆☆●●●</b>
Seneca Dialysis Center, LLC (acquired 12/1/14)	685 South Oak Street Seneca, SC 29678	***
Spartanburg Dialysis, LLC (opened 5/16/12)	128 Dillon Drive Spartanburg, SC 29307	***•

Facility Name	Address	Star Rating
TEXAS		
Ameri Tech Kidney Center - Arlington, LLC (acquired 8/1/13)	1138 S. Bowen Road Arlington, TX 76013	**
Ameri Tech Kidney Center - Bedford, LLC (acquired 8/1/13)	1600 Central Drive, suite 130 Bedford, TX 76022	****
Bay City Dialysis LLP (opened 4/1/11) d/b/a Bay City Regional Dialysis Center	200 Medical Center Court, Suite 200 Bay City, TX 77414	***
Beaumont – ARA Dialysis LLP (opened 10/24/01) d/b/a Beaumont Kidney Center Kidney Center of Beaumont	1085 South 23rd Street Beaumont, Texas 77707	***•
Brazoria County Dialysis LLP (opened 11/29/11)	405 This Way Street Lake Jackson, TX 77566	****
Complete Dialysis Care, LLC (opened 10/15/14)	7th Street Medical Building Odessa, TX 79761	Not enough data available to calculate a star rating.
DeSoto Regional Dialysis Center, LLC (Medicare certification pending -First patient started 11/17/14)	2651 Bolton Boone Drive, Bldg. B DeSoto, TX 75115	The facility wasn't open for the entire reporting period.
Grand Prairie Dialysis Center, LLC (acquired 12/1/12)	550 South Carrier Parkway, Ste. 450 Grand Prairie, TX 76015	☆☆☆☆●
Irving Regional Dialysis Center, LLC (Medicare certification pending -First patient started 6/17/15)	2535 Airport Fwy Irving, TX 75602	The facility wasn't open for the entire reporting period.
Jasper – ARA Dialysis LLP (opened 8/03/01) d/b/a Kidney Center of Jasper	930 Marvin Hancock Drive Jasper, Texas 75951	***
Matagorda Dialysis Care, LLP(acquired 12/1/13)	1105 Avenue H Bay City, TX 77414	**
North Arlington Dialysis Center, LLC (acquired 10/14/14) d/b/a Eastchase Dialysis Center	1451 Eastchase Parkway Fort Worth, Texas 76120	Not enough data available to calculate a star rating.
Regional Dialysis Center of Lancaster, LLC (Medicare certification pending -First patient started 9/22/14)	2500 West Pleasant Run road, Suite 100 Lancaster, TX 75146	The facility wasn't open for the entire reporting period.
Regional Dialysis Center of Mesquite, LLC (Medicare certification pending -First patient started 10/8/14)	1650 Republic Parkway Mesquite, TX 75150	The facility wasn't open for the entire reporting period.
South Arlington Dialysis Center, LLC (acquired 12/1/12)	3295 South Cooper St., Ste. 137 Arlington, TX 76015	☆☆☆☆●
Space City Dialysis Center LLC (opened 10/31/13)	6518 Memorial Drive Texas City, TX 77591	**

Facility Name	Address	Star Rating
Wharton Dialysis Care, LLP (opened 3/24/15)	207 N. Alabama Road Wharton, TX 77488	The facility wasn't open for the entire reporting period.
Woodville Dialysis Center LLP (opened 5/2/07)	Pecan Plaza, 1900 Bluff Street U.S. Highway 109 Woodville, TX 75979	****
VIRGINIA	-	•
ARA – Forest Park Dialysis LLC (opened 2/3/05) d/b/a Forest Park Dialysis Center	1603 Santa Rosa Road Richmond, VA 23229	***•
ARA – Richmond Dialysis LLC d/b/a Westhampton Dialysis Center (opened 4/22/98)	5320 Patterson Ave. Richmond, VA 23226	***
ARA Mechanicsville Dialysis LLC Date Associated: (acquired 8/1/03) d/b/a Mechanicsville Dialysis Center	8400 North Run Medical Drive Mechanicsville, VA 23116	***•
ARA-South Laburnum Dialysis LLC (opened 8/15/07)	4817 S. Laburnum Avenue Richmond, VA 23231	***•
Westhampton Regional Dialysis Center LLC(opened 8/6/12) d/b/a Raceway Dialysis Center	500 East Laburnum Ave. Richmond, VA 23222	****
WASHINGTON DC		•
Capitol Dialysis LLC (opened 05/21/01) d/b/a Capitol Dialysis	140 Q Street N. E., Suite 100 Washington, DC 20002	★★★●
Howard University Dialysis Center (acquired 3/1/12)	2041 Georgia Avenue NW Washington, DC 20060	***
WISCONSIN		
ARA – Milwaukee Dialysis LLC (opened 12/5/2005) d/b/a Milwaukee Dialysis Center	4775 North Green Bay Avenue Milwaukee, WI 53209	***•

Information retrieved on 10/15/2015 from http://www.medicare.gov/DialysisFacilityCompare/search.html



#### Project #152172 BFA Attachmnet C

#### AMERICAN RENAL HOLDINGS INC. AND SUBSIDIARIES

#### **Consolidated Balance Sheets**

#### (in thousands, except for share data)

	Ma	ch 31, 2015	Decemi	ber 31, 2014
	(1	naudited)		
Awets				
Current assets"	1922	10000000	202	0.00000000
Cash. Accounts receivable, less allowance for doubtful accounts of \$8,237 and \$6,648 at March 31, 2015 and December 31, 2014, respectively. Inventories. Prepaid expenses and other current assets. Income tax receivable. Deferred tax assets	5	56,535 76,175 4,691 12,725 858 5,137	\$	46,046 70,932 4,829 14,813 858 5,137
Fotal current assets		156,121		142,615
Propeny and equipment, net		130,921 2,213 26,269 5,274 567,445		126,539 2,345 27,366 6,630 \$66,351
Total assets	5	888,243	5	\$72,346
Liabilities and Equity Current liabilities Accounts payable Accrued compensation and benefits Accrued expenses and other current liabilities Current portion of long-term debt	5	21,050 21,180 41,245	5	22,052 18,472 38,213 15,943
Current portion of capital lease obligations		16,565		10,743
Fotal current liabilities         I ong-term debt, less current portion.         Other long-term liabilities.         Deferred tax fiabilities         I otal liabilities.         I otal liabilities.         Commitments and contingencies		100,040 648,318 9,248 19,652 777,258		84,685 646,657 9,221 20,052 760,615
Noncontrolling interests subject to put provisions		89.657		90,972
Equity: Common stock, no par value, 1.000 shares authorized, issued and outstanding as March 31, 2015 and December 31, 2014 Additional paid-in capital		(369) (156,375) (298)		(657) (156,951) 276
Fotal American Renal Holdings Inc. deficit Noncontrolling interests not subject to put provisions	-	(157,042) 178,370		(157,332) 178,091
fotal equity		21,328		20,759
Fotal liabilities and equity	S	888,243	S	\$72,346

### Project #152172 BFA Attachment C (cont.)

#### AMERICAN RENAL HOLDINGS INC. AND SUBSIDIARIES

#### Unaudited Consolidated Statements of Operations (in thousands)

	Three Months Ended March 31,	
	2015	2014
Patient service operating revenues	\$ 150,344	\$ 130,516
Less: Provision for uncollectible accounts	(1,021)	(934)
Net patient service operating revenues	149,323	129,582
Operating expenses:		
Patient care costs	92,130	78,884
General and administrative	17,203	14,835
Depreciation and amortization	7,741	6,639
Total operating expenses	117,074	100,358
Operating income	32,249	29,224
Interest expense, net	(11,477)	(10,633)
Income before income taxes	20,772	18,591
Income tax expense	2,196	1,877
Net income	18,576	16,714
Less: Net income attributable to noncontrolling interests	(15,704)	(14,347)
Net income attributable to American Renal Holdings Inc.	\$ 2,872	\$ 2,367

#### Harriman Pro Forma Balance Sheet

		Day 1	
	Assets		
	Current Assets		
(1)	Cash	\$22	0,000,0
(2)	Net Patient Accounts Receivable		\$0
(3)	Inventory		\$0
(4)	Prepaid Expenses		\$0
(5)	Construction Pending Financing		\$0
(6)	Other Current Assets		\$0
(7)	Total Current Assets	\$ 22	0,000
(8)	Net Property, Plant & Equipment		\$0
(9)	Net Intangible Assets	\$90	0,000,0
(10)	Other Assets		\$0
(11)	Total Assets	\$ 1,12	0,000
	Liabilities & Equity		
	Liabilities		
(12)	Accounts Payable		\$0
(13)	Other Current Liabilities		\$0
(14)	Accrued Expenses		\$0
(15)	Due to ARA		\$0
	Long and Short Term Debt		
(16)	Corporate		\$0
(17)	Facility	\$90	0,000
(18)	Total Liabilities	\$ 90	0,000
	Equity		
(19)	Stock		\$0
(20)	Equity - ARA (facility)	\$11	2,200
(21)	Equity - Partners	\$10	7,800
(23)	Distributions - ARA		\$0
(24)	Distributions - Partners		\$0
(26)	Retained Earnings		\$0
(27)	Net Equity	\$22	0,000
(28)	Total Liabilities & Equity	\$ 1,12	0,000,0

#### EXHIBIT B

#### HARRIMAN PARTNERS, LLC

#### MEMBERSHIP INTERESTS

٠,.

Member Name and Address	Percentage of Membership Interest	Capital Contribution Commitment
American Renal Associates LLC 500 Cummings Center Suite 6550 Beverly, MA 01915	60%	Up to \$132,000*
Rachel Colvin, D.O. 30 Hatfield Lane Suite 208 Goshen, NY 10924	32%	Up to \$70,400*
Sergio Obligado, M.D. 30 Hatfield Lane Suite 208	8%	Up to \$17,600*
Goshen, NY 10924	Drs. Colvin & Obligado collectively at 40%	Drs. Colvin & Obligado collectively for \$88,000
Totals	100%	Up to \$220,000 (represents 20% of the acquisitions costs with remainder financed)

\*The Capital Contribution commitments listed above may be made in one or more than one installment. The maximum Capital Contribution amounts listed above shall be deemed, notwithstanding the actual making of such Capital Contribution in more than one installment, absolute Capital Contribution Commitments of the Members and not "additional Capital Contributions" pursuant to a Capital Call under Section 3.3 of the Agreement. If made in more than one installment, each installment shall be made by each Member in his or its Membership Interest percentage of the total installment amount required of all Members on any occasion. Guaranty obligations incurred pursuant to Section 3.2

Project #152172 BFA Attachment E

# **Diamond Hill Nursing and Rehabilitation Center**

The following table shows how this nursing home performs in key quality measure areas.

Percentage of residents who	Performance Ranking
<ul> <li>Self-report moderate to severe pain (short stay)</li> <li>Reporting period: April 2014 to March 2015</li> <li>24.8% This Facility</li> <li>13.7% State average</li> <li>18.3% National average</li> </ul>	1 out of 5 stars
<ul> <li>Have pressure sores that are new or worsened</li> <li>Reporting period: April 2014 to March 2015</li> <li>0.3% This Facility</li> <li>1.0% State average</li> <li>0.9% National average</li> </ul>	4 out of 5 stars
Were given, appropriately, the seasonal influenza vaccine (short stay) Reporting period: April 2014 to March 2015 <b>70.7% This Facility</b> 84.6% State average 82.8% National average	1 out of 5 stars
Were given, appropriately, the pneumococcal vaccine Reporting period: April 2014 to March 2015 93.8% This Facility 83.3% State average 81.9% National average	4 out of 5 stars
<ul> <li>Newly received an antipsychotic medication</li> <li>Reporting period: April 2014 to March 2015</li> <li>1.8% This Facility</li> <li>2.3% State average</li> <li>2.4% National average</li> </ul>	3 out of 5 stars
<ul> <li>Needed increased help with daily activities (long stay)</li> <li>Reporting period: July 2014 to March 2015</li> <li>33.9% This Facility</li> <li>14.4% State average</li> <li>15.6% National average</li> </ul>	1 out of 5 stars
<ul> <li>Self-report moderate to severe pain (long stay)</li> <li>Reporting period: July 2014 to March 2015</li> <li>8.7% This Facility</li> <li>4.9% State average</li> <li>7.4% National average</li> </ul>	2 out of 5 stars
<ul> <li>Have pressure sores (long stay)</li> <li>Reporting period: July 2014 to March 2015</li> <li>10.0% This Facility</li> <li>7.5% State average</li> <li>5.9% National average</li> </ul>	2 out of 5 stars

<ul> <li>Cose too much weight (long stay)</li> <li>Reporting period: July 2014 to March 2015</li> <li>8.0% This Facility</li> <li>6.1% State average</li> <li>7.0% National average</li> </ul>	2 out of 5 stars
<ul> <li>Cose control of their bowels or bladder (long stay, low risk)</li> <li>Reporting period: July 2014 to March 2015</li> <li>54.8% This Facility</li> <li>45.7% State average</li> <li>45.0% National average</li> </ul>	2 out of 5 stars
<ul> <li>Had a catheter inserted and left in their bladder (long stay)</li> <li>Reporting period: July 2014 to March 2015</li> <li>2.6% This Facility</li> <li>2.6% State average</li> <li>3.1% National average</li> </ul>	3 out of 5 stars
<ul> <li>Had a urinary tract infection (long stay)</li> <li>Reporting period: July 2014 to March 2015</li> <li>11.0% This Facility</li> <li>5.6% State average</li> <li>7.7% National average</li> </ul>	1 out of 5 stars
<ul> <li>Have depressive symptoms (long stay)</li> <li>Reporting period: July 2014 to March 2015</li> <li>14.1% This Facility</li> <li>11.4% State average</li> <li>6.0% National average</li> </ul>	2 out of 5 stars
Were physically restrained (long stay) Reporting period: July 2014 to March 2015 0.0% This Facility 1.5% State average 1.1% National average	5 out of 5 stars
<ul> <li>Experienced one or more falls with major injury (long stay)</li> <li>Reporting period: July 2014 to March 2015</li> <li>4.6% This Facility</li> <li>2.7% State average</li> <li>3.2% National average</li> </ul>	1 out of 5 stars
Were given, appropriately, the seasonal influenza vaccine (long stay) Reporting period: July 2014 to March 2015 <b>89.7% This Facility</b> 94.8% State average 92.6% National average	1 out of 5 stars
Were given, appropriately, the pneumococcal vaccine (long stay) Reporting period: July 2014 to March 2015 <b>100.0% This Facility</b> 96.7% State average 93.8% National average	5 out of 5 stars
<ul> <li>Received an antipsychotic medication (long stay)</li> <li>Reporting period: July 2014 to March 2015</li> <li>18.4% This Facility</li> <li>17.6% State average</li> <li>19.2% National average</li> </ul>	2 out of 5 stars

# **Diamond Hill Nursing and Rehabilitation Center**

## Inspection Report Report Period: August 2011 to July 2015

PFI: 0772 Regional Office: Capital District Regional Office

This report displays citations for Certification Surveys and Complaint Surveys during the reporting period.

## Summary

This table summarizes the citations in the details section of this report and compares them against the statewide average.

Measure	This Facility	Statewide Average
Standard Health Deficiencies	43	23
Life Safety Code Deficiencies	10	12
Total Deficiencies	53	35
Deficiencies Related to Actual Harm or Immediate Jeopardy	5	1
% of Deficiencies Related to Actual Harm or Immediate Jeopardy	9%	3%

# Meadow Park Rehabilitation and Health Care Center LLC

The following table shows how this nursing home performs in key quality measure areas.

	Performance Ranking
Percentage of residents who	0

·	
<ul> <li>Self-report moderate to severe pain (short stay)</li> <li>Reporting period: April 2014 to March 2015</li> <li>4.2% This Facility</li> <li>13.7% State average</li> <li>18.3% National average</li> </ul>	4 out of 5 stars
<ul> <li>Have pressure sores that are new or worsened</li> <li>Reporting period: April 2014 to March 2015</li> <li>0.6% This Facility</li> <li>1.0% State average</li> <li>0.9% National average</li> </ul>	3 out of 5 stars
Were given, appropriately, the seasonal influenza vaccine (short stay) Reporting period: April 2014 to March 2015 96.7% This Facility 84.6% State average 82.8% National average	5 out of 5 stars
Were given, appropriately, the pneumococcal vaccine Reporting period: April 2014 to March 2015 97.6% This Facility 83.3% State average 81.9% National average	5 out of 5 stars
<ul> <li>Newly received an antipsychotic medication</li> <li>Reporting period: April 2014 to March 2015</li> <li>10.8% This Facility</li> <li>2.3% State average</li> <li>2.4% National average</li> </ul>	1 out of 5 stars
<ul> <li>Needed increased help with daily activities (long stay)</li> <li>Reporting period: July 2014 to March 2015</li> <li>10.5% This Facility</li> <li>14.4% State average</li> <li>15.6% National average</li> </ul>	4 out of 5 stars
<ul> <li>Self-report moderate to severe pain (long stay)</li> <li>Reporting period: July 2014 to March 2015</li> <li>1.4% This Facility</li> <li>4.9% State average</li> <li>7.4% National average</li> </ul>	4 out of 5 stars
<ul> <li>Have pressure sores (long stay)</li> <li>Reporting period: July 2014 to March 2015</li> <li>9.0% This Facility</li> <li>7.5% State average</li> <li>5.9% National average</li> </ul>	2 out of 5 stars
<ul> <li>Cose too much weight (long stay)</li> <li>Reporting period: July 2014 to March 2015</li> <li>5.2% This Facility</li> <li>6.1% State average</li> <li>7.0% National average</li> </ul>	4 out of 5 stars
<ul> <li>Cose control of their bowels or bladder (long stay, low risk)</li> <li>Reporting period: July 2014 to March 2015</li> <li>45.4% This Facility</li> <li>45.7% State average</li> <li>45.0% National average</li> </ul>	3 out of 5 stars

<ul> <li>Had a catheter inserted and left in their bladder (long stay)</li> <li>Reporting period: July 2014 to March 2015</li> <li>2.0% This Facility</li> <li>2.6% State average</li> <li>3.1% National average</li> </ul>	3 out of 5 stars
<ul> <li>Had a urinary tract infection (long stay)</li> <li>Reporting period: July 2014 to March 2015</li> <li>2.9% This Facility</li> <li>5.6% State average</li> <li>5.7% National average</li> </ul>	4 out of 5 stars
<ul> <li>Have depressive symptoms (long stay)</li> <li>Reporting period: July 2014 to March 2015</li> <li>43.1% This Facility</li> <li>11.4% State average</li> <li>6.0% National average</li> </ul>	1 out of 5 stars
Were physically restrained (long stay) Reporting period: July 2014 to March 2015 1.4% This Facility 1.5% State average 1.1% National average	2 out of 5 stars
<ul> <li>Experienced one or more falls with major injury (long stay)</li> <li>Reporting period: July 2014 to March 2015</li> <li>1.4% This Facility</li> <li>2.7% State average</li> <li>3.2% National average</li> </ul>	4 out of 5 stars
Were given, appropriately, the seasonal influenza vaccine (long stay) Reporting period: July 2014 to March 2015 94.6% This Facility 94.8% State average 92.6% National average	2 out of 5 stars
Were given, appropriately, the pneumococcal vaccine (long stay) Reporting period: July 2014 to March 2015 97.2% This Facility 96.7% State average 93.8% National average	2 out of 5 stars
<ul> <li>Received an antipsychotic medication (long stay)</li> <li>Reporting period: July 2014 to March 2015</li> <li>23.6% This Facility</li> <li>17.6% State average</li> <li>19.2% National average</li> </ul>	1 out of 5 stars

# Meadow Park Rehabilitation and Health Care Center LLC

## Inspection Report Report Period: August 2011 to July 2015

PFI: 1687 Regional Office: MARO--New York City Area This report displays citations for Certification Surveys and Complaint Surveys during the reporting period.

#### Summary

This table summarizes the citations in the details section of this report and compares them against the statewide average.

Measure	This Facility	Statewide Average
Standard Health Deficiencies	13	23
Life Safety Code Deficiencies	5	12
Total Deficiencies	18	35
Deficiencies Related to Actual Harm or Immediate Jeopardy	1	1
% of Deficiencies Related to Actual Harm or Immediate Jeopardy	6%	3%

## **Park Avenue Extended Care Facility**

The following table shows how this nursing home performs in key quality measure areas.

Percentage of residents who	Performance Ranking
<ul> <li>Self-report moderate to severe pain (short stay)</li> <li>Reporting period: April 2014 to March 2015</li> <li>4.3% This Facility</li> <li>13.7% State average</li> <li>18.3% National average</li> </ul>	4 out of 5 stars
<ul> <li>Have pressure sores that are new or worsened</li> <li>Reporting period: April 2014 to March 2015</li> <li>0.0% This Facility</li> <li>1.0% State average</li> <li>0.9% National average</li> </ul>	5 out of 5 stars
Were given, appropriately, the seasonal influenza vaccine (short stay) Reporting period: April 2014 to March 2015 <b>98.0% This Facility</b> 84.6% State average 82.8% National average	5 out of 5 stars

Were given, appropriately, the pneumococcal vaccine Reporting period: April 2014 to March 2015 97.9% This Facility 83.3% State average 81.9% National average	5 out of 5 stars
<ul> <li>Newly received an antipsychotic medication</li> <li>Reporting period: April 2014 to March 2015</li> <li>0.5% This Facility</li> <li>2.3% State average</li> <li>2.4% National average</li> </ul>	5 out of 5 stars
<ul> <li>Needed increased help with daily activities (long stay)</li> <li>Reporting period: July 2014 to March 2015</li> <li>6.5% This Facility</li> <li>14.4% State average</li> <li>15.6% National average</li> </ul>	5 out of 5 stars
<ul> <li>Self-report moderate to severe pain (long stay)</li> <li>Reporting period: July 2014 to March 2015</li> <li>0.2% This Facility</li> <li>4.9% State average</li> <li>7.4% National average</li> </ul>	5 out of 5 stars
<ul> <li>Have pressure sores (long stay)</li> <li>Reporting period: July 2014 to March 2015</li> <li>3.1% This Facility</li> <li>7.5% State average</li> <li>5.9% National average</li> </ul>	5 out of 5 stars
<ul> <li>Cose too much weight (long stay)</li> <li>Reporting period: July 2014 to March 2015</li> <li>5.4% This Facility</li> <li>6.1% State average</li> <li>7.0% National average</li> </ul>	3 out of 5 stars
<ul> <li>Cose control of their bowels or bladder (long stay, low risk)</li> <li>Reporting period: July 2014 to March 2015</li> <li>43.1% This Facility</li> <li>45.7% State average</li> <li>45.0% National average</li> </ul>	3 out of 5 stars
<ul> <li>What a catheter inserted and left in their bladder (long stay)</li> <li>Reporting period: July 2014 to March 2015</li> <li>1.3% This Facility</li> <li>2.6% State average</li> <li>3.1% National average</li> </ul>	4 out of 5 stars
<ul> <li>Whad a urinary tract infection (long stay)</li> <li>Reporting period: July 2014 to March 2015</li> <li>3.9% This Facility</li> <li>5.6% State average</li> <li>5.7% National average</li> </ul>	4 out of 5 stars
<ul> <li>Whave depressive symptoms (long stay)</li> <li>Reporting period: July 2014 to March 2015</li> <li>67.7% This Facility</li> <li>11.4% State average</li> <li>6.0% National average</li> </ul>	1 out of 5 stars

Were physically restrained (long stay) Reporting period: July 2014 to March 2015 0.2% This Facility 1.5% State average 1.1% National average	3 out of 5 stars
<ul> <li>Experienced one or more falls with major injury (long stay)</li> <li>Reporting period: July 2014 to March 2015</li> <li>2.8% This Facility</li> <li>2.7% State average</li> <li>3.2% National average</li> </ul>	3 out of 5 stars
<ul> <li>Were given, appropriately, the seasonal influenza vaccine (long stay)</li> <li>Reporting period: July 2014 to March 2015</li> <li>100.0% This Facility</li> <li>94.8% State average</li> <li>92.6% National average</li> </ul>	5 out of 5 stars
Were given, appropriately, the pneumococcal vaccine (long stay) Reporting period: July 2014 to March 2015 99.8% This Facility 96.7% State average 93.8% National average	4 out of 5 stars
<ul> <li>Received an antipsychotic medication (long stay)</li> <li>Reporting period: July 2014 to March 2015</li> <li>10.0% This Facility</li> <li>17.6% State average</li> <li>19.2% National average</li> </ul>	5 out of 5 stars

## **Park Avenue Extended Care Facility**

### Inspection Report Report Period: August 2011 to July 2015

PFI: 7823 Regional Office: MARO--Long Island sub-office

This report displays citations for Certification Surveys and Complaint Surveys during the reporting period.

### Summary

Measure	This Facility	Statewide Average
Standard Health Deficiencies	9	23

Measure	This Facility	Statewide Average
Life Safety Code Deficiencies	1	12
Total Deficiencies	10	35
Deficiencies Related to Actual Harm or Immediate Jeopardy	0	1
% of Deficiencies Related to Actual Harm or Immediate Jeopardy	0%	3%

# White Plains Center for Nursing Care, LLC

The following table shows how this nursing home performs in key quality measure areas.

Percentage of residents who	Performance Ranking
<ul> <li>Self-report moderate to severe pain (short stay)</li> <li>Reporting period: April 2014 to March 2015</li> <li>0.0% This Facility</li> <li>13.7% State average</li> <li>18.3% National average</li> </ul>	5 out of 5 stars
<ul> <li>Have pressure sores that are new or worsened</li> <li>Reporting period: April 2014 to March 2015</li> <li>1.6% This Facility</li> <li>1.0% State average</li> <li>0.9% National average</li> </ul>	1 out of 5 stars
Were given, appropriately, the seasonal influenza vaccine (short stay) Reporting period: April 2014 to March 2015 90.0% This Facility 84.6% State average 82.8% National average	3 out of 5 stars
Were given, appropriately, the pneumococcal vaccine Reporting period: April 2014 to March 2015 <b>89.3% This Facility</b> 83.3% State average 81.9% National average	3 out of 5 stars
<ul> <li>Newly received an antipsychotic medication</li> <li>Reporting period: April 2014 to March 2015</li> <li>2.0% This Facility</li> <li>2.3% State average</li> <li>2.4% National average</li> </ul>	3 out of 5 stars

<ul> <li>Needed increased help with daily activities (long stay)</li> <li>Reporting period: July 2014 to March 2015</li> <li>15.1% This Facility</li> <li>14.4% State average</li> <li>15.6% National average</li> </ul>	3 out of 5 stars
<ul> <li>Self-report moderate to severe pain (long stay)</li> <li>Reporting period: July 2014 to March 2015</li> <li>0.0% This Facility</li> <li>4.9% State average</li> <li>7.4% National average</li> </ul>	5 out of 5 stars
<ul> <li>Have pressure sores (long stay)</li> <li>Reporting period: July 2014 to March 2015</li> <li>20.1% This Facility</li> <li>7.5% State average</li> <li>5.9% National average</li> </ul>	1 out of 5 stars
<ul> <li>Cose too much weight (long stay)</li> <li>Reporting period: July 2014 to March 2015</li> <li>3.4% This Facility</li> <li>6.1% State average</li> <li>7.0% National average</li> </ul>	5 out of 5 stars
<ul> <li>Cose control of their bowels or bladder (long stay, low risk)</li> <li>Reporting period: July 2014 to March 2015</li> <li>33.3% This Facility</li> <li>45.7% State average</li> <li>45.0% National average</li> </ul>	4 out of 5 stars
<ul> <li>Had a catheter inserted and left in their bladder (long stay)</li> <li>Reporting period: July 2014 to March 2015</li> <li>1.5% This Facility</li> <li>2.6% State average</li> <li>3.1% National average</li> </ul>	4 out of 5 stars
<ul> <li>Had a urinary tract infection (long stay)</li> <li>Reporting period: July 2014 to March 2015</li> <li>8.0% This Facility</li> <li>5.6% State average</li> <li>5.7% National average</li> </ul>	2 out of 5 stars
<ul> <li>Have depressive symptoms (long stay)</li> <li>Reporting period: July 2014 to March 2015</li> <li>47.6% This Facility</li> <li>11.4% State average</li> <li>6.0% National average</li> </ul>	1 out of 5 stars
Were physically restrained (long stay) Reporting period: July 2014 to March 2015 0.0% This Facility 1.5% State average 1.1% National average	5 out of 5 stars
<ul> <li>Experienced one or more falls with major injury (long stay)</li> <li>Reporting period: July 2014 to March 2015</li> <li>1.7% This Facility</li> <li>2.7% State average</li> <li>3.2% National average</li> </ul>	4 out of 5 stars

#### 151046 BNHLC Attachment A – Quality Measures and Inspection Report

Were given, appropriately, the seasonal influenza vaccine (long stay) Reporting period: July 2014 to March 2015 95.8% This Facility 94.8% State average 92.6% National average	3 out of 5 stars
Were given, appropriately, the pneumococcal vaccine (long stay) Reporting period: July 2014 to March 2015 99.4% This Facility 96.7% State average 93.8% National average	4 out of 5 stars
<ul> <li>Received an antipsychotic medication (long stay)</li> <li>Reporting period: July 2014 to March 2015</li> <li>17.1% This Facility</li> <li>17.6% State average</li> <li>19.2% National average</li> </ul>	3 out of 5 stars

## White Plains Center for Nursing Care, LLC

### Inspection Report Report Period: August 2011 to July 2015

PFI: 1058 Regional Office: MARO--New Rochelle Area Office

This report displays citations for Certification Surveys and Complaint Surveys during the reporting period.

### Summary

Measure	This Facility	Statewide Average
Standard Health Deficiencies	23	23
Life Safety Code Deficiencies	20	12
Total Deficiencies	43	35
Deficiencies Related to Actual Harm or Immediate Jeopardy	0	1

#### 151046 BNHLC Attachment A – Quality Measures and Inspection Report

Measure	This Facility	Statewide Average
% of Deficiencies Related to Actual Harm or Immediate 3	opardy 0%	3%

#### BFA Attachment A CON# 151046

Current Realty Owner		. Proposed Realty	Owner	
100 New Turnpike Road LLC		Diamond Hill Building, LLC		
Members	<u>%</u>	Members		<u>%</u> 100%
Philipson Family Limited Partnership	25.0%	Diamond Hill Holdings, LLC		100%
Benjamin Landa	15.5%	Michael Netzer	29.30%	
David Rubenstein	12.5%	Anne Gottlieb	5.00%	
Rochel David	12.5%	Saul Horowitz	8.66%	9
Leah Friedman	12.5%	Moshe Wiederman	4.34%	
Oscar Rosenberg	8.0%	Jay Lobell	7.00%	
JD-MLS SNF, LLC	5.0%	Israel Birnbaum	10.00%	2
Sher SNF, LLC	5.0%	Chaim Klein	8.40%	
Equity Trust Company	4.0%	Nachum Stein	2.80%	
		Chana Lichtschein	5.25%	
		Manny Haber	11.20%	
		Aaron Lichtschein	5.25%	
3		Chaya Millet	2.80%	

#### DIAMOND HILL NURSING AND REHABILITATION CENTER

( A Limited Liability Company )

BFA Attachment C CON# 151046

#### PROJECTED BALANCE SHEET AT CLOSE

#### ASSETS

CURRENT ASSETS	Nursing Facility	Realty	Combined
Cash and Cash Equivalents	\$ 1,779,577	s -	\$ 1,779,577
Accounts Receivable	1,472,757	÷	1,472,757
Prepaid Expenses and Other Current Assets	100.000		100,000
TOTAL CURRENT ASSETS	3,352,334		3,352,334
PROPERTY, PLANT, AND EQUIPMENT	200,000	7,400,000	7,600,000
OTHER ASSETS			
Organization Costs	125,000	-	125,000
Due from Nursing Facility		1,000,000	1,000,000
Goodwill	675,000	-	675,000
Patients Funds Cash	50,000	<u> </u>	50,000
TOTAL OTHER ASSETS	850,000	1.000.000	1.850,000
TOTAL ASSETS	\$ 4.402.334	<u>\$ 8.400.000</u>	<u>\$ 12,802,334</u>
LIABILITIES AND	MEMBER'S EQUITY		
CURRENT LIABILITIES			
Accounts Payable	\$ 750,000	S -	\$ 750,000
Accrued Expenses and Payroll Payable	400,000	-	400,000
Capital Lease Payable	90,000	-	90,000
Other	171,590	<u> </u>	171,590
TOTAL CURRENT LIABILITIES	1,411,590		1,411.590
LONG-TERM LIABILITIES			
Capital Lease Payable Less Current Portion	60,000	-	60,000
Long-Term Debt		7,400,000	7,400,000
Due to Realty	1,000,000	-	1,000,000
Patients Funds Liability	50,000	•	50,000
Due to Members	351,167		351,167
TOTAL LONG-TERM LIABILITIES	1,461,167	7,400,000	8.861,167
TOTAL LIABILITIES	2,872,757	7,400,000	10.272.757
MEMBER'S EQUITY	1,529,577	1,000,000	2,529,577
TOTAL LIABILITIES AND MEMBER'S EQUITY	<u>\$ 4.402.334</u>	<u>\$ 8,400,000</u>	<u>\$ 12.802.334</u>

BFA Attachment D CON # 151046

\* presented in thousands

<u>Troy Operating Company, LLC d/b/a Diamond Hill</u> Nursing and Rehabilitation Center	2014	<u>2013</u>	2012
Current Assets	\$2,851	\$1,747	\$2,913
Fixed Assets	\$567	\$583	\$398
Total Assets	\$3,418	\$2,330	\$3,311
Current Liabilities	\$2,166	\$2,440	\$2,025
Long Term Liabilities	\$181	\$176	\$223
Total Liabilities	\$2,347	\$2,616	\$2,248
Net Assets	\$1,071	-\$286	\$1,063
Working Capital Position	\$685	-\$693	\$888
Operating Revenues	\$10,264	\$9,254	\$9,744
Operating Expenses	\$9,551	\$10,082	\$9,473
Operating Net Income	\$713	-\$828	\$271

Source: HCFSystems Cost Reports, HFIS

#### BFA Attachment E CON # 151046

\* presented in thousands

Meadow Park Rehabilitation and Health Care Center LLC	2014	2013	2012
Current Assets	\$4,017	\$6,363	\$7,794
Fixed Assets	\$6,053	6,331	6,140
Total Assets	\$10,070	\$12,694	\$13,934
Current Liabilities	\$3,198	3,500	3,940
Long Term Liabilities	\$9,980	12,573	12,738
Total Liabilities	\$13,178	\$16,073	\$16,678
Net Assets	-\$3,108	(\$3,379)	(\$2,744)
Working Capital Position	\$819	\$2,863	\$3,854
Operating Revenues	\$14,901	\$14,046	\$15,308
Operating Expenses	\$14,630	14,682	14,635
Operating Net Income	\$271	(\$636)	\$673
White Plains Center for Nursing Care, LLC	2014	2013	2012
Current Assets	\$2,648	\$2,378	\$1,874
Fixed Assets	\$5,832	4,866	4,740
Total Assets	\$8,480	\$7,244	\$6,614
Current Liabilities	\$3,127	2,069	2,070
Long Term Liabilities	\$144	500	157
Total Liabilities	\$3,271	\$2,569	\$2,227
Net Assets	\$5,209	\$4,675	\$4,387
Working Capital Position	-\$479	\$309	(\$196)
Operating Revenues	\$10,526	\$10,024	\$10,197
Operating Expenses	\$9,917	9,536	9,371
Operating Net Income	\$609	\$488	\$826

Source: HCFSystems Cost Reports, HFIS

BFA Attachment B CON# 151284

#### Financial Summary- Regeis Care Center, LLC

	FISC	AL PERIOD ENI	DED
	Draft 4/30/15	12/31/14	<u>12/31/13</u>
ASSETS - CURRENT	\$5,631,331	\$4,106,679	\$4,261,575
ASSETS - FIXED AND OTHER	9,803,395	9,998,370	10,736,790
LIABILITIES - CURRENT	7,671,798	6,902,531	9,062,636
LIABILITIES - LONG-TERM	1,560,517	1,788,158	2,882,576
EQUITY	\$6,202,411	\$5,414,360	\$3,053,153
INCOME	\$10,344,683	\$30,929,232	\$29,707,026
EXPENSE	9,126,390	27,919,559	27,367,602
NET INCOME	\$1,218,293	\$3,009,673	\$2,339,424

NUMBER OF BEDS	238	238	238
PERCENT OF OCCUPANCY (DAYS)	91.5%	90.5%	93.5%
Medicaid	74.86%	77.15%	81.44%
Medicare	9.17%	9.16%	8.61%
Private Pay/Other	15.97%	13.69%	9.95%

#### BFA Attachment-C CON#151284

#### Regeis Care Care Center

#### Budget Sensitivity

		Revised		Revised
Payor	Utilization as of 12/31/14	<b>Budgeted Days</b>	Per Diem	Revenues
Medicaid	0.77150	60,631	\$330.63	\$20,046,564
Medicare	0.09160	7,199	\$632.52	4,553,355
Commercial	0.12670	9,957	\$630.91	6,282,114
Private Pay	0.01020	802	\$330.00	264,531
	1.00000	78,589		
Total Revenue	ues based on current utilizatio	n		\$31,146,563
Total Inpatie	nt Revenues as budgeted for	first year		30,051,587
Increase in E	Budgeted Revenues			\$1,094,976

Note: Medicaid rate is based on 2015 initial rate.

# **Briody Health Care Facility**

The following table shows how this nursing home performs in key quality measure areas.

Percentage of residents who	Performance Ranking
<ul> <li>Self-report moderate to severe pain (short stay)</li> <li>Reporting period: April 2014 to March 2015</li> <li>14.3% This Facility</li> <li>13.7% State average</li> <li>18.3% National average</li> </ul>	3 out of 5 stars
<ul> <li>Have pressure sores that are new or worsened</li> <li>Reporting period: April 2014 to March 2015</li> <li>3.4% This Facility</li> <li>1.0% State average</li> <li>0.9% National average</li> </ul>	1 out of 5 stars
Were given, appropriately, the seasonal influenza vaccine (short stay) Reporting period: April 2014 to March 2015 <b>80.5% This Facility</b> 84.6% State average 82.8% National average	2 out of 5 stars
Were given, appropriately, the pneumococcal vaccine Reporting period: April 2014 to March 2015 93.2% This Facility 83.3% State average 81.9% National average	4 out of 5 stars
<ul> <li>Newly received an antipsychotic medication</li> <li>Reporting period: April 2014 to March 2015</li> <li>1.0% This Facility</li> <li>2.3% State average</li> <li>2.4% National average</li> </ul>	4 out of 5 stars
<ul> <li>Needed increased help with daily activities (long stay)</li> <li>Reporting period: July 2014 to March 2015</li> <li>17.8% This Facility</li> <li>14.4% State average</li> <li>15.6% National average</li> </ul>	2 out of 5 stars
<ul> <li>Self-report moderate to severe pain (long stay)</li> <li>Reporting period: July 2014 to March 2015</li> <li>8.6% This Facility</li> <li>4.9% State average</li> <li>7.4% National average</li> </ul>	2 out of 5 stars
<ul> <li>Have pressure sores (long stay)</li> <li>Reporting period: July 2014 to March 2015</li> <li>1.9% This Facility</li> <li>7.5% State average</li> <li>5.9% National average</li> </ul>	5 out of 5 stars

<ul> <li>Cose too much weight (long stay)</li> <li>Reporting period: July 2014 to March 2015</li> <li>4.6% This Facility</li> <li>6.1% State average</li> <li>7.0% National average</li> </ul>	4 out of 5 stars
<ul> <li>Cose control of their bowels or bladder (long stay, low risk)</li> <li>Reporting period: July 2014 to March 2015</li> <li>55.1% This Facility</li> <li>45.7% State average</li> <li>45.0% National average</li> </ul>	2 out of 5 stars
<ul> <li>Had a catheter inserted and left in their bladder (long stay)</li> <li>Reporting period: July 2014 to March 2015</li> <li>0.5% This Facility</li> <li>2.6% State average</li> <li>3.1% National average</li> </ul>	5 out of 5 stars
<ul> <li>Had a urinary tract infection (long stay)</li> <li>Reporting period: July 2014 to March 2015</li> <li>0.5% This Facility</li> <li>5.6% State average</li> <li>5.7% National average</li> </ul>	5 out of 5 stars
<ul> <li>Have depressive symptoms (long stay)</li> <li>Reporting period: July 2014 to March 2015</li> <li>1.5% This Facility</li> <li>11.4% State average</li> <li>6.0% National average</li> </ul>	4 out of 5 stars
Were physically restrained (long stay) Reporting period: July 2014 to March 2015 1.5% This Facility 1.5% State average 1.1% National average	2 out of 5 stars
<ul> <li>Experienced one or more falls with major injury (long stay)</li> <li>Reporting period: July 2014 to March 2015</li> <li>6.1% This Facility</li> <li>2.7% State average</li> <li>3.2% National average</li> </ul>	1 out of 5 stars
Were given, appropriately, the seasonal influenza vaccine (long stay) Reporting period: July 2014 to March 2015 83.2% This Facility 94.8% State average 92.6% National average	1 out of 5 stars
Were given, appropriately, the pneumococcal vaccine (long stay) Reporting period: July 2014 to March 2015 <b>100.0% This Facility</b> 96.7% State average 93.8% National average	5 out of 5 stars
<ul> <li>Received an antipsychotic medication (long stay)</li> <li>Reporting period: July 2014 to March 2015</li> <li>12.9% This Facility</li> <li>17.6% State average</li> <li>19.2% National average</li> </ul>	4 out of 5 stars

# **Briody Health Care Facility**

### **Inspection Report Report Period: September 2011 to August 2015**

PFI: 0568 Regional Office: WRO--Buffalo Area Office

This report displays citations for Certification Surveys and Complaint Surveys during the reporting period.

### **Summary**

Measure	This Facility	Statewide Average
Standard Health Deficiencies	4	23
Life Safety Code Deficiencies	7	12
Total Deficiencies	11	35
Deficiencies Related to Actual Harm or Immediate Jeopardy	0	1
% of Deficiencies Related to Actual Harm or Immediate Jeopardy	0%	3%

# Sans Souci Rehabilitation and Nursing Center

Percentage of residents who	Performance Ranking
<ul> <li>Self-report moderate to severe pain (short stay)</li> <li>Reporting period: April 2014 to March 2015</li> <li>21.0% This Facility</li> <li>13.7% State average</li> <li>18.3% National average</li> </ul>	2 out of 5 stars
<ul> <li>Have pressure sores that are new or worsened</li> <li>Reporting period: April 2014 to March 2015</li> <li>0.1% This Facility</li> <li>1.0% State average</li> <li>0.9% National average</li> </ul>	5 out of 5 stars
Were given, appropriately, the seasonal influenza vaccine (short stay) Reporting period: April 2014 to March 2015 94.9% This Facility 84.6% State average 82.8% National average	4 out of 5 stars
Were given, appropriately, the pneumococcal vaccine Reporting period: April 2014 to March 2015 87.2% This Facility 83.3% State average 81.9% National average	3 out of 5 stars
<ul> <li>Newly received an antipsychotic medication</li> <li>Reporting period: April 2014 to March 2015</li> <li>2.1% This Facility</li> <li>2.3% State average</li> <li>2.4% National average</li> </ul>	3 out of 5 stars
<ul> <li><b>Weeded increased help with daily activities (long stay)</b></li> <li>Reporting period: July 2014 to March 2015</li> <li><b>19.6% This Facility</b></li> <li>14.4% State average</li> <li>15.6% National average</li> </ul>	1 out of 5 stars
<ul> <li>Self-report moderate to severe pain (long stay)</li> <li>Reporting period: July 2014 to March 2015</li> <li>5.1% This Facility</li> <li>4.9% State average</li> <li>7.4% National average</li> </ul>	2 out of 5 stars
<ul> <li>Whave pressure sores (long stay)</li> <li>Reporting period: July 2014 to March 2015</li> <li>9.0% This Facility</li> <li>7.5% State average</li> <li>5.9% National average</li> </ul>	2 out of 5 stars

<ul> <li>Cose too much weight (long stay)</li> <li>Reporting period: July 2014 to March 2015</li> <li>7.2% This Facility</li> <li>6.1% State average</li> <li>7.0% National average</li> </ul>	2 out of 5 stars
<ul> <li>Lose control of their bowels or bladder (long stay, low risk)</li> <li>Reporting period: July 2014 to March 2015</li> <li>40.2% This Facility</li> <li>45.7% State average</li> <li>45.0% National average</li> </ul>	4 out of 5 stars
<ul> <li>Had a catheter inserted and left in their bladder (long stay)</li> <li>Reporting period: July 2014 to March 2015</li> <li>1.1% This Facility</li> <li>2.6% State average</li> <li>3.1% National average</li> </ul>	5 out of 5 stars
<ul> <li>Had a urinary tract infection (long stay)</li> <li>Reporting period: July 2014 to March 2015</li> <li>3.2% This Facility</li> <li>5.6% State average</li> <li>5.7% National average</li> </ul>	4 out of 5 stars
<ul> <li>Have depressive symptoms (long stay)</li> <li>Reporting period: July 2014 to March 2015</li> <li>6.2% This Facility</li> <li>11.4% State average</li> <li>6.0% National average</li> </ul>	3 out of 5 stars
Were physically restrained (long stay) Reporting period: July 2014 to March 2015 0.4% This Facility 1.5% State average 1.1% National average	3 out of 5 stars
<ul> <li>Experienced one or more falls with major injury (long stay)</li> <li>Reporting period: July 2014 to March 2015</li> <li>1.6% This Facility</li> <li>2.7% State average</li> <li>3.2% National average</li> </ul>	4 out of 5 stars
Were given, appropriately, the seasonal influenza vaccine (long stay) Reporting period: July 2014 to March 2015 99.2% This Facility 94.8% State average 92.6% National average	4 out of 5 stars
Were given, appropriately, the pneumococcal vaccine (long stay) Reporting period: July 2014 to March 2015 98.4% This Facility 96.7% State average 93.8% National average	3 out of 5 stars
<ul> <li>Received an antipsychotic medication (long stay)</li> <li>Reporting period: July 2014 to March 2015</li> <li>17.9% This Facility</li> <li>17.6% State average</li> <li>19.2% National average</li> </ul>	3 out of 5 stars

# Sans Souci Rehabilitation and Nursing Center

### Report Report Period: September 2011 to August 2015

PFI: 1106 Regional Office: MARO--New Rochelle Area Office

This report displays citations for Certification Surveys and Complaint Surveys during the reporting period.

### Summary

Measure	This Facility	Statewide Average
Standard Health Deficiencies	20	23
Life Safety Code Deficiencies	11	12
Total Deficiencies	31	35
Deficiencies Related to Actual Harm or Immediate Jeopardy	0	1
% of Deficiencies Related to Actual Harm or Immediate Jeopardy	0%	3%

# **Dumont Center for Rehabilitation and Nursing Care**

Percentage of residents who	Performance Ranking
<ul> <li>Self-report moderate to severe pain (short stay)</li> <li>Reporting period: April 2014 to March 2015</li> <li>3.4% This Facility</li> <li>13.7% State average</li> <li>18.3% National average</li> </ul>	5 out of 5 stars
<ul> <li>Have pressure sores that are new or worsened</li> <li>Reporting period: April 2014 to March 2015</li> <li>2.2% This Facility</li> <li>1.0% State average</li> <li>0.9% National average</li> </ul>	1 out of 5 stars
<ul> <li>Were given, appropriately, the seasonal influenza vaccine (short stay)</li> <li>Reporting period: April 2014 to March 2015</li> <li>81.3% This Facility</li> <li>84.6% State average</li> <li>82.8% National average</li> </ul>	2 out of 5 stars
Were given, appropriately, the pneumococcal vaccine Reporting period: April 2014 to March 2015 <b>79.1% This Facility</b> 83.3% State average 81.9% National average	2 out of 5 stars
<ul> <li>Newly received an antipsychotic medication</li> <li>Reporting period: April 2014 to March 2015</li> <li>2.8% This Facility</li> <li>2.3% State average</li> <li>2.4% National average</li> </ul>	2 out of 5 stars
<ul> <li>Needed increased help with daily activities (long stay)</li> <li>Reporting period: July 2014 to March 2015</li> <li>11.4% This Facility</li> <li>14.4% State average</li> <li>15.6% National average</li> </ul>	4 out of 5 stars
<ul> <li>Self-report moderate to severe pain (long stay)</li> <li>Reporting period: July 2014 to March 2015</li> <li>2.2% This Facility</li> <li>4.9% State average</li> <li>7.4% National average</li> </ul>	4 out of 5 stars
<ul> <li>Have pressure sores (long stay)</li> <li>Reporting period: July 2014 to March 2015</li> <li>10.8% This Facility</li> <li>7.5% State average</li> <li>5.9% National average</li> </ul>	1 out of 5 stars

[r	
<ul> <li>Cose too much weight (long stay)</li> <li>Reporting period: July 2014 to March 2015</li> <li>3.5% This Facility</li> <li>6.1% State average</li> <li>7.0% National average</li> </ul>	5 out of 5 stars
<ul> <li>Cose control of their bowels or bladder (long stay, low risk)</li> <li>Reporting period: July 2014 to March 2015</li> <li>32.8% This Facility</li> <li>45.7% State average</li> <li>45.0% National average</li> </ul>	4 out of 5 stars
<ul> <li>Had a catheter inserted and left in their bladder (long stay)</li> <li>Reporting period: July 2014 to March 2015</li> <li>3.3% This Facility</li> <li>2.6% State average</li> <li>3.1% National average</li> </ul>	2 out of 5 stars
<ul> <li>Had a urinary tract infection (long stay)</li> <li>Reporting period: July 2014 to March 2015</li> <li>4.7% This Facility</li> <li>5.6% State average</li> <li>5.7% National average</li> </ul>	3 out of 5 stars
<ul> <li>Have depressive symptoms (long stay)</li> <li>Reporting period: July 2014 to March 2015</li> <li>6.1% This Facility</li> <li>11.4% State average</li> <li>6.0% National average</li> </ul>	3 out of 5 stars
Were physically restrained (long stay) Reporting period: July 2014 to March 2015 0.6% This Facility 1.5% State average 1.1% National average	3 out of 5 stars
<ul> <li>Experienced one or more falls with major injury (long stay)</li> <li>Reporting period: July 2014 to March 2015</li> <li>1.7% This Facility</li> <li>2.7% State average</li> <li>3.2% National average</li> </ul>	4 out of 5 stars
Were given, appropriately, the seasonal influenza vaccine (long stay) Reporting period: July 2014 to March 2015 97.0% This Facility 94.8% State average 92.6% National average	3 out of 5 stars
Were given, appropriately, the pneumococcal vaccine (long stay) Reporting period: July 2014 to March 2015 98.5% This Facility 96.7% State average 93.8% National average	3 out of 5 stars
<ul> <li>Received an antipsychotic medication (long stay)</li> <li>Reporting period: July 2014 to March 2015</li> <li>13.6% This Facility</li> <li>17.6% State average</li> <li>19.2% National average</li> </ul>	4 out of 5 stars

# **Dumont Center for Rehabilitation and Nursing Care**

### Inspection Report Report Period: September 2011 to August 2015

PFI: 2575 Regional Office: MARO--New Rochelle Area Office

This report displays citations for Certification Surveys and Complaint Surveys during the reporting period.

### **Summary**

Measure	This Facility	Statewide Average
Standard Health Deficiencies	39	23
Life Safety Code Deficiencies	31	12
Total Deficiencies	70	35
Deficiencies Related to Actual Harm or Immediate Jeopardy	0	1
% of Deficiencies Related to Actual Harm or Immediate Jeopardy	0%	3%

# **Bellhaven Center for Rehabilitation and Nursing Care**

Percentage of residents who	Performance Ranking
<ul> <li>Self-report moderate to severe pain (short stay)</li> <li>Reporting period: April 2014 to March 2015</li> <li>13.2% This Facility</li> <li>13.7% State average</li> <li>18.3% National average</li> </ul>	3 out of 5 stars
<ul> <li>Have pressure sores that are new or worsened</li> <li>Reporting period: April 2014 to March 2015</li> <li>1.4% This Facility</li> <li>1.0% State average</li> <li>0.9% National average</li> </ul>	2 out of 5 stars
Were given, appropriately, the seasonal influenza vaccine (short stay) Reporting period: April 2014 to March 2015 93.8% This Facility 84.6% State average 82.8% National average	4 out of 5 stars
Were given, appropriately, the pneumococcal vaccine Reporting period: April 2014 to March 2015 92.7% This Facility 83.3% State average 81.9% National average	4 out of 5 stars
<ul> <li>Newly received an antipsychotic medication</li> <li>Reporting period: April 2014 to March 2015</li> <li>1.0% This Facility</li> <li>2.3% State average</li> <li>2.4% National average</li> </ul>	4 out of 5 stars
<ul> <li><b>Weeded increased help with daily activities (long stay)</b></li> <li>Reporting period: July 2014 to March 2015</li> <li><b>10.1% This Facility</b></li> <li>14.4% State average</li> <li>15.6% National average</li> </ul>	4 out of 5 stars
<ul> <li>Self-report moderate to severe pain (long stay)</li> <li>Reporting period: July 2014 to March 2015</li> <li>2.1% This Facility</li> <li>4.9% State average</li> <li>7.4% National average</li> </ul>	4 out of 5 stars
<ul> <li>Whave pressure sores (long stay)</li> <li>Reporting period: July 2014 to March 2015</li> <li>8.9% This Facility</li> <li>7.5% State average</li> <li>5.9% National average</li> </ul>	2 out of 5 stars

<ul> <li>Cose too much weight (long stay)</li> <li>Reporting period: July 2014 to March 2015</li> <li>5.0% This Facility</li> <li>6.1% State average</li> <li>7.0% National average</li> </ul>	4 out of 5 stars
<ul> <li>Cose control of their bowels or bladder (long stay, low risk)</li> <li>Reporting period: July 2014 to March 2015</li> <li>48.2% This Facility</li> <li>45.7% State average</li> <li>45.0% National average</li> </ul>	3 out of 5 stars
<ul> <li>Had a catheter inserted and left in their bladder (long stay)</li> <li>Reporting period: July 2014 to March 2015</li> <li>0.2% This Facility</li> <li>2.6% State average</li> <li>3.1% National average</li> </ul>	5 out of 5 stars
<ul> <li>Had a urinary tract infection (long stay)</li> <li>Reporting period: July 2014 to March 2015</li> <li>4.7% This Facility</li> <li>5.6% State average</li> <li>5.7% National average</li> </ul>	3 out of 5 stars
<ul> <li>Have depressive symptoms (long stay)</li> <li>Reporting period: July 2014 to March 2015</li> <li>30.0% This Facility</li> <li>11.4% State average</li> <li>6.0% National average</li> </ul>	1 out of 5 stars
Were physically restrained (long stay) Reporting period: July 2014 to March 2015 0.0% This Facility 1.5% State average 1.1% National average	5 out of 5 stars
<ul> <li>Experienced one or more falls with major injury (long stay)</li> <li>Reporting period: July 2014 to March 2015</li> <li>2.6% This Facility</li> <li>2.7% State average</li> <li>3.2% National average</li> </ul>	3 out of 5 stars
Were given, appropriately, the seasonal influenza vaccine (long stay) Reporting period: July 2014 to March 2015 97.4% This Facility 94.8% State average 92.6% National average	3 out of 5 stars
Were given, appropriately, the pneumococcal vaccine (long stay) Reporting period: July 2014 to March 2015 99.8% This Facility 96.7% State average 93.8% National average	4 out of 5 stars
<ul> <li>Received an antipsychotic medication (long stay)</li> <li>Reporting period: July 2014 to March 2015</li> <li>12.6% This Facility</li> <li>17.6% State average</li> <li>19.2% National average</li> </ul>	4 out of 5 stars

# **Bellhaven Center for Rehabilitation and Nursing Care**

### **Inspection Report Report Period: September 2011 to August 2015**

PFI: 3423 Regional Office: MARO--Long Island sub-office

This report displays citations for Certification Surveys and Complaint Surveys during the reporting period.

### **Summary**

Measure	This Facility	Statewide Average
Standard Health Deficiencies	14	23
Life Safety Code Deficiencies	1	12
Total Deficiencies	15	35
Deficiencies Related to Actual Harm or Immediate Jeopardy	0	1
% of Deficiencies Related to Actual Harm or Immediate Jeopardy	0%	3%

## **St. James Rehabilitation & Healthcare Center**

Percentage of residents who	Performance Ranking
<ul> <li>Self-report moderate to severe pain (short stay)</li> <li>Reporting period: April 2014 to March 2015</li> <li>10.6% This Facility</li> <li>13.7% State average</li> <li>18.3% National average</li> </ul>	3 out of 5 stars
<ul> <li>Have pressure sores that are new or worsened</li> <li>Reporting period: April 2014 to March 2015</li> <li>0.5% This Facility</li> <li>1.0% State average</li> <li>0.9% National average</li> </ul>	4 out of 5 stars
Were given, appropriately, the seasonal influenza vaccine (short stay) Reporting period: April 2014 to March 2015 <b>96.8% This Facility</b> 84.6% State average 82.8% National average	5 out of 5 stars
Were given, appropriately, the pneumococcal vaccine Reporting period: April 2014 to March 2015 94.1% This Facility 83.3% State average 81.9% National average	4 out of 5 stars
<ul> <li>Newly received an antipsychotic medication</li> <li>Reporting period: April 2014 to March 2015</li> <li>2.7% This Facility</li> <li>2.3% State average</li> <li>2.4% National average</li> </ul>	2 out of 5 stars
<ul> <li>Needed increased help with daily activities (long stay)</li> <li>Reporting period: July 2014 to March 2015</li> <li>9.5% This Facility</li> <li>14.4% State average</li> <li>15.6% National average</li> </ul>	4 out of 5 stars
<ul> <li>Self-report moderate to severe pain (long stay)</li> <li>Reporting period: July 2014 to March 2015</li> <li>3.5% This Facility</li> <li>4.9% State average</li> <li>7.4% National average</li> </ul>	3 out of 5 stars
<ul> <li>Whave pressure sores (long stay)</li> <li>Reporting period: July 2014 to March 2015</li> <li>6.2% This Facility</li> <li>7.5% State average</li> <li>5.9% National average</li> </ul>	3 out of 5 stars

	11-
<ul> <li>Cose too much weight (long stay)</li> <li>Reporting period: July 2014 to March 2015</li> <li>13.4% This Facility</li> <li>6.1% State average</li> <li>7.0% National average</li> </ul>	1 out of 5 stars
<ul> <li>Cose control of their bowels or bladder (long stay, low risk)</li> <li>Reporting period: July 2014 to March 2015</li> <li>41.1% This Facility</li> <li>45.7% State average</li> <li>45.0% National average</li> </ul>	3 out of 5 stars
<ul> <li>Had a catheter inserted and left in their bladder (long stay)</li> <li>Reporting period: July 2014 to March 2015</li> <li>4.8% This Facility</li> <li>2.6% State average</li> <li>3.1% National average</li> </ul>	1 out of 5 stars
<ul> <li>Had a urinary tract infection (long stay)</li> <li>Reporting period: July 2014 to March 2015</li> <li>6.2% This Facility</li> <li>5.6% State average</li> <li>5.7% National average</li> </ul>	2 out of 5 stars
<ul> <li>Have depressive symptoms (long stay)</li> <li>Reporting period: July 2014 to March 2015</li> <li>0.2% This Facility</li> <li>11.4% State average</li> <li>6.0% National average</li> </ul>	5 out of 5 stars
Were physically restrained (long stay) Reporting period: July 2014 to March 2015 4.9% This Facility 1.5% State average 1.1% National average	1 out of 5 stars
<ul> <li>Experienced one or more falls with major injury (long stay)</li> <li>Reporting period: July 2014 to March 2015</li> <li>1.8% This Facility</li> <li>2.7% State average</li> <li>3.2% National average</li> </ul>	4 out of 5 stars
Were given, appropriately, the seasonal influenza vaccine (long stay) Reporting period: July 2014 to March 2015 99.8% This Facility 94.8% State average 92.6% National average	5 out of 5 stars
Were given, appropriately, the pneumococcal vaccine (long stay) Reporting period: July 2014 to March 2015 <b>100.0% This Facility</b> 96.7% State average 93.8% National average	5 out of 5 stars
<ul> <li>Received an antipsychotic medication (long stay)</li> <li>Reporting period: July 2014 to March 2015</li> <li>10.6% This Facility</li> <li>17.6% State average</li> <li>19.2% National average</li> </ul>	5 out of 5 stars

## **St. James Rehabilitation & Healthcare Center**

### **Inspection Report Report Period: September 2011 to August 2015**

PFI: 0950 Regional Office: MARO--Long Island sub-office

This report displays citations for Certification Surveys and Complaint Surveys during the reporting period.

### Summary

Measure	This Facility	Statewide Average
Standard Health Deficiencies	19	23
Life Safety Code Deficiencies	13	12
Total Deficiencies	32	35
Deficiencies Related to Actual Harm or Immediate Jeopardy	0	1
% of Deficiencies Related to Actual Harm or Immediate Jeopardy	0%	3%

## The Grand Pavilion for Rehab & Nursing at Rockville Centre

Percentage of residents who	Performance Ranking
<ul> <li>Self-report moderate to severe pain (short stay)</li> <li>Reporting period: April 2014 to March 2015</li> <li>15.4% This Facility</li> <li>13.7% State average</li> <li>18.3% National average</li> </ul>	2 out of 5 stars
<ul> <li>Have pressure sores that are new or worsened</li> <li>Reporting period: April 2014 to March 2015</li> <li>2.8% This Facility</li> <li>1.0% State average</li> <li>0.9% National average</li> </ul>	1 out of 5 stars
Were given, appropriately, the seasonal influenza vaccine (short stay) Reporting period: April 2014 to March 2015 <b>60.4% This Facility</b> 84.6% State average 82.8% National average	1 out of 5 stars
Were given, appropriately, the pneumococcal vaccine Reporting period: April 2014 to March 2015 <b>37.2% This Facility</b> 83.3% State average 81.9% National average	1 out of 5 stars
<ul> <li>Newly received an antipsychotic medication</li> <li>Reporting period: April 2014 to March 2015</li> <li>3.2% This Facility</li> <li>2.3% State average</li> <li>2.4% National average</li> </ul>	2 out of 5 stars
<ul> <li>Needed increased help with daily activities (long stay)</li> <li>Reporting period: July 2014 to March 2015</li> <li>10.0% This Facility</li> <li>14.4% State average</li> <li>15.6% National average</li> </ul>	4 out of 5 stars
<ul> <li>Self-report moderate to severe pain (long stay)</li> <li>Reporting period: July 2014 to March 2015</li> <li>4.8% This Facility</li> <li>4.9% State average</li> <li>7.4% National average</li> </ul>	2 out of 5 stars
<ul> <li>Whave pressure sores (long stay)</li> <li>Reporting period: July 2014 to March 2015</li> <li>6.6% This Facility</li> <li>7.5% State average</li> <li>5.9% National average</li> </ul>	3 out of 5 stars

[	
<ul> <li>Cose too much weight (long stay)</li> <li>Reporting period: July 2014 to March 2015</li> <li>10.0% This Facility</li> <li>6.1% State average</li> <li>7.0% National average</li> </ul>	1 out of 5 stars
<ul> <li>Cose control of their bowels or bladder (long stay, low risk)</li> <li>Reporting period: July 2014 to March 2015</li> <li>50.0% This Facility</li> <li>45.7% State average</li> <li>45.0% National average</li> </ul>	3 out of 5 stars
<ul> <li>Had a catheter inserted and left in their bladder (long stay)</li> <li>Reporting period: July 2014 to March 2015</li> <li>2.9% This Facility</li> <li>2.6% State average</li> <li>3.1% National average</li> </ul>	2 out of 5 stars
<ul> <li>Had a urinary tract infection (long stay)</li> <li>Reporting period: July 2014 to March 2015</li> <li>6.8% This Facility</li> <li>5.6% State average</li> <li>5.7% National average</li> </ul>	2 out of 5 stars
<ul> <li>Have depressive symptoms (long stay)</li> <li>Reporting period: July 2014 to March 2015</li> <li>20.1% This Facility</li> <li>11.4% State average</li> <li>6.0% National average</li> </ul>	2 out of 5 stars
Were physically restrained (long stay) Reporting period: July 2014 to March 2015 0.0% This Facility 1.5% State average 1.1% National average	5 out of 5 stars
<ul> <li>Experienced one or more falls with major injury (long stay)</li> <li>Reporting period: July 2014 to March 2015</li> <li>3.5% This Facility</li> <li>2.7% State average</li> <li>3.2% National average</li> </ul>	2 out of 5 stars
Were given, appropriately, the seasonal influenza vaccine (long stay) Reporting period: July 2014 to March 2015 94.0% This Facility 94.8% State average 92.6% National average	2 out of 5 stars
Were given, appropriately, the pneumococcal vaccine (long stay) Reporting period: July 2014 to March 2015 94.7% This Facility 96.7% State average 93.8% National average	1 out of 5 stars
<ul> <li>Received an antipsychotic medication (long stay)</li> <li>Reporting period: July 2014 to March 2015</li> <li>17.3% This Facility</li> <li>17.6% State average</li> <li>19.2% National average</li> </ul>	3 out of 5 stars

# The Grand Pavilion for Rehab & Nursing at Rockville Centre

### **Inspection Report Report Period: September 2011 to August 2015**

PFI: 0516 Regional Office: MARO--Long Island sub-office

This report displays citations for Certification Surveys and Complaint Surveys during the reporting period.

### Summary

Measure	This Facility	Statewide Average
Standard Health Deficiencies	18	23
Life Safety Code Deficiencies	17	12
Total Deficiencies	35	35
Deficiencies Related to Actual Harm or Immediate Jeopardy	0	1
% of Deficiencies Related to Actual Harm or Immediate Jeopardy	0%	3%

# **Cortlandt Healthcare**

Percentage of residents who	Performance Ranking
<ul> <li>Self-report moderate to severe pain (short stay)</li> <li>Reporting period: April 2014 to March 2015</li> <li>23.1% This Facility</li> <li>13.7% State average</li> <li>18.3% National average</li> </ul>	1 out of 5 stars
<ul> <li>Have pressure sores that are new or worsened</li> <li>Reporting period: April 2014 to March 2015</li> <li>2.2% This Facility</li> <li>1.0% State average</li> <li>0.9% National average</li> </ul>	1 out of 5 stars
Were given, appropriately, the seasonal influenza vaccine (short stay) Reporting period: April 2014 to March 2015 <b>95.3% This Facility</b> 84.6% State average 82.8% National average	4 out of 5 stars
Were given, appropriately, the pneumococcal vaccine Reporting period: April 2014 to March 2015 82.4% This Facility 83.3% State average 81.9% National average	2 out of 5 stars
<ul> <li>Newly received an antipsychotic medication</li> <li>Reporting period: April 2014 to March 2015</li> <li>1.7% This Facility</li> <li>2.3% State average</li> <li>2.4% National average</li> </ul>	3 out of 5 stars
<ul> <li>Needed increased help with daily activities (long stay)</li> <li>Reporting period: July 2014 to March 2015</li> <li>20.0% This Facility</li> <li>14.4% State average</li> <li>15.6% National average</li> </ul>	1 out of 5 stars
<ul> <li>Self-report moderate to severe pain (long stay)</li> <li>Reporting period: July 2014 to March 2015</li> <li>4.4% This Facility</li> <li>4.9% State average</li> <li>7.4% National average</li> </ul>	3 out of 5 stars
<ul> <li>Whave pressure sores (long stay)</li> <li>Reporting period: July 2014 to March 2015</li> <li>10.7% This Facility</li> <li>7.5% State average</li> <li>5.9% National average</li> </ul>	1 out of 5 stars

<ul> <li>Cose too much weight (long stay)</li> <li>Reporting period: July 2014 to March 2015</li> <li>7.9% This Facility</li> <li>6.1% State average</li> <li>7.0% National average</li> </ul>	2 out of 5 stars
<ul> <li>Cose control of their bowels or bladder (long stay, low risk)</li> <li>Reporting period: July 2014 to March 2015</li> <li>41.8% This Facility</li> <li>45.7% State average</li> <li>45.0% National average</li> </ul>	3 out of 5 stars
<ul> <li>Had a catheter inserted and left in their bladder (long stay)</li> <li>Reporting period: July 2014 to March 2015</li> <li>3.6% This Facility</li> <li>2.6% State average</li> <li>3.1% National average</li> </ul>	2 out of 5 stars
<ul> <li>Had a urinary tract infection (long stay)</li> <li>Reporting period: July 2014 to March 2015</li> <li><b>5.1% This Facility</b></li> <li>5.6% State average</li> <li>7% National average</li> </ul>	3 out of 5 stars
<ul> <li>Have depressive symptoms (long stay)</li> <li>Reporting period: July 2014 to March 2015</li> <li>37.7% This Facility</li> <li>11.4% State average</li> <li>6.0% National average</li> </ul>	1 out of 5 stars
Were physically restrained (long stay) Reporting period: July 2014 to March 2015 0.4% This Facility 1.5% State average 1.1% National average	3 out of 5 stars
<ul> <li>Experienced one or more falls with major injury (long stay)</li> <li>Reporting period: July 2014 to March 2015</li> <li>0.0% This Facility</li> <li>2.7% State average</li> <li>3.2% National average</li> </ul>	5 out of 5 stars
Were given, appropriately, the seasonal influenza vaccine (long stay) Reporting period: July 2014 to March 2015 98.4% This Facility 94.8% State average 92.6% National average	4 out of 5 stars
Were given, appropriately, the pneumococcal vaccine (long stay) Reporting period: July 2014 to March 2015 95.7% This Facility 96.7% State average 93.8% National average	2 out of 5 stars
<ul> <li>Received an antipsychotic medication (long stay)</li> <li>Reporting period: July 2014 to March 2015</li> <li>13.4% This Facility</li> <li>17.6% State average</li> <li>19.2% National average</li> </ul>	4 out of 5 stars

## **Cortlandt Healthcare**

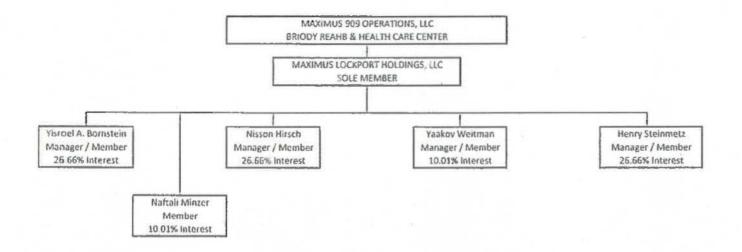
### **Inspection Report Report Period: September 2011 to August 2015**

PFI: 1041 Regional Office: MARO--New Rochelle Area Office

This report displays citations for Certification Surveys and Complaint Surveys during the reporting period.

### **Summary**

Measure	This Facility	Statewide Average
Standard Health Deficiencies	23	23
Life Safety Code Deficiencies	17	12
Total Deficiencies	40	35
Deficiencies Related to Actual Harm or Immediate Jeopardy	0	1
% of Deficiencies Related to Actual Harm or Immediate Jeopardy	0%	3%



#### Project #152011 BFA Attachment C

#### MAXIMUS 909 OPERATIONS, LLC

## PROFORMA BALANCE SHEET

#### January 1, 2016

#### ASSETS

·		ximum 909 rations, LLC		ximum 909 ncoln, LLC	E	imination		Total
Current Assets								
Cash & Cash Equivalents	\$	2,054,400	\$	1,000	\$		S	2,055,400
Inventory		37,300		-				37,300
Prepaid expenses and other assets		5,000	-	-				5,000
Total Current Assets		2,096,700		1,000		•		2,097,700
Non Current Assets								
Due from Tenant		-		5,480,000		(5,480,000)		
Resident Funds		2,000				3 <b>4</b> 73		2,000
Goodwill		5,893,700		-				5,893,700
Fixed Assets - Net		26,700		1,586,700	-			1,613,400
Total Non Current Assets		5,922,400		7,066,700	-	(5,480,000)		7,509,100
Total Assets	S	8,019,100	\$	7,067,700	\$	(5,480,000)	\$	9,606,800

Liabilities								
Accounts payable	\$	5,000	\$		\$	* 🕳	\$	5,000
Current Portion-Loan Payable		117,361	125	1				117,361
Current Portion-Mortgage Payable		-		89,041		•		89,041
Total current liabilities	-	122,361		89,041		-	-	211,402
Long term Liabilities			1.88					
Resident Funds		2,000				2 <del></del> )		2,000
Due to Landlord		5,480,000			(5	5,480,000)		. •
Loan payable - Long term Portion		532,639		-	5.6	-		532,639
Mortgage payable - Long term Portion		<u> </u>	Constanting of the	5,946,159	-	-	-	5,946,159
Total Long-term Llabilities		6,014,639		5,946,159	(5	5,480,000)		6,480,798
Total Liabilities		6,137,000		6,035,200		1.		6,692,200
Members' Equity		1,882,100		1,032,500		-		2,914,600
Total Liabilities and Members' Equity	\$	8,019,100	\$	7,067,700	\$ (5	5,480,000)	\$	9,606,800
		a sum a construction of the second se	ACTIVAL STRUCTURE OF	and the second	A STATE AND A STAT	and the second s		

#### Briody Health Care Facility, LLC

	Internal 4-Months Ended	Audited	Audited	Audited
	04/30/2015	2014	2013	2012
Current Assets	\$1,743,040	\$1,288,265	\$1,435,958	\$1,500,392
Non-Current Assets	588,039	4,039,594	4,213,076	4,320,315
Total Assets	\$2,331,079	\$5,327,859	\$5,649,034	\$5,820,707
Current Liabilities	454,244	514,084	761,039	837,948
Long Term Liabilities	266,595	2,177,520	2,395,993	2,424,314
Total Liabilities	720,839	2,691,604	3,157,032	3,262,262
Working Capital Position	\$1,288,796	\$774,181	\$674,919	\$662,444
Net Assets	\$1,610,240	\$2,636,255	\$2,492,002	\$2,558,445
Operating Revenues	\$2,464,623	\$7,521,510	\$7,489,146	\$7,197,527
Operating Expenses	2,358,712	6,881,200	6,840,430	6,591,942
Operating Net Income	\$105,911	\$640,310	\$648,716	\$605,585
Number of Beds	82	82	82	82
Percent Occupancy	94.2%	94.9%	95.6%	95.1% *
Medicaid	54.9%	56.2%	55.0%	54,4% *
Medicare	6.9%	12.9%	10.0%	8.6% *
Private Pay and other	38.2%	30.9%	35.0%	37.0% .

States.

\*From cost reports

.

Westchester Park, LLC d/b/a San Souci Rehabilitation and Nursing Center<sup>1</sup> Internal Audited Audited A 120-bed RHCF, located in Yonkers, NY 7-Months Ended 2013 07/31/2015 2014 **Current Assets** \$3,847,892 \$3,373,459 \$2,739,194 Non-Current Assets 2.989,487 3,158,694 3,280,813 **Total Assets** \$6,837,379 \$6,532,153 \$6,020,007 **Current Liabilities** 1,839,579 2,515,477 3,399,919 Long Term Liabilities 434,191 91.317 613,836 **Total Liabilities** \$1,930,896 \$2,949,668 \$4,013,755 Net Assets \$4,906,483 \$3,582,485 \$2,006,252 Working Capital Position \$2,008,313 \$857,982 (\$660,725) **Operating Revenues** \$9,872,733 \$15,711,253 \$14,182,239 **Operating Expenses** 8.095,710 13,350,853 13,195,121 **Operating Net Income** \$1,777,023 \$2,360,400 \$987,118

<sup>1</sup>Member Naftali Minzer has 5% membership in this facility, effective 09/29/2009 to current.

St. James Operating LLC d/b/a	5		
St. James Rehabilitation and Healthcare Center <sup>2</sup>	Internal	Audited	Audited
A 230-bed RHCF, located in St. James, NY	7-Months Ended	25	
	07/31/2015	2014	2013
Current Assets	\$6,372,902	\$5,767,044	\$5,328,246
Non-Current Assets	3,848,562	26,063,938	24,319,721
Total Assets	\$10,221,464	\$31,830,982	\$29,647,967
Current Liabilities	4,096,976	3,988,529	9,484,438
Long Term Liabilities	274,424	23,787,213	16,636,326
Total Liabilities	\$4,371,400	\$27,775,742	\$26,120,764
Net Assets	\$5,850,064	\$4,055,240	\$3,527,203
Working Capital Position	\$2,275,926	\$1,778,515	(\$4,156,192)
Operating Revenues	\$18,236,811	\$30,114,485	\$29,201,589
Operating Expenses	17.070,802	25,064,056	23,413,813
Operating Net Income	\$1,166,009	\$5,050,429	\$5,787,776

<sup>2</sup>Member Naftali Minzer has 1% membership in this facility, effective 08/01/2012 to current.

Rockville Operating, LLC d/b/a			
The Grand Pavilion at Rockville Centre			
and Rockville Property, LLC - Combining Financials <sup>3</sup>	Internal	Audited	Audited
A 158-bed RHCF, located in Rockville Centre, NY	7-Months Ended		
	07/31/2015	2014	2013
Current Assets	\$3,565,419	\$3,107,629	\$2,999,276
Non-Current Assets	10,577,287	17,751,461	18,205,862
Total Assets	\$14,142,706	\$20,859,090	\$21,205,138
Current Liabilities	3,879,620	7,551,454	4,754,507
Long Term Liabilities	226,936	12.150.589	15,401,890
Total Liabilities	\$4,106,556	\$19,702,043	\$20,156,397
Net Assets	\$10,036,150	\$1,157,047	\$1,048,741
Working Capital Position	(\$314,201)	(\$4,443,825)	(\$1,755,231)
Operating Revenues	\$11,975,633	\$17,967,260	\$18,433,487
Operating Expenses	11.635,118	18.507,527	16,628,583
Operating Net Income	\$340,515	(\$540,267)	\$1,804,904

<sup>3</sup>Member Naftali Minzer has 1% membership in this facility, effective08/06/2012 to current.

Audited

Audited

Dumont Operating, LLC d/b/a Dumont Center for Rehabilitation and Nursing Care<sup>4</sup> A 196-bed RHCF located in New Rochelle, NY

A 196-bed RHCF located in New Rochelle, NY	6-Months Ended		
	06/30/2015	2014	2013
Current Assets	\$4,768,775	\$4,374,303	\$4,983,513
Non-Current Assets	3.597,756	3.622.365	3,659,194
Total Assets	\$8,366,531	\$7,996,668	\$8,642,707
Current Liabilities	5,489,484	5,310,330	8,016,764
Long Term Liabilities	0	505,514	496,539
Total Liabilities	5,489,484	5,815,844	8,513,303
Net Assets	\$2,877,047	\$2,180,824	\$129,404
Working Capital Position	(\$720,709)	(\$936,027)	(\$3,033,251)
Operating Revenues	\$12,198,894	\$23,914,495	\$23,539,636
Operating Expenses	10,802,672	21,868,761	21,576,180
Operating Net Income	\$1,396,222	\$2,045,734	\$1,963,456

Internal

<sup>4</sup>Member Naftali Minzer has 3% membership in this facility, effective 07/29/2010 to current.

Cortlandt Operations, LLC d/b/a Cortlandt Healthcare <sup>5</sup> A 120-bed RHCF located in Peekskill, NY	Internal <u>7-Months Ended</u> 07/31/2015	Audited 10-Months Ended 12/31/2014
Current Assets	\$3,582,230	\$2,631,131
Non-Current Assets	4,999,762	4,460,214
Total Assets	\$8,581,992	\$7,091,345
Current Liabilities	3,179,715	2,117,657
Long Term Liabilities	4.116.882	4,377,323
Total Liabilities	7,296,597	6,494,980
Net Assets	\$1,285,395	\$596,365
Working Capital Position	\$402,515	\$513,474
Operating Revenues	\$9,379,352	\$12,607,887
Operating Expenses	8,440,296	12,676,837
Operating Net Income	\$939,056	(\$68,950)

<sup>5</sup>Member Naftali Minzer has 2% membership in this facility, effective 03/01/2014 to current.

Bellhaven Management, LLC d/b/a			
Bellhaven Center for Rehabilitation & Nursing Care <sup>6</sup>	Internal	Audited	Audited
A 240-bed RHCF located in Brookhaven, NY	7-Months Ended		8
	07/31/2015	2014	2013
Current Assets	\$3,783,445	\$3,522,425	\$3,358,532
Non-Current Assets	4.847.328	4,735,085	4,321,921
Total Assets	\$8,630,773	\$8,257,510	\$7,680,453
Current Liabilities	5,470,276	3,075,974	5,261,930
Long Term Liabilities	<u>0</u>	2,716,001	1,634,268
Total Liabilities	5,470,276	5,791,975	6,896,198
Net Assets	\$3,160,497	\$2,465,535	\$784,255
Working Capital Position	(\$1,686,831)	\$446,451	(\$1,903,398)
Operating Revenues	\$14,699,863	\$25,417,453	\$26,247,273
Operating Expenses	13,116,146	23,436,173	23,343,165
Operating Net Income	\$1,583,717	\$1,981,280	\$2,904,108

<sup>6</sup>Member Naftali Minzer has 1% membership in this facility, effective 03/01/2010 to current.

			Maximus 909 Op	perations, LLC
		Mortgage Table		BFA Attachment F
Prir	rcipal	\$6,035,200		Project # 152011
Rat		5.00%		
Yea	ars	30		
Pay	ment	\$32,398		
	nual Pmt.	\$388,779		
			Ending	
lears	Interest	Amortization	provide and the second second	Total Payment
		******	\$6,035,200	
1	\$299,738	\$89,041	\$5,946,159	\$388,779
2	295,182	93,597	5,852,562	388,779
3	290,394	98,385	5,754,177	388,779
4	285,360	103,419	5,650,758	388,779
5	280,069	108,710	5,542,048	388,779
6	274,507	114,272	5,427,776	388,779
7 -	268,661	120,118	5,307,658	388,779
8	262,515	126,264	5,181,394	388,779
9	256,056	132,724	5,048,670	388,779
10	249,265	139,514	4,909,156	388,779
11	242,127	146,652	4,762,504	388,779
12	234,624	154,155	4,608,350	388,779
13	226,737	162,042	4,446,308	388,779
14	218,447	170,332	4,275,976	388,779
15	209,733	179,046	4,096,930	388,779
16	200,572	188,207	3,908,723	388,779
17	190,943	197,836	3,710,887	388,779
18	180,822	207,958	3,502,929	388,779
19	170,182	218,597	3,284,332	
20	158,998	229,781	3,054,552	
21	147,242	241,537	2,813,015	
22	134,885	253,894	2,559,120	
23	121,895	266,884	2,292,236	
24	108,241	280,538	2,011,698	
25	93,888	294,891	1,716,807	a construction of the second second
26	78,801	309,978	1,406,828	
27	62,942	325,838	1,080,991	
28	46,271	342,508	738,483	
29	28,748	360,031	378,451	and a second
30	10,328	378,451	C	
0.000				

#### BFA Attachment-G CON#152011

#### Briody Health Care Center

#### Budget Sensitivity

		Revised		Revised_
Payor	Utilization as of 4/30/15	<b>Budgeted Days</b>	Per Diem	<b>Revenues</b>
Medicaid	0.54910	15,942	\$171.55	\$2,734,854
Medicare	0.06850	1,989	\$551.60	1,097,000
Commercial	0.09420	2,735	\$325.00	888,845
Private Pay	0.28820	8,367	\$400.00	3,346,924
	1.00000	29,033		
Total Revenues based on current utilization				\$8,067,623
Total Inpatient Revenues as budgeted for first year				8,205,000
Decrease in Budgeted Revenues				(\$137,377)
Note: Medicaid	d rate is based on 2015 initial rat	e plus assesment.		

Note: Medicaid rate is based on 2015 initial rate plus assesment.